## Mendocino Unified School District



## Agenda

**Regular Board Meeting** 

### JANUARY 19, 2023

MENDOCINO K-8 SCHOOL 44261 LITTLE LAKE ROAD MENDOCINO, CA 95460

#### CLOSED SESSION (at the conclusion of Open Session) - IN PERSON at K8

**&VIA TELECONFERENCE** 

(Closed Session Public Hearing - link on page 2)

#### 5:00 P.M. OPEN SESSION – IN PERSON at K8 & VIA TELECONFERENCE

Please click the link below to join the webinar:

https://us02web.zoom.us/j/87212559542?pwd=azNOVEhoZFZBN1JEbFR4b0J5Yjhjdz09 Passcode: 635180

> Dial by your location +1 669 900 9128 US (San Jose) Webinar ID: 872 1255 9542 Passcode: 635180

Please "mute" your device during the meeting. MUSD is not available for technical support for remote meetings.

#### **Board Priorities**

- > Develop and expand community partnerships and communication
- > Increase learning and achievement for all students, families, and staff
- > Plan wisely for the future while maintaining fiscal integrity
- > Maintain and improve the physical plant

Any writings distributed either as part of the Board packet, or within 72 hours of a meeting, can be viewed at the District Office: 44141 Little Lake Road, Mendocino, CA 95460. Board backup materials are also located on the MUSD website at <a href="http://www.mendocinousd.org/District/2285-Untitled.html">http://www.mendocinousd.org/District/2285-Untitled.html</a>

In compliance with Government Code section 54954.2(a) Mendocino Unified School District will, on request, make agendas available in appropriate alternative formats to persons with a disability, as required by Section 202 of the Americans with Disabilities Act of 1990 (42 U.S.C. Sec. 12132), and the federal rules and regulations adopted in implementation thereof. Individuals who need this agenda in an alternative format or who need a disability related modification or accommodation in order to participate in the meeting should contact, Erin Placido Exec. Assistant to the Superintendent, in writing at P.O. Box 1154, Mendocino, CA 95460 or via email at doerin@mcn.org.

MENDOCINO UNIFIED SCHOOL DISTRICT IS PROUD TO BE AN EQUAL OPPORTUNITY EMPLOYER

#### 1. 5:00 P.M. OPEN SESSION

- 1.1. Call to order and roll call
- 1.2. Approval of agenda Items to be removed from the agenda or changes to the agenda should be done at this time.

#### 2. 5:05 P.M. ALBION TRUSTEE AREA 2

- 2.1. Albion Trustee Interview and Appointment
- 2.2. Swearing in Board Trustee

#### 3. CONSENT AGENDA

Items on the consent agenda are passed in one motion without discussion. Any item may be pulled from the consent agenda by any member of the Board and moved to action when approving the agenda. (action)

- 3.1. Approval of Warrants 3.1.1. 12/8/22, 12/15/22, 12/22/22, 1/5/23
- 3.2. Approval of Minutes3.2.1. Board Meeting Minutes: 12/15/22, 1/4/23
- 3.3. Approval of Employment/Personnel Changes
  3.3.1. Hire, Classified Employee, 6.5 hrs/day, effective 1/3/23
  3.3.2. Accept resignation of .20 FTE, Certificated Employee from 1.0 FTE to .80 FTE, effective 1/17/23
- 3.4. Approval of the Current Budget Change Report
- 3.5. Approval of Enrollment and Attendance Report Month 4
- 3.6. Approval of Student Body Reports December 2022
- 3.7. Approval of MOU between Mendocino Unified School District and California State University East Bay for Student Teacher Placements to University Students
- 3.8. Approval of MCN 1<sup>st</sup> Quarter Report
- 3.9. Approval of MUSD Final Audit Report Fiscal Year 2021-22
- 3.10. Acknowledgment of donation from the Tarbell Family Foundation, per the request of Lucille Lawrence, in the amount of \$500 to the K-8 School for unrestricted and general use
- 3.11. Approval of Cafeteria Financial Report through December 2022
- 3.12. Approval of Quarter 3 Investment Reports
- 3.13. Approval of Williams Settlement Quarterly Uniform Complaint Report for Quarter 2 of the 2022-23 school year.
- 3.14. Final Approval of Board Policies and Administrative Regulations 3.14.1. BP/AR 6158: Independent Study (instruction)

#### 4. **REPORTS**

- 4.1. Student Trustee Bohdi Briggs
- 4.2. Administrative
  - 4.2.1. Principal Kim Humrichouse
  - 4.2.2. Superintendent Jason Morse
- 4.3. Bargaining Units
  - 4.3.1. Mendocino Teachers Association (MTA)
  - 4.3.2. Classified Employees of Mendocino Unified Schools (CEMUS)
- 4.4. Board Trustee Reports

#### 5. TIMED ITEM 6:00 P.M. - PARENT/COMMUNITY COMMENT

Items not on the agenda, but within the jurisdiction of this body, may be addressed at this time or be submitted to the Superintendent in writing for Board consideration as an agenda item. A three-minute limit is set for each speaker on all items. The total time for public input on each item is limited to 20 minutes (Government Code 54952). The Brown Act does not permit the Board to take action on any item that is not on the agenda. In addition, in order to protect the rights of all involved, complaints about employees should be addressed through the District complaint process. Speaking about a personnel issue at a Board meeting may prevent the Board from being able to act on it. Please see an administrator to initiate the complaint process.

The Board may briefly respond to public comments by asking questions to clarify the speaker's comments and refer the speaker to the Superintendent for further clarification. We thank you for your comments and participation at this meeting.

#### 6. INFORMATION/DISCUSSION/POSSIBLE ACTION ITEMS

6.1. Board Organizational Meeting

The Board is required to hold an annual organizational meeting (BB9100 attached) whereby it appoints Board representatives to various assignments and designated committees. The actions are required by law.

6.1.1.0. Board elections for President, Clerk, and official appointment of the Superintendent as Secretary to the Board (action)

6.1.2.0 Selection of Board Trustee appointments to committees (action) Previous committees which Board members have participated on have been: Board Facilities Committee (two Trustees), Board Finance Committee (two Trustees plus an alternate), Superintendent's MCN Advisory Committee (two Trustees), MECCA (Board President), and Superintendent's Policy Committee (two Trustees) (action)

6.2. Modernization and Construction Management Update Construction Manager, Donald Alameida, will provide an update on the Phase I Modernization of Mendocino High School. (information)

#### 7. FUTURE AGENDA ITEMS

MCN 2<sup>nd</sup> Quarter Report, Site Safety Plans, Superintendent Evaluation, Winter Consolidated Application, Layoffs, SARC's, CAASPP, Cafeteria Report

#### 8. ADJOURNMENT

The next regular Board meeting is scheduled for February 9, 2023 at Comptche School.

#### 9. CLOSED SESSION CALL TO ORDER AND ROLL CALL

- 9.1. Call to order and roll call
- 9.2. The President will verbally identify the agenda items to be discussed during closed session as listed below.

#### **10. PUBLIC HEARING FOR CLOSED SESSION**

Members of the public may take this opportunity to comment on closed session agenda items per Board Policy 9322. Under the requirements of the Brown Act open meeting law, members of the community wishing to address an item on the closed session agenda may do so at this time. Items not on the agenda cannot be addressed at this time. A three-minute limit is set for each speaker on all items. The total time for public input on each item is limited to 20 minutes. (Government Code 54954.3).

Join Zoom Meeting

https://us02web.zoom.us/j/83373730109?pwd=aStwa2tPeDZMdC9NV0JTbnYwV3Iydz09

Meeting ID: 833 7373 0109 Passcode: 842235

Dial by your location

+1 669 900 9128 US (San Jose) Meeting ID: 833 7373 0109 Passcode: 842235

#### **11. CLOSED SESSION**

The Board will adjourn to closed session pursuant to Government Code 54950 - 54962.

- 11.1. Conference with labor negotiators (Govt. Code 54957.6) Agency Representative: Superintendent Jason Morse Employee organizations: CEMUS and MTA bargaining units and unrepresented employees
- 11.2. Public employee discipline/dismissal/release
- 11.3. Employment/Personnel Changes

#### **12. ADJOURNMENT**

ם
4
é
~
64
Ω
σ
0
Ľ.
_

Payment Id		Comment					
Check # 748849	12	Check	Check Amt	321.90 State	Status Cleared	BALLARD, JESSICA C (000273 - Emp)	
EP23-00076		Pediatric First Aid Certification, Jessica and Madison	tion, Jessica and M	adison	12-610	12-6105-0-5200-222-7110-1000-0000	300.00
EP23-00128		Postage for Attendance to MCOE	MCOE		12-610	12-6105-0-5904-222-7110-2700-0000	21.90
Check # 748850	6	Checi	Check Amt	93.13 Status	us Cleared	GOLD, NOAH G (000078 - Emp)	
EP23-00130		Cloverdale Mileage, AD Meeting	seting		01-000	01-0000-0-5200-150-1110-4200-0000	93.13
Check # 748851	63	Checi	Check Amt	30.00 Status	us Cleared	HODDER, JAREN J (001566 - Emp)	
EP23-00129		Fingerprinting			63-000	63-0000-0-5814-001-0000-6000-0000	30.00
Check # 748852	13		Check Amt	213.14 Status	Clear	PRICE, DIANE (000173 - Emp)	
EP23-00127		Cafeteria Food			13-531	13-5310-0-4700-001-0000-3700-0000	213.14
Check # 748853	6	Check	Check Amt	15.00 Status	us Printed	STORNETTA CASEY, CHERI Y (001580 - Emp)	
EP23-00126		TB Test			01-000	01-0000-0-5812-001-0000-7200-0000	15.00
Check # 748854	6	Checi	Check Amt 3	3,843.00 Status	Clea	ADVANCED SECURITY SYSTEMS (ADVSEC/1)	
629089		Security and Monitoring			01-815	01-8150-0-5800-150-0000-8110-2089	442.50
					01-815	01-8150-0-5800-155-0000-8110-2089	84.00
					01-815		
					01-815	01-8150-0-5800-221-0000-8110-2089	
					01-815	01-8150-0-5800-246-0000-8110-2089	1,666.50
					12-610	12-6105-0-5800-222-7110-8200-2089	106.50
629089 MCN		Alarm System			63-000	63- 0000- 0- 5500- 001- 0000- 6000- 0000	190.50
Check# 748855	21	Chec	Check Amt	6,500.00 Status	us Cleared	ALAMEIDA ARCHITECTURE (ALAMEI/1)	
MUSD 04-04		MHS Construction Administration	stration		21-901	21-9012-0-5800-150-0000-8500-9914	6,500.00
Check # 748856	01	Checi	k Amt	535.00 Status	us Cleared	ALPHA ANALYTICAL LABS INC (ALPHAA/1)	
2114648-MENUSD		Open P.O. Water Testing			01-815	01-8150-0-5800-221-0000-8110-2096	60.00
2114684-MENUSD		Open P.O. Water Testing			01-815	01-8150-0-5800-001-0000-8110-2096	200.00
2115526-MENUSD		Open P.O. Water Testing			01-815	01-8150-0-5800-001-0000-8110-2096	275.00
Check # 748857	01	Check	Check Amt	360.00 Status	us Cleared	ASBURY ENVIRONMENTAL SERVICES (ASBURY/2)	
1500-00878716		Hazardous Waste Disposal	-		01-074	01-0740-0-5800-001-0000-3600-0000	85.00
1500-00879393		Hazardous Waste Disposal			01-074	01-0740-0-5800-001-0000-3600-0000	275.00
Check # 748858	01	Check Ami	k Amt	120.00 Status	us Cleared	BARR FAMILY CHIROPRACTIC (BARRFA/1)	
4741		DOT Physical Exam, Ceil McDonnell	McDonnell		01-074	01-0740-0-5813-001-0000-3600-0000	120.00
Check # 748859	01	Checi	Check Amt	105.00 Status	us Cleared	CMC (000CMC/1)	
DP23-00103		Cross Country Championship Fees	hip Fees		01-000	01-0000-0-5800-150-1110-4200-0000	105.00
Check # 748860	01	Check	Check Amt	112.23 Status	us Cleared	CPM EDUCATIONAL PROGRAM (CPMEDU/I)	
2205969-IN		Textbooks			01-630	6300- 0- 4100- 220- 1110- 1000- 0000	112.23
Check # 748861	5	Check	Check Amt	3.500.00 Status	Is Cleared	DFA-ACTUARIES. LLC (DFAACT/I)	

Generated for Tiffany Grant (TGRANT), Jan 9 2023 3:52PM

Page 1 of 6

046 - Mendocino Unified School District

Ending Check Date = 12/8/2022, Summary? = Y, Sort/Group 1 = 1, Sort/Group 2 = )

Phymetric Id         Comment id         Comme	Register 000241 - 12/08/2022	08/2022			Bank Account COUNTY - AP Checks	NTY - AP Checks	
01         ClickAnte         3,900.00         Fameral         Dir Addrukturking         Dir Addrukturking <thdir addrukturking<="" th="">         D</thdir>	Payment Id	Comn	nent				
Annual Fac OPEB         01:0000 - 5:800: 001:0000         220:000         220:000         220:000         20	Check # 748861	01	Check Amt	00.00 Status	DFA-ACTUARIES, LLC (DFAACT/I) - continued		
12         Tendotic regiont         2008         Statiky Impediant Fed Ureta         2000	202211141406	Annua	Il Fee OPEB	01-000	0-0-5800-001-0000-7200-0000	500.00	
Safety Inspection Feb 2022         Total Mathematical States         Total Mathematical Mathematical States         Total Mathmathematical States <thtotal mathematical="" states<="" t<="" td=""><td>202211141400 Chark # 748867</td><td></td><td>nd Neput Fee OFED Chark Amt</td><td>Ctatue Class</td><td>J- 0- 3600- 00 I- 0000- / 200- 0000 EI K.COMMINITY SEPVICES (EI KCOMM)</td><td>20.000</td></thtotal>	202211141400 Chark # 748867		nd Neput Fee OFED Chark Amt	Ctatue Class	J- 0- 3600- 00 I- 0000- / 200- 0000 EI K.COMMINITY SEPVICES (EI KCOMM)	20.000	
01         James Propried         Chick Arriv         912.42.00.00         64.3           1         The propertion Marker Project         01-9019.6-177.001-0000-8600-0000         43.3           1         The project         01-9019.6-177.001-0000-8600-0000         43.3           1         The project         01-9019.6-177.001-0000-8600-0000         33.3           1         The project         01-9019.6-177.001-0000-8600-0000         33.3           1         Dany for Calenera         13-53100.4700-001-0000-3700-0000         34.5           1         Dany for Calenera         13-53100.4700-001-0000-3700-0000         34.5           1         Dany for Calenera         13-53100.4700-001-0000-3700-0000         34.5           1         Dany for Calenera         11-3000000         34.5         34.5           1         Dany for Calenera         11-300.0000         34.5         34.5 </td <td>1038</td> <td></td> <td>Instantion Eco 2022</td> <td></td> <td></td> <td>00.000</td>	1038		Instantion Eco 2022			00.000	
Ultracycled Water Project         J r. K. A. M.				CALANCE CISC	2-0- 2000- 222-1110- 2200- 0000	200.004	
Recycled Water Project         01: 9019 - 6: 170: 001: 0000: 5500: 0000         34           Recycled Water Project         01: 9019 - 0: 6170: 010: 0000: 5500: 0000         31           13         Bary for Cafeteria         11: 5310: -170: 011: 0000: 5500: 0000         31           14         Dany for Cafeteria         11: 5310: -170: 011: 0000: 5700: 0000         31           13         Dany for Cafeteria         13: 5310: -170: 011: 0000: 3700: 0000         31           14         Dany for Cafeteria         13: 5310: -170: 011: 0000: 3700: 0000         31           14         Dany for Cafeteria         13: 5310: -170: 011: 0000: 3700: 0000         31           15         Dany for Cafeteria         13: 5310: -170: 011: 0000: 3700: 0000         31           16         Dany for Cafeteria         13: 5310: -170: 011: 0000: 310: 0000         32           17         High School Bolier         13: 5310: -170: 010: 0000: 310: 0000         32           17         Dang for Cafeteria         13: 5310: -170: 010: 0000: 300: 0000         32           18         Bam Email Strong Lawed         Matki00CiNO CASI Freques         32         33         33         33         33         33         33         33         33         33         33         33         33         33         33 <td< td=""><td>CHECK # 140003</td><td></td><td>CHECK MILL</td><td>Sigins clea</td><td></td><td></td></td<>	CHECK # 140003		CHECK MILL	Sigins clea			
Recycled Water Project         01: 9019 - 6: 17: 001 - 0000: 5600- 0000         13           13         Concord Water Project         01: 9019 - 6: 17: 001 - 0000: 5600- 0000         13           13         Concord Water Project         01: 9019 - 6: 17: 001 - 0000: 5000- 0000         13           13         Dany for Cartelenia         13: 55102: 70: 001 - 0000: 7000: 0000         14           14         Dany for Cartelenia         13: 5510 - 6: 70: 001 - 0000: 7000: 0000         14           14         Dany for Cartelenia         13: 5510 - 6: 70: 001 - 0000: 700: 0000         22           14         Dany for Cartelenia         13: 5510 - 6: 70: 001 - 0000: 700: 0000         22           14         Dany for Cartelenia         13: 5510 - 6: 70: 001 - 0000: 70: 0000         22           15         Dany for Cartelenia         13: 5510 - 6: 70: 001 - 0000: 70: 0000         22           16         Dany for Cartelenia         13: 5510 - 6: 70: 001 - 0000: 70: 0000         22           17         Dany for Cartelenia         13: 5500 - 5500 - 51000         14: 70: 70: 0000         22           17         Dany for Cartelenia         13: 5310 - 6: 47: 000 - 0100         23: 70: 71: 70: 70: 70: 0000         22           18         Ban Emil Biolenic         Dany for Cartelenia         13: 530 - 6: 47: 70: 71: 0000 - 20: 70: 0000	380-0017574	Recycl	led Water Project	01-901	9- 0- 6170- 001- 0000- 8500- 0000	4,302.75	
Image: Control of the contro	380-0019276	Recycl	led Water Project	01-901	9-0-6170-001-0000-8500-0000	3,314.39	
13         Client All Clained         19.5310-0.4700-001         HOPFER DMRY (ROPERCH)           Dairy for Calelenia         13.5310-0.4700-001         13.5310-0.4700-001         13.5310-0.4700-001         13.5310-0.4700-001         13.5310-0.4700-001         13.5310-0.4700-001         13.5310-0.4700-001         13.5310-0.4700-001         13.5310-0.4700-001         13.5310-0.4700-001         13.5310-0.4700-001         13.5310-0.4700-001         13.5310-0.4700-001         13.5310-0.4700-001         13.5310-0.4700-000         13.5310-0.4700-000         13.5310-0.4700-000         13.5310-0.4700-000         14.50000-000         14.5000-000 <t< td=""><td>380-0020599</td><td></td><td>tied Water Project</td><td></td><td>9-0-6170-001-0000-8500-0000</td><td>1,5/4.88</td></t<>	380-0020599		tied Water Project		9-0-6170-001-0000-8500-0000	1,5/4.88	
Dairy for Calelera         13-5310 - 4.700 - 001 - 0000 - 3700 - 0000         1           Dairy for Calelera         13-5310 - 4.700 - 011 - 0000 - 3700 - 0000         1           Dairy for Calelera         13-5310 - 4.700 - 011 - 0000 - 3700 - 0000         1           Dairy for Calelera         13-5310 - 4.700 - 011 - 0000 - 3700 - 0000         1           Dairy for Calelera         13-5310 - 4.700 - 011 - 0000 - 3100 - 0000         1           Dairy for Calelera         13-5310 - 1.700 - 0000 - 3110 - 0000         1           Dairy for Calelera         13-530 - 5800 - 100 - 0000 - 3110 - 0000         1           Diary for Calelera         11.00 Status Caered         McHODORED         1           Diary for Calelera         11.00 Status Caered         1         1         1           Diary for Calelera         11.00 Status Caered         1         1         1         1           Diary for Calelera         13.30 Status Caered         1	Check # 748864	13	Check Amt	Status	HOPPER DAIRY (HOPPER/1)		
Dairy for Caleteria         13-5310 - 0.4700 - 001 - 0000 - 3700 - 0000         14           Dairy for Caleteria         13-5310 - 0.4700 - 001 - 0000 - 3700 - 0000         14           Dairy for Caleteria         13-5310 - 0.4700 - 001 - 0000 - 3700 - 0000         14           Dairy for Caleteria         13-5310 - 0.4700 - 001 - 0000 - 3100 - 0000         14           Dairy for Caleteria         7374.46         Status Cleared         INDOOR EnviroNmentral, SERVICES ATTN STAN BUTTS YP (INDOOR57)           High School Bulis         01         11.00         Status Cleared         MCN (000MCHV)         5500 - 0101 - 0000 - 3100 - 0000         15           Di         Creek Amin         11.00         Status Cleared         MCN (000MCHV)         5500 - 0010 - 0000         5500 - 0010         5500 - 011 - 0000 - 2510 - 0000         5500 - 0010         5500 - 0010         500 - 0010         5500 - 0010 - 0000 - 00	67308541	Dairy f	for Cafeteria	13-531	<u> </u>	284.34	
Darry for Cafeteria         13: 5310 - 0.4700         13: 5310 - 0.4700         0000         3700         0000         3700         0000         3700         0000         3700         0000         3700         0000         3700         0000         3700         0000         3700         0000         3700         0000         370         300         3100	67308573	Dairy f	for Cafeteria	13-531(	<u> </u>	149.86	
Daily for Cafeteria         13-5310-0.4700-0010         3700-0000         3700-	67308687	Dairy f	for Cafeteria	13-531	<u> </u>	270.04	
01         7,374.36         Nalue         Classify Ami         7,374.36         NulDOOR ENVIRONMENTAL SERVICES ATTIN STAN BUTTS VP (NUDOOR23)           High School Boler         01-8150-000-8110-0000         9110-0000         910-1000         95           01         Dir         Check Ami         11.00         Status         01-8150-000-8110-0000         95           01         Dir         Check Ami         11.00         Status         Cleared         MCN (NOUMCNT)         9600-9110-0000         95           13         Dir         Check Ami         233.00         Status         Cleared         MENDOCINO 001-0000-3100-0000         95         96           13         Dir         Oneo Kami         228.43         Status         Cleared         MENDOCINO 001-0000         9000-9100         9000         9000         9000         9000         9000         9000         9000         9000         9000         9000         9000         9000         9000         90000         9000         9000         9000         9000         9000         9000         9000         9000         9000         9000         9000         9000         9000         9000         9000         9000         9000         900000         9000         90000         <	67308721	Dairy f	for Cafeteria	13-531	3- 0- 4700- 001- 0000- 3700- 0000	214.14	
High School Bolier         01-8150-0.000-8110-0000         50           01         Dis Barn Email Storage 228/02-11/29/02         01-0714-0.5800-001000-3600-8110-0000         50           01         Bus Barn Email Storage 228/02-11/29/02         01-0714-0.5800-001000-3600-8110-0000         50           13         Check Ami         233.00         Status Cleared         MENDOCINO COAST PRODUCE (MCOPRO/2)         2           13         Check Ami         233.00         Status Cleared         01-0714-0.5800-00100         3600-0000         300           01         Produce for Cafeteria         233.00         Status Cleared         01-0714-0.4700-001-0000         300         300         300           01         Produce for Cafeteria         233.00         Status Cleared         01-0744-0.4300-220-0000         300         <		01	Check Amt	74.86 Status	INDOOR ENVIRONMENTAL SERVICES ATTN STAN BUTTS VP (INI	DOOR/2)	
01-8150-0000-8110-0000         01-8150-0000-8110-0000         658           Dia         Barn Email Storage 228/22-11/28/22         01-0740-0.5500-001-0000         533.00         Status Claared MCN1         01-0740-0.5500-001-0000         533.00         Status Claared MCN1         253.00         Status Claared MCN1         233.00         Status Claared OFFEDEPOT (OFFED2)         Z           Office Supples         Office Supples         Office Supples         Office Supples         Status Claared OFFED2         Status Claared OFFED2         Status Claared OFFED2           Office Supples         Office Cloared Alin <th colsp<="" td=""><td>SV071048</td><td>High S</td><td>School Boiler</td><td>01-815</td><td>0-0-4300-150-0000-8110-0000</td><td>1,476.11</td></th>	<td>SV071048</td> <td>High S</td> <td>School Boiler</td> <td>01-815</td> <td>0-0-4300-150-0000-8110-0000</td> <td>1,476.11</td>	SV071048	High S	School Boiler	01-815	0-0-4300-150-0000-8110-0000	1,476.11
01         Check Amid         11.00         Glatus         Cleared         MCN (000M/CUN1)           Bus Barn Email Storage 2/28/22 - 11/28/22         01 - 0740 - 0.5800 - 001 - 0000 - 3600 - 0000         3600 - 0000         3700 - 01000         3700 - 3700 - 0000         3700 - 370		•		01-815(	0-0-5800-150-0000-8110-0000	5,898.75	
D0106         Bus Barn Email Skinage 2/28/22 - 11/28/22         01 - 0740 - 0.5800 - 001 - 0000 - 3600 - 0000         2600 - 0000         3600 - 0000         3600 - 0000         3600 - 0000         2700 - 001 - 0000 - 3700 - 0000         2           74865         01         Produce for Cafeteria         13 - 553.00         513.00         513.00         513.00         513.00         513.00         513.00         210.00         210.	Check # 748866	10	Check Amt	Status Clear	MCN (000MCN/1)		
74887         13         Check Amil         233.00         Status         Check Amil         233.00         Office Supplies	DP23-00106	Bus Ba	arn Email Storage 2/28/22 - 11/28/22		<u> - 0- 5800- 001- 0000- 3600- 0000</u>	11.00	
Produce for Cafeteria         13. 53 10 4.700001. 0000- 3700- 0000         20000- 2700- 0000         2           748863         01         Check Amit <b>228.33</b> Status         Cleaned         OFFICE DEPOT (OFFICD/2)         2           00105         Office Supplies         01-0794-0-4300-220-0000         00000         2700-0000         2           01050         Credit Eamed on Previous Yar Invoices         01-0794-0-4300-220-1100-0000         2			Check Amt	253.00 Status Clear	MENDOCINO COAST PRODUCE (MCOPRO/2)		
748863         01         Check Amil         228.33         Status         Claened         OFFEC EPOT         Offect         Deck         Amil         228.33         Status         Claened         OFFEC DPOT         Offect         Deck         Amil         228.33         Status         Claened         OFFEC DPOT         Offect         Deck         Amil         228.33         Status         Claened         OFFEC DPOT         Offect         Deck         Amil         228.01         Offect         Deck         Amil         228.01         Offect         Status         Claened         OFFEC DPOT         Offect         Deck         Amil         2707.71         Status         Claened         Deck         Amil         2707.71         Status         Claened         Deck         Deck         Deck         Deck <thdeck< th=""> <thdeck< th=""> <thdeck< th=""></thdeck<></thdeck<></thdeck<>	28846 28846	Produc	ce for Cafeteria	13-5310	<u>1. 0. 4700. 001. 0000. 3700. 0000</u>	253.00	
025001         Office Supplies         01-0794-0-4300-220-0000-2700-0000         2000-270-270-0000         2000-270-270-270-270         2000-270-270-270         2000-270-270         2000-270-270-270-270         2000-270-270-270-270-2000         2000-270-270-270-2000         2000-270-270-270-2000         2000-270-270-270-2000         2000-270-270-2000         2000-270-270-270-2000         2000-270-270-270-2000         2000-270-270-270-2000         2000-270-270-270-270-2000         2000-270-270-270-270-270-270-2000         2000-270-270-270-270-2	Check # 74868		Check Amt	Status Clear	OFFICE DEPOT (OFFICD/2)	-	
0726001         Office Supplies         010794-0.4300-220-0000-2700-0000         2           027001         Office Supplies         01-0794-0.4300-220-0000-2700-0000         01-0794-0.4300-220-0000         0000           74869         01         Credit Eamed on Previous Year Invoices         01-0794-0.4300-220-0000         0000         01-0794-0.4300-220-0000         0000           74869         01         Credit Eamed on Previous Year Invoices         01-0794-0.4300-220-0000         0000         01-0704-0.0300         01-0704-0.0300         01-0704-0.0300         01-0704-0.0300         01-0704-0.0300         01-0704-0.0300         01-0704-0.0300         01-0704-0.0000         01-0704-0.0510-220-0000         01-0700-000         01-0704-0.0510-220-0000         01-07000         01-0700-0000         01-0700-0000         01-0700-000							
00105         Office Supplies         01-0794-0-4300-220-1110-1000-0000         0000-2700-0000         0000-2700-0000         0000-2700-0000         0000-2700-0000         0000-2700-0000         00000-2700-0000         0000-2700-0000         0000-2700-0000         0000-2700-0000         0000-2700-0000         0000-2700-0000         0000-2700-0000         0000-2700-0000         0000-2700-0000         0000-270-270110-1000-0000         0000-270-270110-1000-0000         0000-270-27000         0000-270-270-27000         0000-270-270-27000         0000-270-270-27000         0000-270-270-27000         0000-270-270-27000         0000-270-270-27000         0000-270-270-270-27000         0000-270-270-27000         0000-270-270-27000         0000-270-270-270-27000         0000-270-270-270-27000         0000-270-270-270-27000         0000-270-270-27000         0000-270-270-27000         0000-270-270-270-27000         0000-270-270-2710-8200-0000         0000-270-270-2710-8200-0000         0000-270-270-2710-8200-0000         0000-270-270-2710-8200-0000         0000-270-270-710-8200-0000         0000-270-270-710-8200-0000         0000-270-2710-8200-0000         0000-270-270-710-8200-0000         0000-270-270-710-8200-0000         0000-270-270-710-8200-0000         0000-270-270-710-8200-0000         0000-270-270-710-8200-0000         0000-270-270-710-8200-0000         0000-270-270-710-8200-0000         0000-270-270-710-8200-0000         0000-270-270-710-8200-0000         0000-270-270-710-8200-0000         0000-270-270-710-8200-0000	277214026001	Office	Supplies	01-0794	4- 0- 4300- 220- 0000- 2700- 0000	231.63	
0105         Credit Lamed on Previous Year Invoices         01-0794-0-4300-220-1110-1000-0000           748869         01         Check Ami         2,707.11         Status Cleared         PG&E (0PG&E (1)           27137-3         OCT2022         Electricity for District         01-0000-05510-0100         02000-05510-000         9           27137-3         OCT2022         Electricity for District         01-0000-0-5510-220-0000         9         9           27137-3         OCT2022         Electricity for District         01-0000-0-5510-221-0000-8200-0000         9           27137-3         OCT2022         Electricity for District         01-0000-0-5510-221-0000-8200-0000         9           27037-0000         01-0000-0-5510-221-0000-8200-0000         01-0000-0-5510-222-0000-8200-0000         9           274870         01         01-0000-0-5510-222-7110-8200-0000         9         4           248870         01         01-0000-0-5510-222-7110-8200-0000         13         4           248871         01         01-0000-0-5510-022-7110-8200-0000         13         4           248871         01         01-0000-0-5510-022-7110-8200-0000         13         4           248871         01         01-0000-0-5510-022-7110-8200-0000         13         4           748871	277214027001	Office	Supplies	01-079-	4-0-4300-220-0000-2700-0000	24.62	
748869         01         Check Aml         2,707.71         Status         Cleared         PG&E (00PG&E/1)           2137-3         OCT2022         Electricity for District         01-0000-0-5510-001-0000         200-0000           2137-3         OCT2022         Electricity for District         01-0000-0-5510-220-0000         200-0000           2137-3         OCT2022         Electricity for District         01-0000-0-5510-221-0000-8200-0000         01-0000           214870         01         0000-0-5510-221-0000-8200-0000         01-0000-0-5510-221-0000-8200-0000         01-0000-8200-0000           248870         01         01000-0-5510-221-0000-8200-0000         01-0000-8200-0000         01-0000-8200-0000           248870         01         01-0000-0-5510-221-0000-8200-0000         01-0000-8200-0000         01-0000-8200-0000           248871         01         01-0000-0-5510-221-0000-8200-0000         01-0000-8200-0000         01-0000-8200-0000           248871         01         01-0000-0-5510-021-0000-8200-0000         01-0000-8200-0000         01-0000-8200-0000           248871         01         01-0000-0-5510-001-0000-0000         01-0000-8200-0000         01-0000-8200-0000           01         01         01-0000-0-5510-001-8200-0000         01-0000-8200-0000         01-0000-8200-0000	DP23-00105	Credit	Earned on Previous Year Invoices	01-079	4-0-4300-220-1110-1000-0000	21.42-	
2137-3 OCT2022       Electricity for District       01-0000- 0-5510-0010 0000 8200-0000         01-0000-0-5510-120-0000       01-0000-0-5510-220-0000       01-0000-8200-0000         01-0000-0-5510-221-0000-000       01-0000-0-5510-221-0000-8200-0000       01-0000-8200-0000         128370       01       01-0000-0-5510-221-0000-8200-0000       01-0000-8200-0000         128371       01       01-0000-0-5510-222-7110-8200-0000       01-0000-8200-0000         128374       01       01-0000-0-5510-222-7110-8200-0000       01-0000-8200-0000         128571       01       01-0000-0-5510-222-7110-8200-0000       01-0000-8200-0000         248574       01       01-0000-0-5510-222-7110-8200-0000       01-0000-8200-0000         0       Soted by Check Number, inv #, Include Address=No. (Org = 46, Source = N, Pay To = N, Payment Method = N, Starting Check Date = 12/8/2022, Summary? = Y, SourGroup 2 = 1       01-0000-0-5510-005       0000-0000         0       Soted by Check Date = 12/8/2022, Summary? = Y, SourGroup 2 = 1       Nathing Check Date = 12/8/2022, Summary? = Y, SourGroup 2 = 1       Nathod = N, Starting Check Date = 12/8/2022, Summary? = Y, SourGroup 2 = 1	Check # 748869	01	Check Amt	07.71 Status	PG&E (00PG&E/1)		
01       00000       05510       150       0000       8200       0000         01       00000       05510       221       0000       8200       0000         01       00000       05510       221       0000       8200       0000         01       00000       05510       221       0000       8200       0000         01       0000       01       0000       5510       222       110       8200       0000         2483-4       01       010       01-0000       8200       0000       8200       0000         2483-4       01       01       01000       05510       222-1110       8200       0000         2483-4       0212022       Electricity for District       12-6105       0-5510       0000       8200       0000         748671       01       01       01000       01-0000       8200       0000       8200       0000       8200       0000       8200       0000       8200       0000       8200       0000       8200       0000       8200       0000       8200       0000       8200       0000       8200       0000       8200       0000       8200       0000	4668452137-3 OCT2022	Electri	city for District	01-000	<u> </u>	659.36	
01       0000- 0- 5510- 220- 0000       8200- 0000         01       0000- 0- 5510- 221- 0000- 8200- 0000         01       01000- 0- 5510- 223- 0000- 8200- 0000         01       01- 0000- 0- 5510- 223- 0000         01       01- 0100- 0- 5510- 201- 0000         01       01- 0100- 0- 5510- 201- 0000         12       6105- 0- 5510- 0010         12       6105- 0- 5510- 2000         12       6105- 0- 5510- 2000         12       6105- 0- 5510- 2000         12       6105- 0- 5510- 2000         12       6105- 0- 5510- 2000         13       01       0000- 0- 5510- 2000         13       01       0100- 0- 5510- 2000         148871       01       010- 0000- 8200- 0000         12       6105- 0- 5510- 2000- 8200- 0000         148871       01       01- 0000- 0- 5510- 2000- 8200- 0000         148871       01       01- 0000- 0- 5510- 000- 8200- 0000         12       6105       01- 0000- 0- 5510- 000- 8200- 0000         13       6105       01- 0000- 0- 5510- 000- 8200- 0000         10       01       0100- 0- 5510- 000- 8200- 0000         10       01       0100- 0- 5510- 000- 8200- 0000         110       01       010- 0000- 8200- 0000				01-000	<u> </u>	973.05	
01       0000       0.5510       221       0000       8200       0000         748870       01       01       07400       0.5510       223       0000       8200       0000         748870       01       01       07400       0.5510       222       7110       8200       0000         748871       01       1,316.51       Status       Cleared       PG&E       0000       8200       0000         748871       01       01       0100       0.5510       000       8200       0000         748871       01       01       0100       0.5510       000       8200       0000         748871       01       01       0100       0.5510       000       8200       8000       8200       8100       8200       8000       8200       8100       8200       8000       8200       8100       8200       8000       8200       8100       8200       8000       8200       8000       8200       8000       8200       8000       8200       8000       8200       8000       8200       8000       8200       8000       8200       8000       8000       8000       8000       8000       8000				01-000	<u> </u>	23,16	
74870       01       01000       05510       0000       8200       0000         74870       01       01000       8200       0000       8200       0000         74870       01       0100       8510       01       0000       8200       0000         74831       01       01       0100       8510       05510       222       7110       8200       0000         74834       01       01       010       01       01       0100       8200       0000       0000       8200       0000       0000       8200       0000       8200       0000       8200       0000       8200       0000       8200       0000       01       01       010       01       010       01       010       01       010       01       010       01       0100       0200       0000       8200       0000       8200       0000       8200       0000       0100       01 <td< td=""><td></td><td></td><td></td><td>01-000</td><td><u> </u></td><td>262.90</td></td<>				01-000	<u> </u>	262.90	
748870       01       0740-0.5510-001-0000-8200-0000         748870       01       Check Amt       1,316.51       Status       Cleared       PG&E (00PG&E/1)         2483.4       OCT2022       Electricity for District       01-0000-8200-0000       PG&E (00PG&E/1)         748871       01       01       0100-0-5510-006-0000       8200-0000       PG         748071       01       Check Amt       5,895.00       Status       Cleared       PG&E (00PG&E/1)         0       01       01       0100-0-5510-006-0000       0000-0520-0000       PG       PG         0       Sotted by Check Number, inv #, Include Address=No, (Org = 46, Source = N, Pay To = N, Starting Check Date = 12/8/2022, Summany? = Y, Sort/Group 2 = )       Fading Check Date = 12/8/2022, Summany? = Y, Sort/Group 2 = )       ESCAPE       ESCAPE				01-000	0- 0- 5510- 223- 0000- 8200- 0000	10.08	
748870       01       Check Amt       1,316.51       Status       Cleared       PG&E (00PG&E1)         12483-4       OCT2022       Electricity for District       1,316.51       Status       Cleared       PG&E (00PG&E1)         748871       01       One       01-0000-0.5510-0000       8200-0000       8200-0000         748871       01       Check Amt       5,895.00       Status       Cleared       REDWOOD EMPIRE OFFICIALS ASN (RWEMPI/1)         on       Sorted by Check Number, inv #, Include Address=No, (Org = 46, Source = N, Pay To = N, Payment Method = N, Starting Check Date = 12/8/2022, Summary? = Y, Sort/Group 2 = )       Ending Check Date = 12/8/2022, Summary? = Y, Sort/Group 2 = )       ESCAPE       ESCAPE				01-074	<u> </u>	345.50	
748870       01       Check Amt       1,316.51       Status       Cleared       PG&E (00PG&E/1)         2483-4       OCT2022       Electricity for District       01-0000-0-5510-006-0000       8200-0000         748871       01       01       Check Amt       5,895.00       Status       Cleared       REDWOOD EMPIRE OFFICIALS ASSN (RWEMP1/1)         on       Sorted by Check Number, inv #, Include Address=No, (Org = 46, Source = N, Pay To = N, Payment Method = N, Starting Check Date = 12/8/2022, Summary? = Y, Sort/Group 2 = )       Nament Method = N, Starting Check Date = 12/8/2022, Summary? = Y, Sort/Group 2 = )       E SCAP E				12-610	5-0-5510-222-7110-8200-0000	433.66	
2483-4 OCT2022         Electricity for District         01-0000-0-5510-006-0000         8200-0000           748871         01         01         Check Amt         5,895.00         Status         Cleared         REDWOOD EMPIRE OFFICIALS ASSN (RWEMPI/1)           on         Sorted by Check Number, inv #, Include Address=No, (Org = 46, Source = N, Pay To = N, Payment Method = N, Starting Check Date = 12/8/2022, Summary? = Y, Sort/Group 2 = )         Ending Check Date = 12/8/2022, Summary? = Y, Sort/Group 2 = )         ESCAPE         ESCAPE		01	Check Amt	Status	PG&E (00PG&E/1)		
748871       01       Check Amt       5,895.00       Status       Cleared       REDWOOD EMPIRE OFFICIALS ASSN (RWEMPI/1)         on       Sorted by Check Number, inv #, Include Address=No, (Org = 46, Source = N, Pay To = N, Payment Method = N, Starting Check Date = 12/8/2022, Summary? = Y, Sort/Group 1 = 1, Sort/Group 2 = )       N Payment Method = N, Starting Check Date = 12/8/2022, Summary? = Y, Sort/Group 2 = )       ESCAPE	6905412483-4 OCT2022	Electri	icity for District	01-000	<u> </u>	1,316.51	
Sorted by Check Number, inv #, Include Address=No, (Org = 46, Source = N, Pay To = N, Payment Method = N, Starting Check Date = 12/8/2022, ESCAPE Ending Check Date = 12/8/2022, Summary? = Y, Sort/Group 1 = 1, Sort/Group 2 = )		01	Check Amt	Status	REDWOOD EMPIRE OFFICIALS ASSN (RWEMPI/1)		
		sk Number, Inv	/#, Include Address=No, (Org = 46, 5	source = N, Pay To = N, Payment N			
	Ending Check	Date = 12/8/20	)22, Summary? = $Y$ , Sort/Group 1 = 1	, Sort/Group 2 = )		Page 2 of 6	

Generated for Tiffany Grant (TGRANT), Jan 9 2023 3:52PM

Phymetrid         Comment of Constrained         Comment SMM Control         Constraine         SMM Control         SMM Contro         SMM Contro         SMM Cont	Register 000241 - 12/08/2022	18/2022			Bank Account COUNTY - AP Checks	- AP Checks
01         CheckAntl         5,856.00         Chance         REDWOOD 6 Finelist C FICALS ASSN (PRCBRPN) - continued           13         Writer Sports Sesson         01-0000 - 5300, 151-110 - 200, 0000 - 5100, 151-110 - 200, 0000 - 5100, 151-110 - 200, 0000 - 5100, 151-110 - 200, 0000 - 5100, 151-110 - 200, 0000 - 5100, 151-110 - 200, 0000 - 5100, 151-110 - 200, 0000 - 5100, 151-110 - 200, 0000 - 5100, 151-110 - 200, 0000 - 5100, 151-110 - 200, 0000 - 200, 150-110 - 200, 0000 - 200, 150-110 - 200, 0000 - 200, 150-110 - 200, 0000 - 200, 150-110 - 200, 0000 - 200, 150-110 - 200, 0000 - 200, 150-110 - 200, 0000 - 200, 150-110 - 200, 0000 - 200, 150-110 - 200, 0000 - 200, 150-110 - 200, 0000 - 200, 150-110 - 200, 0000 - 200, 150-110 - 200, 0000 - 200, 1000, 1000 - 200, 1000 - 200, 1000, 1000 - 200, 1000 - 200, 1000, 100	Payment Id	Comment				
Winer Sports Seaton         01:000:0: 5300:150:1110:1200:0000           13         Creack Anil         236.5         State Fold Beef         Turn American Froundmark (ROUMMP1)           7         Creack Anil         13: 5310:0: 4700:001:0000: 7700:000         70         10: 0000: 7700:000           7         Medical Inturners         Creack Anil         713: 5310:0: 4700:001:0000: 7700:000         70           10         Wresting Singlet.         Oneok Anil         7: 353         5444.5         5444.5           11         Unset Found Kinness         01: 0000: 7700:000         01: 0000: 7700:000         01: 0000: 7700:000           11         Wresting Singlet.         114.40         State Commodilies         13: 310: 0: 4700:01: 0000: 7700:000           11         Wresting Singlet.         Creack Anil         114.40         State Commodilies         13: 310: 0: 4700:01: 0000: 7700:000           12         Student Sine Commodilies         13: 310: 0: 4700:01: 0000: 7700: 0000         5400:000: 0000: 7700:000         5400:000: 0000: 7700:000           13         Creef from State Commodilies         13: 310: 0: 4700: 01: 0000: 7700: 0000         5400:000: 7700:000         5400:000: 7700:000           14         State Commodilies         13: 310: 0: 4700: 01: 000: 7700: 0000         5400:000: 7700: 0000         5400:000: 7700:000         5400:000: 77	Check # 748871	01	Check Amt	Status Cleared	OD EMPIRE OFFICIALS ASSN (RWEMPU1) - continued	
13         Curst-Name         234.00         Status         Curst-Name         Curst-Name         231.00         Curst-Name         75.00         231.00	DP23-00108	Winter Sports Sea	ISON	01-0000-0-5800	- 150- 1110- 4200- 0000	5,895.00
Class Fad Gaert         Carso Fad Gaert         13: 5310. 6. 4700. 001. 0000. 3700. 0000           76         Midded Instances         Tot.         1-351. 1.	Check # 748872	13	Check Amt	Status Cleared	ian's (ROUNDM/1)	
76         Direct Antiol         114,145.60         Status Generad         Sist Medical Instrument           23         Medical Instrument         Check Antiol         87.54         Status Generad         350011         47.5         30001         31.50         11101-4200-5000           10         Wreatling Single         Check Antiol         87.55         Status Generad         350011         47.6         3000-1112         3000-300-0100         3000-1112         3000-300-0100         3000-1112         3000-300-0100         3000-0112         3000-300-0100         3000-0112         3000-300-0100         3000-0112         30000-0112         3000-0112 </td <td>31104</td> <td>Grass Fed Beef</td> <td></td> <td>13-5310-0-4700</td> <td>- 001- 0000- 3700- 0000</td> <td>239.60</td>	31104	Grass Fed Beef		13-5310-0-4700	- 001- 0000- 3700- 0000	239.60
23         Medical Insurance         76.		76	Check Amt	Status Cleared	EDICAL (SISCME/1)	
01         Check Anit         67.55         Status         Generat         SPORT & CYCLE TEAM ATHLETICS (SPORT & 1)           01         Wreatfing Single         01         01         0010-0-1300         50011 & 10000         50011 & 10000         50011 & 11000         50011 & 11000         50011 & 11000         50011 & 110000         50011 & 11000         500000         500000         500000	DECEMBER 22-23	Medical Insurance		·		110,156.50
Wreating Singlet.         01-000-0-4300-150-110-4200-0000           01         Check Amil         11,0000         Status (Samus Caana)         01-071-07-05000           13         Check Amil         11,0000         Status Caana         01-071-07-05000         Status (Samus Caana)           13         Check Amil         11,400         Status Caana         01-071-07-05000         Status (Samus Caana)           13         Check Amil         11,400         Status Caana         01-0710-070         O000-07102           13         Check Amil         11,400         Status Caana         01-0710-0000         O000-07102           146         Status Caana         01-0710-0710         0000-07102         O000-07102           14         Status Caana         01-0710-0710         0000-07102         O000-07102           12         Check Amil         234.35         Status Caana         01-0710-0710           13         Check Amil         231.00-07100         001-0000-0000         0000-0000           13         Check Amil         13-3510-0-1700-0010         0000-0000         0000-0000           14         Status Caana         13-3510-0-1700-0010         0000-0000         0000-0000           13         Check Amil         234.43         Status C	Check # 748874	01	Check Amt	Status Cleared	& CYCLE TEAM ATHLETICS (SPORT&/1)	
01         Check Amil         1,100.00         Stratus          Stratus <td>224782</td> <td>Wrestling Singlet</td> <td></td> <td>01-0000-0-4300</td> <td>- 150- 1110- 4200- 0000</td> <td>67.55</td>	224782	Wrestling Singlet		01-0000-0-4300	- 150- 1110- 4200- 0000	67.55
SPEED Student Mileage         01-0740-0-5800-001-7110-3600-000           I3         Check Ant         14.46         Student Deriver CFEUUCATIONIC CASHLERS OFFICE (STOFC1/2)           I3         Check Ant         14.46         Student Deriver CFEUUCATIONIC CASHLERS OFFICE (STOFC1/2)           Cafe Food from State Commodities         11.45         Student Deriver CFEUUCATIONIC CASHLERS OFFICE (STOFC1/2)           Cafe Food from State Commodities         13.5310-0-4700-001-0000         Student State Commodities         13.5310-0-4700-001-0000           Supplies         Cafe Food from State Commodities         13.5310-0-4700-001-0000-0000         Cafe Food from State Commodities         13.5310-0-4700-001-0000-0000           Supplies         Supplies         63.0000-0-4300-011-0000-3000-0000         63.0000-0000         63.0000-0000           Supplies         Supplies         63.0000-0-4300-011-0000-3000-0000         63.0000-0000         63.0000-0000           Supplies         63.0000-0-4300-011-0000-3000-0000         63.0000-0000         63.0000-0000         63.0000-0000           Supplies         63.0000-0-4300-011-0000-3000         63.0000-0000         63.0000-0000         63.0000-0000           Supplies         63.0000-01-4300-011-0000-3000         63.0000-010-000-0000         63.0000-0100-0000         63.0000-0100           Supplies         63.0000-0100-000-0000-0000	Check # 748875	01	Check Amt	Status Cleared	, SARA (SSPRIN/1)	
Student Services         01-0100-0-5600-001-0000-3900-0102           13         Cafe Food from State Commodities         114,80         Status Cearer         CLIFONTAN DET OF EUCATIONIC CASHLERS OFFICE (STOFC12)           2afe Food from State Commodities         13-5310-0000-3700-0000         2310-0000-3700-0000           83         Check Amil         234,33         Status Cearer         13-5310-0000-3700-0000           84         Supplies         53-100-010-0000-0000         6900-0000         6900-0000           94         Supplies         63-0000-0-4300-0110-0000-0000         6900-0000           94         Supplies         63-0000-0-4300-0101-0000-3700-0000         6900-0000           94         Supplies         63-0000-0-4300-0101-0000-5000-0000         6900-0000           94         Status Ceared         3750-0000         690-001-0000-0000           94         Status Ceared         5750-0000         690-001-0000-0000           94         Status Ceared         5750-0000         690-001-0000           94         Status Ceared         5750-0000         690-001-0000           94         Check Amil         577.35         Status Ceared         7750-0100           94         Check Amil         577.35         Status Ceared         7750-0100	DP23-00104	SPED Student Mil	eage	01-0740-0-5800	- 001- 7110- 3600- 0000	1,080.00
13         Check Antil         14.46         State Commodilies         Cut PCORNIA DEPT OF EDUCATIONIX CASHIERS OFFICE (STOFCI2)           Cale Food from State Commodilies         13 - 5311 - 0 - 4700 - 0010 - 0000 - 3700 - 0000         20000 - 3700 - 0000           Supplies         Cale Food from State Commodilies         13 - 5311 - 0 - 4700 - 0101 - 0000 - 3700 - 0000           Supplies         Check Antil         29,43         State 0 - 4300 - 0100 - 0000 - 0000           Supplies         Galo (Commodilies)         13 - 5311 - 0 - 4700 - 011 - 0000 - 3700 - 0000           Supplies         G3 - 0000 - 0 - 4300 - 011 - 0000 - 6000 - 0000         63 - 0000 - 0 - 4300 - 011 - 0000 - 6300 - 0000           Supplies         Galeteria Food         13 - 511 - 0 - 4700 - 011 - 0000 - 3700 - 0000         63 - 0000 - 0000           Jap         Drack Antil         6473.45         State Commodilies         13 - 511 - 0 - 4700 - 011 - 0000 - 3700 - 0000           Caleteria Food         13 - 511 - 0 - 4700 - 011 - 0000 - 5100 - 010 - 0000         13 - 511 - 0 - 4700 - 011 - 0000 - 0000         13 - 511 - 0 - 4700 - 011 - 0000 - 0100           Caleteria Food         13 - 511 - 0 - 4700 - 011 - 0000 - 6100 - 0000         13 - 511 - 0 - 4700 - 011 - 0000 - 0100         13 - 511 - 0 - 4700 - 011 - 0000 - 0100           Caleteria Food         13 - 511 - 0 - 4700 - 011 - 0000 - 6100 - 0100         13 - 511 - 0 - 4700 - 011 - 0000 - 6100         13 - 511 - 0 - 4700 - 011 - 0000	DP23-00107	Student Services		01-0100-0-5800	- 001- 0000- 3900- 0102	10,000.00
Cafe Food from State Commodities         13: 5310 - 0. 4700: 0010: 0000: 3700- 0000           Cafe Food from State Commodities         13: 5310 - 0. 4700: 0010: 0000: 0000           State Food from State Commodities         13: 5310 - 0. 4700: 0010: 0000: 0000           Supplies         Gate Food from State Commodities         13: 5310 - 0. 4700: 0010: 0000: 0000           Supplies         Greek Amt         284.35         Status Commodities         13: 5310 - 0.4700: 0010           Supplies         Group Supplies         63: 0000- 0.4300: 011: 0000- 5000: 0000         63: 0000- 0.4300: 0100         6000- 0000           Supplies         Greek Amt         E37.29         Status Cleared         SYSCO FOOD SERVICES OF ST INC (SYSCOFY)           Supplies         Gatetria Food         13: 5310 - 0.4700: 010: 0000- 01000         6000- 0000         6000           Supplies         Gatetria Food         13: 5310 - 0.4700: 0010- 0000         6000- 0000         6000           Supplies         Gatetria Food         13: 5310 - 0.4700         13: 5310 - 0.4700: 0010         6000- 0000           Sate Tar Payable         6.433.45         Status Cleared         US Status Cleared         US Status Cleared         US Status Cleared           Statist Expension         Sate Tar Payable         6.433.45         Status Cleared         US Stood         US Stood	Check # 748876	13	Check Amt	Status Cleared	RNIA DEPT OF EDUCATION// CASHIERS OFFICE (STOFC1/2)	
Cafe Food from State Commodities         13. 5310 - 0.4700 - 001 - 0000 - 3000 - 0	22 SF-41661	Cafe Food from S	tate Commodities	13-5310-0-4700	- 001- 0000- 3700- 0000	17.10
63         Check Aml         24.36         Shuke Clasted         STREAVVIVE (STREAVC1)           Supplies         69.0000-010000000000000000000000000000000	23 SF-42084	Cafe Food from S	tate Commodities	13-5310-0-4700	- 001- 0000- 3700- 0000	97.50
Supplies         63-0000- 0.4300- 0010         6000- 0000 <t< td=""><td>Check # 748877</td><td>63</td><td>Check Amt</td><td>Status Cleared</td><td>(WAVE (STREAK/1)</td><td></td></t<>	Check # 748877	63	Check Amt	Status Cleared	(WAVE (STREAK/1)	
Supplies         63 - 0000 - 6 4300 - 0010 6 6000 - 60	CM-118365	Supplies		63-0000-0-4300	- 001- 0000- 6000- 0000	375.00-
Supplies         63-0000-0-4300-0010         63000-6000-0000           13         Check Aml         637.29         Status         Cleared         875.0000-5000-0000           13         Cafeteria Food         13-5310-0-4700-001-0000-3700-000         Esteria Food         13-5310-0-4700-001-0000-3700-000           14         Status         Cleared         13-5310-0-4700-001-0000-3700-000         Esteria Food         13-5310-0-4700-001-0000-3700-000           15         5310-0-14700-001-0000-3700-0000         13-5310-0-4700-001-0000-3700-000         13-5310-0-4700-001-0000-3700-000           15         5310-0-14700-001-0000-0500-0000         13-5310-0-4700-001-0000-0000         13-5310-0-4700-001-0000-0000           15         5310-001-0000-0500-0000         5300-001-0000-0500-0000         13-5310-0-4700-001-0000-0000           15         5310-001-0000-0500-0000         5300-001-0000-0500-0000         5300-001-0000           15         5310-001-0000-0500-0000         5300-001-0000-0500-0000         5300-001-0000           15         54144         Open PO for Various Supplies         53-0000-01-0000-0500-0000         5300-001-0000-0000           15         Open PO for Various Supplies         53-0000-01-0000-0000         5300-001-0000-0000         5300-001-0000-0000           16247         Open PO for Various Supplies         53-0000-0-14300-001-0000				63-0000-0-4300	- 001- 0000- 6000- 0000	29.53-
63-0000-0-4300-0010         637.29         Status         Cleared         XYSCO FOOD SERVICES OF SF INC (SYSCOFI)           13         Cafeteria Food         13-5310-0-14700-001-0000-3700-0000         3760-0000         3760-0000           13         Check Amit         637.29         Status         Cleared         XYSCO FOOD SERVICES OF SF INC (SYSCOFI)           Cafeteria Food         13-5310-0-4700-001-0000-3600         13-5310-0-4700-001-0000-3600         0000           153         Check Amit         6,433.46         Status         Cleared         US BAIK COPPORATE PAYMENT SYS (USBAINZ2)           153         Check Amit         6,433.46         Status         Cleared         US DAIK COPPORATE PAYMENT SYS (USBAINZ2)           153         Check Amit         6,433.45         Status         Cleared         US DAIK COPPORATE PAYMENT SYS (USBAINZ2)           153         Check Amit         6,433.45         Status         Cleared         US DAIN COPPORATE PAYMENT SYS (USBAINZ2)           153         Check Amit         6,433.45         Status         Cleared         US DAIN COPPORATE PAYMENT SYS (USBAINZ2)           154         Status         Check Amit         6,433.46         Status         Cleared         US DAIN COP           154         Status         Status         Check Amit	SI-1049322	Supplies		63-0000-0-4300	- 001- 0000- 6000- 0000	669.38
13         Check Amt         637.29         Status         Cleared         SYSCD FOOD SERVICES OF SF INC (SYSCDFY)           Cafeteria Food         13-5310-0101-0001-3700-0000         13-5310-0101-0001-3700-0000         3700-0000           63         Check Amt         6,433.46         Status         Creared         15-5310-01-0001-0000           83         Check Amt         6,433.46         Status         Creared         15-5510-011-0001-0000           83         Sales Tax Payable         6,33.46         Status         Creared         15-5510-011-0001-0000           83         States Tax Payable         6,33.46         Status         Creared         13-5510-011-0000-0000           83         Check Amt         6,433.46         Status         Creared         13-5510-011-0000-0000           84         Tax Payable         63-0000-0-5800-001-0000-0000         63-0000-0000         63-0000-0000         63-0000-0000           83         Open PO for Various Supplies         63-0000-0-4300-001-0000-0000         63-0000-0000         63-0000-0000         63-0000-0000         63-0000-0000         63-0000-0000         63-0000-0000         63-0000-0000         63-0000-0000         63-0000-0000         63-0000-0000         63-0000-0000         63-0000-0000         63-00000-0000         63-00000-0000         63-0000		N N S N		63-0000-0-4300	- 001- 0000- 6000- 0000	52.71
Cafeteria Food         13- 5310- 0. 4700- 0010 0000 - 3700- 0000           Gale         Tax Payable         5,433.46         Salus         Check Ami         5,433.46         Salus         Concol         3700- 0010 - 0000 - 3700- 863.4           Sales Tax Payable         6,433.46         Salus         Check Ami         6,433.46         Salus         Concol         13- 5510- 0. 4700- 0010 - 0000 - 863.4           Sales Tax Payable         6,433.46         Salus         Check Ami         6,433.46         Salus         Check Ami         5,433.46         Salus         Check Ami         5,430.00         Check Ami         5,433.46         Salus         Check Ami         5,433.46         Salus         Check Ami         5,430.00         Check Ami         5,430.00         Check Ami         5,430.00         Check Ami         5,000         Check Ami         5,000         Check Ami         Check Ami         5,430.00 <t< td=""><td>Check # 748878</td><td>13</td><td>Check Amt</td><td>Status Cleared</td><td>FOOD SERVICES OF SF INC (SYSCOF/1)</td><td></td></t<>	Check # 748878	13	Check Amt	Status Cleared	FOOD SERVICES OF SF INC (SYSCOF/1)	
13-5310-0.4700.001.3700-8634           13-5310-0.4700.001.3700-8634           13-5310-0.4700.001.3700-8634           13-5310-0.4700.001.3700-8634           13-5310-0.4700.001.3700-8634           13-5310-0.4700.001.3700-8634           13-5310-0.4700.001.0001.3700-8634           13-5310-0.4700.001.0001.0001.0001.0001.0000-0000           Telephone Services         6.433.46         Satus Cleared         US BANK CORPORATE PAYMENT SYS (USBANK2)           Sates Tax Payable         6.433.46         Satus Cleared         US BANK CORPORATE PAYMENT SYS (USBANK2)           Sates Tax Payable         6.433.46         Satus Cleared         US BANK CORPORATE PAYMENT SYS (USBANK2)           Sates Tax Payable         6.433.46         Satus Cleared         US BANK CORPORATE PAYMENT SYS (USBANK2)           Sates Tax Payable         6.30000-05 5900-001-0000-6000-0000         63-0000-0000         63-0000-0000           Sates Tax Payable         6.3-0000-0-14300-001-0000         6000-0000         6000-0000           Sates Tax Payable         6.3-0000-0-14300-001-0000         6000-0000         6000-0000           Sates Tax Payable         6.3-0000-0-01000-0000-6000-0000         6000-0000         6000-0000           Sates Tax Payable         6.3-0000-0-01000-0000-6000-0000         6000-0000         6000-0000           Sates Tax Payaplies <td>431029742</td> <td>Cafeteria Food</td> <td></td> <td>13-5310-0-4700</td> <td>- 001- 0000- 3700- 0000</td> <td>550.29</td>	431029742	Cafeteria Food		13-5310-0-4700	- 001- 0000- 3700- 0000	550.29
B3         Check Amt         6,433.46         State         US BANK CORPORATE PAYMENT SYS (USBANK/2)           Sales Tax Payable         63-0000-05800-0010         6000-0000         6300-0010         6000-0000           Telephone Service         63-0000-05800-0010         63-0000-05800-0010         63-0000-05800-0010         63-0000-0000           Telephone Service         63-0000-0-5800-0010         63-0000-0000         63-0000-0000         63-0000-0000           Sepecialized Services         63-0000-0-4300-0010-0000         63-0000-0000         63-0000-0000         63-0000-0000           APRAPUBLE         Open PO for Various Supplies         63-0000-0-4300-0010-0000-0000         63-0000-0000         63-0000-0000           APRAPUBLE         Open PO for Various Supplies         63-0000-0-04300-001-0000-6000-0000         63-0000-0000         63-0000-0000           APRAPUBLE         Open PO for Various Supplies         63-0000-0-04300-001-0000-6000-0000         63-0000-0000				13-5310-0-4700	- 001- 0000- 3700- 8634	87.00
Sales Tax Payable       63-0000-0-5800-0010       6000-0000         Telephone Services       53-0000-0-5800-0010       6300-0000         Specialized Services       63-0000-0-5800-0010       6300-0000         Specialized Services       63-0000-0-5800-0010       6300-0000         Specialized Services       63-0000-0-5800-0010       6300-0000         Specialized Services       63-0000-0-5800-0010       6300-0000         Specialized Services       63-0000-0-4300-0010       6300-0000         Specialized Services       63-0000-0-4300-0010       630-0010         Solor Open PO for Various Supplies       63-0000-0-4300-0010       63-0000         Open PO for Various Supplies       63-0000-0-14300-001-0000       6000-0000         Solos Open PO for Various Supplies       63-0000-0-4300-001-0000       6000-0000         A16247       Open PO for Various Supplies       63-0000-0-4300-001-0000       600-0000         Solos Open PO for Various Supplies       63-0000-0-4300-001-0000-000       63-0000-0000       63-0000-0000         A16216       Open PO for Various Supplies       63-0000-0000       63-0000-0000       63-0000-0000         Solos Open PO for Various Supplies       63-0000-0-1-300-001-0000-000       63-0000-0000       63-0000-0000         B16216       Open PO for Various Supplies	Check # 748879	63	Check Amt	Status Cleared	K CORPORATE PAYMENT SYS (USBANK/2)	
Telephone Service       63-0000- 0: 5902-001.0000-6000-0000         Specialized Services       63-0000-0: 5800-001-0000-6000-0000         Sales Tax Payable       63-0000-0: 5800-001-0000-6000-0000         Specialized Services       63-0000-0: 4300-001-0000-6000-0000         Sales Tax Payable       63-0000-0: 4300-001-0000-6000-0000         Sales Tax Payable       63-0000-0: 4300-001-0000-6000-0000         Sales Tax Payable       63-0000-0: 4300-001-0000-6000-0000         Saladyobis       63-0000-0-04300-001-0000-6000-0000         Saladyobis       63-0000-0-04300-001-0000-6000-0000         Salagrouples       63-0000-0-04300-001-0000-6000-0000         Salagroup Core PO for Various Supplies       63-0000-0-04300-001-0000-6000-0000         Salagroup Core PO for Various Supplies       63-0000-0-0-4300-001-0000-6000-0000         Salagroup Core Namous Supplies       63-0000-0-0-4300-001-0000-6000-0000         Salagroup Core Various Supplies       63-0000-0-0-4300-001-0000-6000-0000         Salagroup Core Name PO for Various Supplies       63-0000-0-0-4300-001-0000-6000-0000         Sociad by Check Number, Inv #, Include Address=No, (Org = 46, Source= N, Pay To = N, Payment	0-029-233-723	Sales Tax Payable	5	63-0000-0-5800	- 001- 0000- 6000- 0000	147.00
Specialized Services       63-0000- 0.5800- 0010 0000 6000 0000         Sales Tax Payable       53-0000- 0.5800- 0010 0000 6000 0000         Sales Tax Payable       53-0000- 0.5800- 0010 0000 6000 0000         Specialized Services       63-0000- 0.5800- 0010 0000 6000 0000         Open PO for Various Supplies       63-0000- 0.4300- 0010 0000 6000 0000         075-3049063       Open PO for Various Supplies       63-0000- 0.4300- 0010 0000         075-3143       Open PO for Various Supplies       63-0000- 0.4300- 0010 0000         005-7416       Open PO for Various Supplies       63-0000- 0.4300- 0010 0000         005-7416       Open PO for Various Supplies       63-0000- 0.4300- 0010 0000         005-7416       Open PO for Various Supplies       63-0000- 0.4300- 0010 0000         005-7416       Open PO for Various Supplies       63-0000- 0.4300- 001- 0000- 6000- 0000         005-7416       Open PO for Various Supplies       63-0000- 0.4300- 001- 0000- 6000- 0000         005-7416       Open PO for Various Supplies       63-0000- 0.4300- 001- 0000- 6000- 0000         005-7416       Open PO for Various Supplies       63-0000- 0.01- 0000- 6000- 0000         005-7416       Open PO for Various Supplies       63-0000- 0.01- 0000- 6000- 0000         005-7416       Open PO for Various Supplies       63-00000- 0.4300- 001- 00000- 6000- 0000	0541728825	Telephone Service	Ð	63-0000-0-5902	- 001- 0000- 6000- 0000	67.38
Sales Tax Payable         63- 0000- 0- 5800- 001- 0000 6000 0000           Specialized Services         63- 0000- 0- 5800- 001- 0000- 6000- 0000           Specialized Services         63- 0000- 0- 5800- 001- 0000- 6000- 0000           Specialized Services         63- 0000- 0- 4300- 0010 0000- 6000- 0000           Specialized Services         63- 0000- 0- 4300- 0010 0000- 6000- 0000           Specialized Services         63- 0000- 0- 4300- 0010 0000- 6000- 0000           Specialized Services         63- 0000- 0- 4300- 0010 0000- 6000- 0000           Sof-7416247         Open PO for Various Supplies           Sof-7418         Open PO for Various Supplies           Sof-7-8397000         Open PO for Various Supplies           Sof-7-8397000 <td>10-19-22</td> <td>Specialized Servic</td> <td>Sec</td> <td>63-0000-0-5800</td> <td>- 001- 0000- 6000- 0000</td> <td>38.00</td>	10-19-22	Specialized Servic	Sec	63-0000-0-5800	- 001- 0000- 6000- 0000	38.00
Specialized Services         63-0000-0-5800-001-0000-6000-0000           910-9837009         Open PO for Various Supplies         63-0000-0-4300-0010-0000           775-3049063         Open PO for Various Supplies         63-0000-0-4300-0010-0000           249-1505859         Open PO for Various Supplies         63-0000-0-4300-0010-0000           005-7416247         Open PO for Various Supplies         63-0000-0-04300-0010-0000           005-7416247         Open PO for Various Supplies         63-0000-0-04300-0010-0000           005-7416247         Open PO for Various Supplies         63-0000-0-4300-0010-0000           005-7416247         Open PO for Various Supplies         63-0000-0-04300-0010-0000           005-7416         Open PO for Various Supplies         63-0000-0-04300-0010-0000           005-7416         Open PO for Various Supplies         63-0000-0010-04300-001-0000           005-7416         Open PO for Various Supplies         63-0000-0-04300-001-0000-0000           005-7416         Open PO for Various Supplies         63-00000-0-4300-001-0000-0000           16/60<	10-21-22	Sales Tax Payable	0	63-0000-0-5800	- 001- 0000- 6000- 0000	3.38
910-9837009       Open PO for Various Supplies       63-0000- 0.4300-001-0000-6000-0000         775-3049063       Open PO for Various Supplies       63-0000- 0.4300-001-0000-6000-0000         249-1505859       Open PO for Various Supplies       63-0000- 0.4300-001-0000-6000-0000         249-1505859       Open PO for Various Supplies       63-0000- 0.4300-001-0000-6000-0000         305-7416247       Open PO for Various Supplies       63-0000- 0.4300-001-0000-6000-0000         305-7416216       Open PO for Various Supplies       63-0000-0-4300-001-0000-6000-0000         873-7916216       Open PO for Various Supplies       63-0000-0-4300-001-0000-6000-0000         873-7916216       Open PO for Various Supplies       63-0000-0-0-4300-001-0000-6000-0000         873-7780521       E3-0000-0-0-4300-001-0000-	11-19-22	Specialized Servic	Sec	63-0000-0-5800	- 001- 0000- 6000- 0000	38.00
775-3049063       Open PO for Various Supplies       63-0000-0-4300-001-0000-6000-0000         249-1505859       Open PO for Various Supplies       63-0000-0-4300-001-0000-6000-0000         249-1505859       Open PO for Various Supplies       63-0000-0-4300-001-0000-6000-0000         305-7416247       Open PO for Various Supplies       63-0000-0-4300-001-0000-6000-0000         305-7416       Open PO for Various Supplies       63-0000-0-4300-001-0000-6000-0000         305-7415       Open PO for Various Supplies       63-0000-0-4300-001-0000-6000-0000         305-7316216       Open PO for Various Supplies       63-0000-0-4300-001-0000-6000-0000         305-7316216       Open PO for Various Supplies       63-0000-0-4300-001-0000-6000-0000         873-7916216       Open PO for Various Supplies       63-0000-0-4300-001-0000-6000-0000         873-7916216       Open PO for Various Supplies       63-0000-0-5903-001-0000-6000-0000         873-7916216       Open PO for Various Supplies       63-0000-0-5903-001-0000-6000-0000         873-7916216       Open PO for Various Supplies       63-0000-0-0000-0-4300-001-0000-6000-0000         873-7916216       Open PO for Various Supplies       63-0000-0-0-4300-001-0000-6000-0000         873-7916216       Open PO for Various Supplies       63-0000-0-0-5903-001-0000-6000-0000         873-7016216       Open PO for Various Supplies	112-0374910-9837009	Open PO for Vario	ous Supplies	63-0000-0-4300	- 001- 0000- 6000- 0000	32.24
249-1505859       Open PO for Various Supplies       63-0000-0-4300-001-0000-6000-0000         305-7416247       Open PO for Various Supplies       63-0000-0-4300-0010-6000-0000         305-7416247       Open PO for Various Supplies       63-0000-0-4300-0010-6000-0000         305-7416216       Open PO for Various Supplies       63-0000-0-4300-0010-6000-0000         577-8337000       Open PO for Various Supplies       63-0000-0-4300-001-0000-6000-0000         873-7916216       Open PO for Various Supplies       63-0000-0-4300-001-0000-6000-0000         873-7916216       Open PO for Various Supplies       63-0000-0-4300-001-0000-6000-0000         873-7916216       Open PO for Various Supplies       63-0000-0-6300-001-0000-6000-0000         873-7916216       Open PO for Various Supplies       63-0000-0-6300-0000-0000         873-7916216       Open PO for Various Supplies       63-0000-0-0-4300-001-0000-0000         873-7916216       Open PO for Various Supplies       63-0000-0-0-5903-001-0000-0000         870005       Sorted by Check Number, Inv #, Include Address=No, (Org = 46, Source = N,	112-0726775-3049063	Open PO for Vario	ous Supplies	63-0000-0-4300	- 001- 0000- 6000- 0000	16.33
305-7416247       Open PO for Various Supplies       63-0000-0-4300-001-0000-6000-0000         305-7416       Open PO for Various Supplies       63-0000-0-4300-001-0000-6000-0000         305-741A       Open PO for Various Supplies       63-0000-0-4300-001-0000-6000-0000         873-7916216       Open PO for Various Supplies       63-0000-0-4300-001-0000-6000-0000         873-7916216       Open PO for Various Supplies       63-0000-0-4300-001-0000-6000-0000         873-7916216       Open PO for Various Supplies       63-0000-0-5903-001-0000-6000-0000         B73-7916216       Open PO for Various Supplies       63-0000-0-5903-001-0000-6000-0000         B74005       For Annaly       63-0000-0-5903-001-0000-6000-0000         B75005       B3-0000-0-5903-001-0000-6000-0000       63-0000-0000         Broting Check Number, Inv #, Include Address=No, (Org = 46, Source = N, Payment Method = N, Starting Check Date = 12/8/2022, Summary? = Y, Sort/Group 1 = 1, Sort/Group 2 = )       Eding Check Date = 12/8/2022, Summary? = Y, Sort/Group 1 = 1, Sort/Group 2 = )	112-2889249-1505859	Open PO for Vario	ous Supplies	63-0000-0-4300	- 001- 0000- 6000- 0000	375.26
305-741A       Open PO for Various Supplies       63-0000-0-4300-001-0000-6000-0000         577-8397000       Open PO for Various Supplies       63-0000-0-4300-001-0000-6000-0000         873-7916216       Open PO for Various Supplies       63-0000-0-4300-001-0000-6000-0000         873-7916216       Open PO for Various Supplies       63-0000-0-4300-001-0000-6000-0000         873-7916216       Open PO for Various Supplies       63-0000-0-5903-001-0000-6000-0000         873-791621       Folding Check Number, Inv #, Include Address=No, (Org = 46, Source = N, Payment Method = N, Starting Check Date = 12/8/2022, Summary? = Y, Sort/Group 1 = 1, Sort/Group 2 = )         Finding Check Date = 12/8/2022, Summary? = Y, Sort/Group 1 = 1, Sort/Group 2 = )       ESCAPE	112-3799305-7416247	Open PO for Vario	ous Supplies	63-0000-0-4300	- 001- 0000- 6000- 0000	6.25
577-8397000       Open PO for Various Supplies       63-0000-0-4300-0010       6000-0000         873-7916216       Open PO for Various Supplies       63-0000-0-4300-0010       6000-0000         873-7916216       Open PO for Various Supplies       63-0000-0-4300-0010       6000-0000         873-7916216       Open PO for Various Supplies       63-0000-0-01000-6000-0000       6000-0000         Phone Services       63-0000-0-5903-001-0000-6000-0000       6000-0000       63-0000-6000-0000         Sorted by Check Number, Inv #, Include Address=No, (Org = 46, Source = N, Payment Method = N, Starting Check Date = 12/8/2022, Summary? = Y, Sort/Group 1 = 1, Sort/Group 2 = )       Ending Check Date = 12/8/2022, Summary? = Y, Sort/Group 1 = 1, Sort/Group 2 = )	112-3799305-741A	Open PO for Vario	ous Supplies	63-0000-0-4300	- 001- 0000- 6000- 0000	11.98
B73-7916216       Open PO for Various Supplies       63-0000-0-4300-0010       6000-0000         IKANODSL       63-0000-0-5903-001-0000-6000-0000         Phone Services       63-0000-0-5903-001-0000-6000-0000         Sorted by Check Number, Inv #, Include Address=No, (Org = 46, Source = N, Pay To = N, Starting Check Date = 12/8/2022, Summary? = Y, Sort/Group 1 = 1, Sort/Group 2 = )       Ending Check Date = 12/8/2022, Summary? = Y, Sort/Group 1 = 1, Sort/Group 2 = )	112-8469577-8397000	Open PO for Varid	ous Supplies	63-0000-0-4300	- 001- 0000- 6000- 0000	755.11
IKANODSL       63-0000-0-5903-001-0000         Phone Services       63-0000-0-5903-001-0000-6000-0000         Sorted by Check Number, Inv #, Include Address=No, (Org = 46, Source = N, Pay To = N, Payment Method = N, Starting Check Date = 12/8/2022, Summary? = Y, Sort/Group 1 = 1, Sort/Group 2 = )	112-9973873-7916216	Open PO for Varic	ous Supplies	63-0000-0-4300	- 001- 0000- 6000- 0000	77.16
Phone Services Borted by Check Number, Inv #, Include Address=No, (Org = 46, Source = N, Pay To = N, Payment Method = N, Starting Check Date = 12/8/2022, ESCAPE Ending Check Date = 12/8/2022, Summary? = Y, Sort/Group 1 = 1, Sort/Group 2 = )	13724317	IKANODSL		63-0000-0-5903	- 001- 0000- 6000- 0000	303.83
Sorted by Check Number, Inv #, Include Address=No, (Org = 46, Source = N, Pay To = N, Payment Method = N, Starting Check Date = 12/8/2022, ESCAPE Ending Check Date = 12/8/2022, Summary? = Y, Sort/Group 1 = 1, Sort/Group 2 = )	330574	Phone Services		63-0000-0-5903-	- 001- 0000- 6000- 0000	298.11
		k Number, Inv #, Include	Address=No, (Org =	46, Source = N, Pay To = N, Payment Method = N,		
	Ending Check L	)ate = 12/8/2022, Summa	rry? = Y, Sort/Group	1 = 1, Sort/Group 2 = )		Page 3 of 6

Generated for Tiffany Grant (TGRANT), Jan 9 2023 3:52PM

-
9
4
Ó.
5
<b>a</b> .
14
Ξ.
ă.

Pyrnmitia         Commonti           Permential         Commonti           Descrito         53         00000.0.5 950.001.0000         6000.0000         6000.0000           94657015         55         00000.0.5 950.001.0000         6000.0000         6000.0000         6000.0000           94657015         78ppointe         78ppointe         53.0000.0.5 4300.001.0000         60000.000000         60000.0000         60		
Chrock Amil         443679         63         Chrock Amil         6,433.46         Suma         65-000           446970185         Specialized Services         Specialized Services         53-000         53-000           446970185         Specialized Services         Specialized Services         63-000         63-000           DP23-00110         Hello Direct         Shipping         63-000         63-000         63-000           DP23-00111         DOTZVET         Mello Direct         Shipping         63-000         63-000           DP23-00112         Nake         Table         Caleleria Food and Snack         13-53         53-000           Shipping         Caleleria Food and Snack         Statula         Clasteria         53-00         13-53           4532656         Caleleria Food and Snack         39-262         Statula         13-53           5333656         Caleleria Food and Snack         13-53         13-53         13-53           5346807         Caleleria Food and Snack         13-54         13-53         13-53           5346803         Caleleria Food and Snack         13-54         13-53         13-53           5346803         Caleleria Food and Snack         13-54         13-53         13-53		
446870185         Specialized Services         63-000           DP23-00110         Tilephone Services         63-000           DP23-00113         UDCTZHET         63-000           Strippion         UDCTZHET         63-000           Carleteria Food and Snack         13-531           5359566         Carleteria Food and Snack         13-531           53956302         Carleteria Food and Snack         13-531           53976392         Dhone Sarvices         01-000           055976392         Carleteria Food and Snack         13-531           53976392         Dhone Sarvices         01-000           055976392         Carleteria Food and Snack         13-574           059576392         Dhone Sarvices         01-000           0595778392         Dhone Sarvices         01-000           05976392         Dhone Sarvices         01-000		nued
964         Telephone Services         63-000           PP2-00109         Filipping         63-000           PP2-30110         Hollo Died         53-000           PP2-30111         DOTZNET         Salping           N01076028         Shipping         53-000           PP2-30111         DOTZNET         Walker           N01076028         Cafeteria Food and Snack         53-02           Sanses         Cafeteria Food and Snack         53-03           53753922         Cafeteria Food and Snack         13-53           539866         Cafeteria Food and Snack         13-53           5398763992         Phone Services         01-000           553783992         Phone Services         01-000           0617491         Urnal Cakes         01-00           0617491         Urnal Cakes         01-00           0461740-N         Urnal Cakes         01-00           017431815         Copy Machine Rental         01-00	63-0000-0-5800-001-0000-6000-0000	352.43
DP23-00109         Shipping	63-0000-0-5903-001-0000-6000-0000	412.51
DP23-00110         Helio Direct         63-000         No         83-000         8	63-0000-0-5904-001-0000-6000-0000	39,00
DP23-00111         IDOTZNET         E3-000           NNI076028         Walker         63-000           Check # 74880         13         Check Ami         859.82         Status         13-531           5726076         Cafeteria Food and Snack         13-531         533         533           5726076         Cafeteria Food and Snack         859.82         Status         13-531           5726076         Cafeteria Food and Snack         13-531         13-531           5395650         Cafeteria Food and Snack         13-531         13-531           5395650         Cafeteria Food and Snack         13-531         13-531           53956302         Cafeteria Food and Snack         13-531         13-531           53956302         Cafeteria Food and Snack         13-531         13-531           53956302         Cafeteria Food and Snack         13-540         13-531           5395783992         Phone Services         01-000         01-000           663070         Unceck # 74882         01         00-000           0         Unceck # 74882         01         01-000           0         Unceck # 74883         01         01-000           0         Unceck # 74883         01         0	63-0000-0-4300-001-0000-6000-0000	1,744.67
INOTOTEQB         Walker         63-000           Check # 74880         13         Check Amil         859.32         Status         Cleared           5726076         Cafeteria Food and Snack         13-531         533	63-0000-0-5800-001-0000-6000-0000	300.00
Check # 74980         13         Check Aml         859.82         Status         Cleared           458265         Cafeteria Food and Snack         13-531         13-531           572006         Cafeteria Food and Snack         13-531           572076         Cafeteria Food and Snack         13-531           5938566         Cafeteria Food and Snack         13-531           593983992         Phone Services         01-000           0meck # 74881         01         Unnal Cakes         01-000           0451740-N         Unnal Cakes         5,240.40         Status         6,3-000           0451740-N         Unnal Cakes         01-000         01-800         6,3-000         01-800           0461749181         Copy Machine Rental         017491815         01-000         01-800         01-000           017491815         Copy Machine Rental         017491816         01-000         01-800         01-000           017491815         Copy Machine Rental         01749182         01-800         01-000         01-800	63-0000-0-4300-001-0000-6000-0000	1,414.82
4582625         Cafeteria Food and Snack         13-531           5726076         Cafeteria Food and Snack         13-531           5726076         Cafeteria Food and Snack         13-531           5938565         Cafeteria Food and Snack         13-531           5949830         Cafeteria Food and Snack         13-531           59539783982         Phone Services         01-000           6760         Unnal Cakes         01-000           Check # 748882         01         Unnal Cakes           01749181         Unnal Cakes         Check Amt         2,111.73           01749181         Copy Machine Rental         01-000		
5726076         Cateteria Food and Snack         13-531           5338565         Cateteria Food and Snack         13-531           5949830         Cateteria Food and Snack         13-532           5639763992         Phone Services         01-000           6539763992         Phone Services         01-000           6639763992         Phone Services         01-000           7000         Unmai Cakes         01-000           67-001         Unmai Cakes         01-000           7431815         Copy Machine Rental         01-000           017431816         Copy Machine Rental         01-000           017431817         Copy Machine Rental         01-000           017431816         Copy Machine Rental         01-000           0174318	13-5310-0-4700-001-0000-3700-0000	70.07
533566         Cafeteria Food and Snack         13-531           5393763         Cafeteria Food and Snack         13-531           549830         Cafeteria Food and Snack         13-531           55397392         Phone Services         101-000           953376392         Phone Services         01-000           953378392         Phone Services         01-000           95337392         Phone Services         01-000           95397.01         Unital Cakes         01-000           0461740-IN         Unital Cakes         01-000           0461740-IN         Unital Cakes         01-000           01749181         Copy Machine Rental         01-000           017491815         Copy Machine Rental         01-000           017491816         Copy Machine Rental         01-000           017491820 <t< td=""><td>13-5310-0-4700-001-0000-3700-0000</td><td>813.19</td></t<>	13-5310-0-4700-001-0000-3700-0000	813.19
5938566         Cateteria Food and Snack         13-531           5948300         Cateteria Food and Snack         392.62         Status Cleared           9539783992         Phone Services         01-000           0461740-IN         Urinal Cakes         01-000           0461740-IN         Urinal Cakes         01-000           0Heck # 748883         63         01-000           0Heck # 748883         63         01-000           0Heck # 748883         63         01-000           0Heck # 748884         01         01-000           017491815         Copy Machine Rental         01-000           017491816         Copy Machine Rental         01-000           017491816         Copy Machine Rental         01-000           017491816         Copy Machine Rental         01-000           01749182         Copy Machine Rental         01-000           01749182         Copy Machine Rental         01-000           01749182         Copy Machine Rental         01-000           01749182 </td <td>13-5310-0-4700-001-0000-3700-8634</td> <td>128.78</td>	13-5310-0-4700-001-0000-3700-8634	128.78
5949830         Cafeteria Food and Snack         13-531           Dreck # 74881         63         Oneok Amt         392.62         Status Cleared           9533783992         Phone Services         Oneok Amt         392.62         Status Cleared           9533783992         Phone Services         01-000         01-000         01-000           9533783992         Phone Services         01-000         01-000         01-000           Check # 748883         01         Urinal Cakes         01-000         01-000           Check # 748883         63         Oneok Amt         5,240.40         Status Cleared         01-000           Orteck # 748883         63         Urinal Cakes         Check Amt         2,111.73         Status Cleared         01-000           Orteck # 748883         63         Copy Machine Rental         01-000         01-000         01-000         01-000           Orteck # 748883         63         Copy Machine Rental         01-000         01-000         01-000           017491815         Copy Machine Rental         01-000         01-000         01-000           017491816         Copy Machine Rental         01-000         01-000         01-000           017491819         Copy Machine Rental	13- 5310- 0- 4700- 001- 0000- 3700- 0000	97.22-
Sheck # 74881         63         Check Amt         392.62         Status         Cleared           9539783392         Phone Services         01-000         01-815         63-000           9539783392         Phone Services         01-000         63-000         01-815         63-000           9539783392         Phone Services         01-000         01-817         63-000         01-815         63-000           Oheck # 74882         01         Unnal Cakes         Check Amt         1,397,01         Status         Cleared           Oheck # 74883         01         Unnal Cakes         Check Amt         1,397,01         Status         Cleared           11-28-22         Support Services         Check Amt         2,111.73         Status         Cleared           01749181         Copy Machine Rental         01-000         01-000         01-000         01-000           01749181         Copy Machine Rental         011749181         01-000         01-000         01-000           01749181         Copy Machine Rental         01749181         01-000         01-000         01-000           01749181         Copy Machine Rental         01749181         01-000         01-000         01-000           017491812 <td< td=""><td>13-5310-0-4700-001-0000-3700-0000</td><td>55.00-</td></td<>	13-5310-0-4700-001-0000-3700-0000	55.00-
9539783992         Phone Services         01-000           9539783992         Phone Services         01-000           Check # 74882         01         01-000           0461740-IN         Unnal Cakes         01-000           017491815         Copy Machine Rental         01-000           017491815         Copy Machine Rental         01-000           017491816         Copy Machine Rental         01-000           017491817         Copy Machine Rental         01-000           017491816         Copy Machine Rental         01-000           017491817         Copy Machine Rental         01-000           017491817         Copy Machine Rental         01-000           017491816         Copy Machine Rental         01-000           017491817         Copy Machine Rental         01-000           017491816         Copy Machine Rental         01-000           017491816         Copy Machine Rental         01-000           017491820         Copy Machine Rental		
01- 815         01- 815         63-000           Check # 78882         01         Urinal Cakes         01- 000           0461740-IN         Urinal Cakes         01- 000         01- 000           0461740-IN         Urinal Cakes         01- 000         01- 000           0461740-IN         Urinal Cakes         01- 000         01- 000           07eck # 74883         63         O heck Amt         5,240.40         Status Cleared           11-28-22         Support Services         63- 000         01- 000           017491815         Copy Machine Rental         01- 000         01- 000           017491816         Copy Machine Rental         01- 000         01- 000           017491816         Copy Machine Rental         01- 000         01- 000           017491816         Copy Machine Rental         01- 000         01- 000           01749182         Copy Machine Rental         01- 000	01-0000-0-5902-001-0000-7150-0000	155.44
Check # 74882         01         Check Amt         1,397.01         Status         63-000           0461740-IN         Urtnal Cakes         01-000	01-8150-0-5902-001-0000-8110-0000	46.94
Check #         74882         01         Check Amt         1,397,01         Status         Cleared           0461740-IN         Uninal Cakes         01         001         011         011         000         001         001         000         001         001         000         001         001         000         001         001         000	63-0000-0-5902-001-0000-6000-0000	190.24
Od61740-IN         Urinal Cakes         01-000           Oheck # 74883         63         Check Amt         5,240.40         Status Cleared           11-28-22         Support Services         65-000         65-000           Check # 74884         01         Check Amt         5,240.40         Status Cleared           11-28-22         Support Services         65-000         65-000           Check # 74884         01         Copy Machine Rental         01-000           017491815         Copy Machine Rental         01-000           017491815         Copy Machine Rental         01-000           01749181         Copy Machine Rental         01-000           01749181         Copy Machine Rental         01-000           01749182         Copy Machine Rental		
Check # 74883         63         Check Amt         5,240.40         Status         Cleared           11-28-22         Support Services         63 - 000         <	01-0000-0-4300-001-0000-8200-0000	1,397.01
11-28-22         Support Services         63-000           (Theck # 748884         01         Check Amt         2,111.73         Status         Cleared           017491815         Copy Machine Rental         01-000         01-000         01-000           017491816         Copy Machine Rental         01-000         01-000         01-000           017491817         Copy Machine Rental         01-000         01-000         01-000           017491817         Copy Machine Rental         01-000         01-000         01-000           017491818         Copy Machine Rental         01-000         01-000         01-000           017491820         Copy Machine Rental         01-000         01-000         01-000           017491821         Copy Machine Rental         01-000         01-000         01-000           017491822         Copy Machine Rental         01-000         01-000         01-000           012966-IN         012966-IN		
Check # 748884         01         Check Amt         2,11.73         Status         Cleared           017491815         Copy Machine Rental         01-000	63-0000-0-5800-001-0000-6000-0000	5,240.40
017491815         Copy Machine Rental         01-000           017491815         Copy Machine Rental         01-000           017491816         Copy Machine Rental         01-000           017491817         Copy Machine Rental         01-000           017491817         Copy Machine Rental         01-000           017491817         Copy Machine Rental         01-000           017491819         Copy Machine Rental         01-000           017491820         Copy Machine Rental         01-000           017491821         Copy Machine Rental         01-000           017491821         Copy Machine Rental         01-000           017491821         Copy Machine Rental         01-000           017491822         Copy Machine Rental         01-000           017491821         Copy Machine Rental         01-000           017491822         Copy Machine Rental         01-000		
017491816         Copy Machine Rental         01-000           017491817         Copy Machine Rental         01-000           017491818         Copy Machine Rental         01-000           017491819         Copy Machine Rental         01-000           017491819         Copy Machine Rental         01-000           017491819         Copy Machine Rental         01-000           017491820         Copy Machine Rental         01-000           017491821         Copy Machine Rental         01-000           017491821         Copy Machine Rental         01-000           017491822         Copy Machine Rental         01-000           017491823         Copy Machine Rental         01-000           019000022         01         01         01-000	01-0000-0-5600-155-0000-2700-0000	162.50
017491817         Copy Machine Rental         01-000           017491818         Copy Machine Rental         01-000           017491819         Copy Machine Rental         01-000           017491820         Copy Machine Rental         01-000           017491821         Copy Machine Rental         01-000           017491822         Copy Machine Rental         01-000           1017491822         Check # VCH-00000022         01           10192966-IN         Diesel and Regular Fuel for Vehicles and Heating         01-010           0193055-IN         Diesel and Regular Fuel for Vehicles and Heating         01-010           0193055-IN         Diesel and Regular Fuel for Vehicles and Heating         01-010           0193055-	01-0000-0-5600-220-0000-2420-0000	251.39
017491818         Copy Machine Rental         01-000           017491819         Copy Machine Rental         01-000           017491820         Copy Machine Rental         01-000           017491821         Copy Machine Rental         01-000           017491821         Copy Machine Rental         01-000           017491822         Copy Machine Rental         01-000           * Break in sequence         Check Ant         16,905.98         Status           * Break in sequence         0192966-IN         01         010           • Diesel and Regular Fuel for Vehicles and Heating         01         01           0193055-IN         Diesel and Regular Fuel for Vehicles and Heating         01         01           0193055-IN         Diesel and Regular Fuel for Vehicles and Heating         01         01           0193055-IN         Diesel and Regular Fuel for Vehicles and Heating         01         01           0193055-IN         Diesel and Regular Fuel for Vehicles and Heating         01	01-0000-0-5600-150-0000-2420-0000	179.62
017491819         Copy Machine Rental         01-000           017491820         Copy Machine Rental         01-000           017491821         Copy Machine Rental         01-000           017491822         Copy Machine Rental         01-000           * Break in sequence         Copy Machine Rental         01-000           * Break in sequence         010000022         01           0192966-IN         Diesel and Regular Fuel for Vehicles and Heating         01-014           0193055-IN         Diesel and Regular Fuel for Vehicles and Heating         01-0174           0193055-IN         Diesel and Regular Fuel for Vehicles and Heating         01-0174           0193055-IN         Diesel and Regular Fuel for Vehicles and Heating         01-0174           0193055-IN         Diesel and Regular Fuel for Vehicles and Heating         01-0174           0193055-IN         Diesel and Regular Fuel for Vehicles and Heating         01-0174           0193055-IN <td>01-0000-0-5600-001-0000-7200-0000</td> <td>259.76</td>	01-0000-0-5600-001-0000-7200-0000	259.76
017491820 Copy Machine Rental 01-000 017491821 Copy Machine Rental 01-000 017491822 Copy Machine Rental 01-000 * Break in sequence 01-000 * Break in sequence 01-000 * Break in sequence 01-000 0192966-IN 0192055-IN 0192055-IN 019205.98 Status Printed 01-074 0193055-IN Diesel and Regular Fuel for Vehicles and Heating 01-0174 0193055-IN Diesel and Regular Fuel for Vehicles and Heating 01-0174 0193055-IN Diesel and Regular Fuel for Vehicles and Heating 01-0174 0193055-IN Diesel and Regular Fuel for Vehicles and Heating 01-0174 0193055-IN Diesel and Regular Fuel for Vehicles and Heating 01-0174 0193055-IN Diesel and Regular Fuel for Vehicles and Heating 01-0174 0193055-IN Diesel and Regular Fuel for Vehicles and Heating 01-0174 0193055-IN Diesel and Regular Fuel for Vehicles and Heating 01-0174 0193055-IN Diesel and Regular Fuel for Vehicles and Heating 01-0174 0193055-IN Diesel and Regular Fuel for Vehicles and Heating 01-0174 0193055-IN Diesel and Regular Fuel for Vehicles and Heating 01-0174 0193055-IN Diesel and Regular Fuel for Vehicles and Heating 01-0174 01-0174 VCH-0000023 68 01-01720 01-0174 11-28-22 Dental Clairns 11/27/22 68 000	01-0000-0-5600-150-0000-2700-0000	320.99
017491821         Copy Machine Rental         01-000           017491822         Copy Machine Rental         01-000           * Break in sequence         01-000         01-000           * Break in sequence         01-000         01-000           • Unitset in sequence         01-000         01-000           • Orleck # VCH-0000022         01         01-074           0192966-IN         Diesel and Regular Fuel for Vehicles and Heating         01-074           0193055-IN         Diesel and Regular Fuel for Vehicles and Heating         01-074           0193055-IN         Diesel and Regular Fuel for Vehicles and Heating         01-074           0193055-IN         Diesel and Regular Fuel for Vehicles and Heating         01-074           0193055-IN         Diesel and Regular Fuel for Vehicles and Heating         01-074           0193055-IN         Diesel and Regular Fuel for Vehicles and Heating         01-074           0193055-IN         Diesel and Regular Fuel for Vehicles and Heating         01-074           0193055-IN         Diesel and Regular Fuel for Vehicles and Heating         01-074           0193055-IN         Diesel and Regular Fuel for Vehicles and Heating         01-074           0193055-IN         Diesel and Regular Fuel for Vehicles and Heating         01-074           0193055-IN	01-0000-0-5600-220-0000-2700-0000	829.03
017491822         Copy Machine Rental         01-000           * Break in sequence         *         *         01-075         01-075           * Break in sequence         *         *         01-075         01-075           * Break in sequence         *         *         01-075         01-075           * Check # VCH-0000022         01         01         01-076         01-076           0192966-IN         Diesel and Regular Fuel for Vehicles and Heating         01-076         01-076           0193055-IN         Diesel and Regular Fuel for Vehicles and Heating         01-076         01-076           0193055-IN         Diesel and Regular Fuel for Vehicles and Heating         01-076         01-076           0193055-IN         Diesel and Regular Fuel for Vehicles and Heating         01-076         01-076           0193051-IN         Diesel and Regular Fuel for Vehicles and Heating         01-076         01-076           0193051-IN         Diesel and Regular Fuel for Vehicles and Heating         01-076         01-076           0193051-IN         Diesel and Regular Fuel for Vehicles and Heating         01-076         01-076           01-02000023         68         Diesel and Check Amt         5,538.02         Status         68-000           01-28-22         Dental Clai	01-0000-0-5600-246-0000-2700-0000	53.49
* Break in sequence Check # VCH-0000022 01 Check Ant. 16,905.98 Status Printed 0192966-IN Diesel and Regular Fuel for Vehicles and Heating 01- 074 0193055-IN Diesel and Regular Fuel for Vehicles and Heating 01- 074 0193619-IN Diesel and Regular Fuel for Vehicles and Heating 01- 074 Check # VCH-0000023 68 Check Amt 5,538.02 Status Printed 11-28-22 Dental Claims 11/27/22 68-000 Check Antroce IN Antroce IN Antroce IN Antroce IN Davred IN Davred	01-0000-0-5600-221-0000-2700-0000	54,95
Check #     VCH-0000022     01     01     05.98     Status     Printed       0192966-IN     Diesel and Regular Fuel for Vehicles and Heating     01-074     01-074       0193055-IN     Diesel and Regular Fuel for Vehicles and Heating     01-074     01-074       0193055-IN     Diesel and Regular Fuel for Vehicles and Heating     01-074       0193057-IN     Diesel and Regular Fuel for Vehicles and Heating     01-074       0193057-IN     Diesel and Regular Fuel for Vehicles and Heating     01-074       0193619-IN     Diesel and Regular Fuel for Vehicles and Heating     01-074       0193619-IN     Diesel and Regular Fuel for Vehicles and Heating     01-074       0193619-IN     Diesel and Regular Fuel for Vehicles and Heating     01-074       0193619-IN     Diesel and Regular Fuel for Vehicles and Heating     01-074       0193619-IN     Diesel and Regular Fuel for Vehicles and Heating     01-074       01-02000023     68     Check Amt     5,538.02     Status Printed       11-28-22     Dental Claims 11/27/22     68-000     68-000		
0192966-IN     Diesel and Regular Fuel for Vehicles and Heating     01-074       0193055-IN     Diesel and Regular Fuel for Vehicles and Heating     01-110       0193059-IN     Diesel and Regular Fuel for Vehicles and Heating     01-074       0193619-IN     Diesel and Regular Fuel for Vehicles and Heating     01-074       0193619-IN     Diesel and Regular Fuel for Vehicles and Heating     01-074       0193619-IN     Diesel and Regular Fuel for Vehicles and Heating     01-074       0193619-IN     Diesel and Regular Fuel for Vehicles and Heating     01-074       0193619-IN     Diesel and Regular Fuel for Vehicles and Heating     01-074       0193619-IN     Diesel and Regular Fuel for Vehicles and Heating     01-074       0193619-IN     Diesel and Regular Fuel for Vehicles and Heating     01-074       0193619-IN     Diesel and Regular Fuel for Vehicles and Heating     01-074       0193619-IN     Diesel and Regular Fuel for Vehicles and Heating     01-074       0193619-IN     Diesel and Regular Fuel for Vehicles and Heating     01-074       01928210000023     68     Dental Claims 11/27/22     68-000	Itus Printed NICK BARBIERI TRUCKING, LLC (RWCOAS/2)	
0193055-IN     Diesel and Regular Fuel for Vehicles and Heating     01- 110       0193619-IN     Diesel and Regular Fuel for Vehicles and Heating     01- 074       0193619-IN     Diesel and Regular Fuel for Vehicles and Heating     01- 074       01-074     UCH-00000023     68     01- 074       01-28-22     Dental Claims 11/27/22     68- 000	01-0740-0-4361-001-0000-3600-0000	9,098.49
0193619-IN         Diesel and Regular Fuel for Vehicles and Heating         01-074           Check # VCH-0000023         68         Check Amt         5,538.02         Status         Printed           11-28-22         Dental Claims 11/27/22         68-000         68-000         Check Number Inu # Include AddresseNo (One = 46 Source = N Pav To = N Pavment         Davment	01-1100-0-5520-220-0000-8200-0000	6,703.71
Check #         VCH-0000023         68         Check Amt         5,538.02         Status         Printed           11-28-22         Dental Claims 11/27/22         68-000         68-000         68-000	01-0740-0-4361-001-0000-3600-0000	1,103.78
	68- 0000- 0- 5800- 000- 0000- 6000- 0000	826.00
	To = N, Payment Method = N, Starting Check Date = 12/8/2022,	ESCAPE ONLINE
		ъ.

Generated for Tiffany Grant (TGRANT), Jan 9 2023 3:52PM

Check #       VCH-0000023       68       Check Amt         12-4-22       Dental Claims       Check Amt         Check #       VCH-0000024       21       Check Amt         43949       HS Bond Project       39         Number of Items       39       1000000000000000000000000000000000000	5,53 90 01-4100 01-4300 01-4301 01-5510 01-5600 01-5600 01-5600 01-5600 01-5600 01-5600	8.02     Status     Printed     REDWOOD HEA       68-0000-0-5800-000-0       11.50     Status     Printed     RINCON CONSU       11.50     Status     Printed     RINCON CONSU       11.50     Status     Printed     RINCON CONSU       11.51     Totals for Register 000241       -OBJ     Expense Summary / Register 000241       112.23     3,169.50       10,202.27     93.13       93.13     3,590.56       6,703.71     2,111.73       30,930.75     15.00	Red         REDWOOD HEALTH SERVICES (RWHEAL/1) - continued           68-0000-0-5800-000-6000-0000         6000-0000           6d         RINCON CONSULTANTS INC. (RINCOC/1)           21-9010-0-5800-150-0000-8500-9911         6000-000241           6r         Register 000241           2.23         9.50           8.50         3.13           0.56         3.13           0.56         3.13           0.56         3.13           0.56         3.13           0.56         3.13           0.56         3.13           0.56         3.13           0.56         3.13           0.56         3.13           0.56         3.13           0.56         3.71	A,712.02 901.50
2 Dental Claims VCH-0000024 21 HS Bond Project Number of Items 39	90 206,21 206,21 2023 FUND 01-4100 01-4300 01-4300 01-4300 01-4300 01-5510 01-5500 01-5600 01-5600 01-5600	68- 0000 21- 9010 21- 9010 70tals for Registe 112.23 3,169.50 10,202.27 93.13 3,590.56 6,703.71 2,111.73 30,930.75 15.00	0- 5800- 000- 6000- 6000- 0000 RINCON CONSULTANTS INC. (RINCOC/1) 0- 5800- 150- 0000- 8500- 9911 r 000241 Register 000241	901.50
VCH-0000024 21 HS Bond Project Number of Items 39	90 206,21 206,21 2023 FUND 01-4100 01-4300 01-4300 01-4300 01-4300 01-5500 01-5600 01-5600 01-5600 01-5600	status Printed 21-9010 Totals for Registe 112:23 3,169.50 10,202.27 93.13 3,590.56 6,703.71 2,111.73 30,930.75 15.00	RINCON CONSULTANTS INC. (RINCOC/1) 0- 5800- 150- 0000- 8500- 9911 r 000241 Register 000241	901.50
Number of Items	206,216.17 2023 FUND-OBJ E 01-4100 01-4100 01-4301 01-5410 01-5520 01-5600 01-5600 01-5600	21- 9010 Totals for Registe Stpense Summary / 112.23 3,169.50 10,202.27 93.13 3,590.56 6,703.71 2,111.73 30,930.75 15.00	0- 5800- 150- 0000- 8500- 9911 r 000241 Register 000241	901.50
	206,216.17 2023 FUND-OBJ E 01-4100 01-4300 01-5200 01-5510 01-5500 01-5600 01-5600 01-5800	Totals for Registe 2.23 3,169.50 10,202.27 93.13 3,590.56 6,703.71 2,111.73 30,930.75 15.00	r 000241 Register 000241	
	<b>2023 FUND-OBJ E</b> 01-4100 01-4300 01-5200 01-5510 01-5520 01-5600 01-5600	Spense Summary / 112.23 3,169.50 10,202.27 93.13 3,590.56 6,703.71 2,111.73 30,930.75 15.00	Register 000241	
	01-4100 01-4300 01-5200 01-5510 01-5600 01-5800	112.23 3,169.50 10,202.27 93.13 3,590.56 6,703.71 2,111.73 30,930.75 15.00		
	01-4300 01-5361 01-5510 01-5520 01-5600 01-5800	3,169.50 10,202.27 93.13 3,590.56 6,703.71 2,111.73 30,930.75 15.00		
	01-4361 01-5510 01-5510 01-5600 01-5800	10,202.27 93.13 3,590.56 6,703.71 2,111.73 30,930.75 15.00		
	01-5200 01-5510 01-5520 01-5600	93.13 3,590.56 6,703.71 2,111.73 30,930.75 15.00		
	01-5510 01-5520 01-5600 01-5800	3,590.56 6,703.71 2,111.73 30,930.75 15.00		
	01-5520 01-5600 01-5800	6,703.71 2,111.73 30,930.75 15.00		
	01-5600 01-5800	2,111.73 30,930.75 15.00		
	01-5800	30,930.75 15.00		
		15.00		
	01-5812			
	01-5813	120.00		
	01-5902	202.38		
	01-6170	9,192.02		
	01-9110		66,443.28-	
	Totals for Fund 01	66,443.28	66,443.28-	
	12-5200	300.00		
	12-5510	433,66		
	12-5800	306.50		
	12-5904	21.90		
	12-9110*		1,062.06-	
	Totals for Fund 12	1,062.06	1,062.06-	
	13-4700	3,235,83		
	13-9110*		3,235.83-	
	Totals for Fund 13	3,235.83	3,235.83-	
	21-5800	7,401.50		
	21-9110		7,401.50-	
	Totals for Fund 21	7,401.50	7,401.50-	
	63-4300	4,751.38		

**Check Register with Accounts** 

ReqPay04b

046 - Mendocino Unified School District

Generated for Tiffany Grant (TGRANT), Jan 9 2023 3:52PM

Check Register with Accounts	Bank Account COUNTY - AP Checks	2023 FUND-OBJ Expense Summary / Register 000241 (continued)	190.50	6,119.21	30,00	257.62	1,014.45	39.00	12,378.98-	23.18-	12,402.16 12,402.16-	5,538,02	5,538.02-	5,538.02 5,538.02-	110,156.50-	110,156.50	110,156.50 110,156.50-	
RegPay04b	Register 000241 - Fund/Obj Expense Summary	2023 FUND-OBJ Exp	63-5500	63-5800	63-5814	63-5902	63-5903	63-5904	63-9110*	63-9550*	Totals for Fund 63	68-5800	68-9110*	Totals for Fund 68	76-9110*	76-9514	Totals for Fund 76	

٦

206,216.17-Credit Net change to Cash 9110

\* denotes System Generated entry

046 - Mendocino Unified School District

Page 6 of 6 ESCAPE ONLINE

Generated for Tiffany Grant (TGRANT), Jan 9 2023 3:52PM

Selection Sorted by Check Number, Inv #, Include Address=No, (Org = 46, Source = N, Pay To = N, Payment Method = N, Starting Check Date = 12/8/2022, Ending Check Date = 12/8/2022, Summary? = Y, Sort/Group 1 = 1, Sort/Group 2 = )

Check # 749541 63 DP23-00124 63 Check # 749542 01 DP23-00121 01 DP23-00121 01 EP23-00132 EP23-00132 EP23-00134 13 EP23-00134 13 Check # 749544 13	Check Amt 72.8 Refund of Email Services 55.0 Check Amt 55.0 TB Testing, Fingerprinting Check Amt 718.7 Custodial Mileage Aug., Sept. Elk, Albion, Comptche October Custodial Mileage, Elk, Comptche, Albion	72.85 Status Printed HOPEH 63-0000-0-5800		
	Refund of Ernail Services Check Arnt TB Testing, Fingerprinting Check Arnt Custodial Mileage Aug., Sept. Elk, Albion October Custodial Mileage, Elk, Comptch	63-0000-(	HOPE HIRST (HOPE HIRST - Payee)	
	Check Amt TB Testing, Fingerprinting Check Amt Custodial Mileage Aug., Sept. Elk, Albion October Custodial Mileage, Elk, Comptch		63-0000-0-5800-001-0000-6000-0000	72.85
	TB Testing, Fingerprinting Check Amt Custodial Mileage Aug., Sept. Elk, Albion October Custodial Mileage, Elk, Comptch	55.00 Status Printed WYATT	WYATT WELLS (WYATT WELLS - Payee)	
	Check Arnt Custodial Mileage Aug., Sept. Elk, Albion October Custodial Mileage, Elk, Comptch	01-0000-0-5812 01-0000-0-5814	01- 0000- 0- 5812- 001- 0000- 7200- 0000 01- 0000- 0- 5814- 001- 0000- 7200- 0000	25.00
	Custodial Mileage Aug., Sept. Elk, Albion October Custodial Mileage, Elk, Comptch	718.75 Status Cleared MUELLI	MUELLER, BARBARA L (000150 - Emp)	
	October Custodial Mileage, Elk, Comptch		01-0000-0-5200-001-0000-8200-0000	257.50
			01-0000-0-5200-001-0000-8200-0000	357.50
	November Custodial Mileage, Elk, Albion, Comptche	Control Older	01-0000-0-5200-001-0000-8200-0000	103.75
740646	Food for Cafeteria		reue, brave (vuot/3 - Emp) 13 - 5310- 0 - 4700- 001- 0000- 3700- 0000	217.32
	Check Amt	74.00 Status Printed SAUND	SAUNDERS, JENNIFER S (001473 - Emp)	
EP23-00135	Travel to Pescadero Tournament	01-0000-0-5200	01-0000-0-5200-150-1110-4200-0000	74.00
Check # 749546 01	Check Amt	800.00 Status Printed ACSA (	ACSA (00ACSA/1)	
INV24476	ACSA 2023 Superintendent's Symposium		01-0000-0-5200-001-0000-7150-0000	800.00
Check # 749547 01	Check Amt	280.00 Status Cleared	ALPHA ANALYTICAL LABS INC (ALPHAA/I)	
2122376-MENUSD	Open P.O. Water Testing	01-8150-0-5800	01-8150-0-5800-001-0000-8110-2096	220.00
2122331-141-14225	Check Amt	01-0130-0-3000 1140 53 Chaine Classed ATET //	01-0130-0-3000-240-0000-0110-2030	00.00
				13 000
C 1000001		2023 0 0000 10	11- NUVV- V- 58U3- VUI- VUVV- /2VV- VVVA	40.077 CC CCC
		01-0000-0-5803 01-0000-0-503	UI+ UUUU+ U+ 33U3+ 13U+ UUUU+ 27U0+ UUUU A1+ AAAA. A. 50A3- 155. 31AA- 37AA. AAAA	25.26
		01-0000-0-5903	01-0000-0-5903-220-0000-2700-0000	299.54
		01-0000-0-5903	01-0000-0-5903-221-0000-2700-0000	78.25
		01-0000-0-5903	01-0000-0-5903-246-0000-2700-0000	101.25
		01-0740-0-5903	01-0740-0-5903-001-0000-3600-0000	26.35
		12-6105-0-5903	12-6105-0-5903-222-7110-8200-0000	78.78
19084012	Telephone Services	01-0000-0-5903	01-0000-0-5903-150-0000-2700-0000	26.90
19084013	Telephone Services	01-0000-0-5903	01-0000-0-5903-220-0000-2700-0000	26.35
Check # 749549 63	Check Amt	868.95 Status Cleared COMMIG	commio (commio/1)	
0261961	Phone Services	63-0000-0-5903	63-0000-0-5903-001-0000-6000-0000	868.95
Check # 749550 01	Check Amt	1,594.00 Status Cleared COMMU	COMMUNITY CENTER OF MENDOCINO (COMMUNI)	
DP23-00120	Session 2 Scholarships	01-7425-0-5800	01-7425-0-5800-001-1110-4900-8343	1,594.00
Check # 749551 12	Check Amt	331.64 Status Cleared ELK CO	ELK CO. WATER DISTRICT (ELKCOW/1)	
22916	Water Monitoring, Greenwood	12-6105-0-5530	12-6105-0-5530-222-7110-8200-0000	331.64
Check # 749552 01	Check Amt	1,500.00 Status Cleared FEINER	FEINER, DONNA (DFEINE/1)	

Generated for Tiffany Grant (TGRANT), Jan 9 2023 3:54PM

Page 1 of 8

ESCAPE ONLINE

046 - Mendocino Unified School District

Selection

nool District Gen

Sorted by Check Number, Inv #, Include Address=No, (Org = 46, Source = N, Pay To = N, Payment Method = N, Starting Check Date = 12/15/2022, Ending Check Date = 12/15/2022, Summary? = Y, Sort/Group 1 = 1, Sort/Group 2 = )

ReqPay04b	y04b		Check Register with Accounts	Ø
12/15/2022			Ban	Bank Account COUNTY - AP Checks
Comment				
01 Chec	Check Amt	1,500.00 Status Cleared	FEINER, DONNA (DFEINE/1) - continued	
Water Testing, Treatment		01	01-8150-0-5800-150-0000-8110-2096	300.00
		01	01-8150-0-5800-155-0000-8110-2096	300.00
		01	01-8150-0-5800-220-0000-8110-2096	300.00
		01	01-8150-0-5800-221-0000-8110-2096	350.00
		01	01-8150-0-5800-246-0000-8110-2096	250.00
01 Chec	Check Aml	2,992.61 Status Cleared	I FERRELL GAS (FERREL/I)	
Heating Fuel, Multiple Sites	SS	01	01-1100-0-5520-220-0000-8200-0000	957.75
Heating Fuel		63	63- 0000- 0- 5520- 001- 0000- 6000- 0000	133.25
Heating Fuel, Multiple Sites	S	01	01- 1100- 0- 5520- 150- 0000- 8200- 0000	819.10
Heating Fuel, Multiple Sites	8	01	01-1100-0-5520-150-0000-8200-0000	1,022.51
Heating Fuel		63	63-0000-0-5520-001-0000-6000-0000	60.00
01 Chec	Check Amt	356.59 Status Cleared	FORT BRAGG ADVOCATE-NEWS (FBADVO/3)	
Open PO for Classified Advertising	dvertising	01	01-0000-0-5811-001-0000-7200-0000	356.59
13 Chec	Check Amt	492.55 Status Cleared	HOPPER DAIRY (HOPPER/1)	
Dairy for Cafeteria		13	13-5310-0-4700-001-0000-3700-0000	214.14
Dairy for Cafeteria		13	13-5310-0-4700-001-0000-3700-0000	278.41
Cher	Phock Amt	Canadian and a state of the sta	MENDORINO CITY COMM SEDVIC MCITYCH	

Register 000242 -

**NOVEMBER 2022** 

heck # 749552 Payment Id

heck # 749553

1120992501

1121045630	Heating Fuel	63-0000-0-5520-001-0000-6000-0000	133.25
1121180540	Heating Fuel, Multiple Sites	01-1100-0-5520-150-0000-8200-0000	819.10
2029666029	Heating Fuel, Multiple Sites	01-1100-0-5520-150-0000-8200-0000	1,022.51
RNT9594215	Heating Fuel	63-0000-0-5520-001-0000-6000-0000	60.00
Check # 749554	01 Check Amt	356.59 Status Cleared FORT BRAGG ADVOCATE-NEWS (FBADVO/3)	
1360024	Open PO for Classified Advertising	01-0000-0-5811-001-0000-7200-0000	356.59
Check # 749555	13 Check Amt	492.55 Status Cleared HOPPER DAIRY (HOPPER/1)	
67308762	Dairy for Cafeteria	13-5310-0-4700-001-0000-3700-0000	214.14
67308788	Dairy for Cafeteria	13-5310-0-4700-001-0000-3700-0000	278.41
Check # 749556	01 Check Amt	2,192.52 Status Cleared MENDOCINO CITY COMM. SERV'S (MCITYC/I)	
R10324	Sewer Service	01-0000-0-5530-001-0000-8200-0000	709.92
R10356	Sewer Service	63-0000-0-5530-001-0000-6000-0000	121.44
R10366	Sewer Service	01-0000-0-5530-001-0000-8200-0000	1,021.11
R10370	Sewer Service	01-0000-0-5530-001-0000-8200-0000	95.13
R10396	Sewer Service	01-0000-0-5530-001-0000-8200-0000	244.92
Check # 749557	63 Check Amt	425.00 Status Cleared MERIT NETWORK INC ACCOUNTS RECEIVABLE (MERITN/2)	
278450	Specialized Services	63-0000-0-5800-001-0000-6000-0000	425.00
Check # 749558	01 Check Amt	68.57 Status Cleared NEWEGG BUSINESS INC. (NEWEGG/1)	
1304214712	Video Cables	01-0001-0-4300-001-1110-2420-9011	68.57
Check # 749559	21 Check Amt	10,250.00 Status Cleared PHILIP MORTON INSPECTION (PHILIP/1)	
NOVEMBER 2022	High School Modernization Phase 1	21-9010-0-6200-150-0000-8500-9913	10,250.00
Check # 749560	01 Check Amt	2,295.19 Status Cleared REDWOOD WASTE SOLUTIONS INC (RWWAST/I)	
174663499U039	Garbage Collection	01-0000-0-5540-220-0000-8200-0000	1,822.92
174663500U039	Garbage Collection	01+0000-0-5540-001-0000-8200-0000	382.43
174663510U039	Garbage Collection	01-0000-0-5540-221-0000-8200-0000	89.84
Check # 749561	01 Check Amt	325.30 Status Cleared RHOADS AUTO PARTS INC. (RHOADS/1)	
3140 NOVEMBER 2022	Auto Repair Parts	01-0740-0-4365-001-0000-3600-0000	282.85
		01-8150-0-4300-001-0000-8110-0000	42.45

Generated for Tiffany Grant (TGRANT), Jan 9 2023 3:54PM

046 - Mendocino Unified School District

Sorted by Check Number, Inv #, Include Address=No, (Org = 46, Source = N, Pay To = N, Payment Method = N, Starting Check Date = 12/15/2022, Ending Check Date = 12/15/2022, Summary? = Y, Sort/Group 1 = 1, Sort/Group 2 = } Selection

Page 2 of 8

heck # 749562	6	Check Amt	660.00 Status Cleared	RIO'S WATER SERVICE (RIORUS/2)	
22129-12		Water Testing, Annual	01-8150-	01-8150-0-5800-001-0000-8110-2096 01-8150-0-5800-150-0000-8110-2006	560.00
neck # 749563	5	Check Amt	613.54 Status Cleared	ROSSI BUILDING MATERIALS (ROSSIB/1)	
2211-033385		Wheels for Albion Cafeteria Tables	01-7028-0	01-7028-0-4400-246-0000-3700-0000	52.07
2211-033888		Maintenance Supplies	01-8150-1	01-8150-0-4300-001-0000-8110-0000	452.66
2211-038242		Open PO for Supplies	63-0000-1	63-0000-0-4300-001-0000-6000-0000	93.18
2211-045026		Open PO for Supplies	63-0000-1	63-0000-0-4300-001-0000-6000-0000	15.63
Check # 749564	01	Check Amt	1,250.00 Status Printed	SCHOOL & COLLEGE LEGAL SVCS (SCHAND/1)	
IN23-01040		Legal Services	01-0000-1	01-0000-0-5802-001-0000-7110-0000	1,250.00
Check # 749565	01	Check Amt	9,250.00 Status Printed	SONOMA COUNTY OFFICE OF EDUCAT ION (00SCOE/1)	
IN23-00974		Educator Effectiveness Programs	01-6266-1	01-6266-0-5200-150-1110-1000-0000	1,750.00
			01-6266-1	01-6266-0-5200-150-3800-1000-8168	3,500.00
			01-6266-	01-6266-0-5200-150-3800-1000-8315	500.00
			1000	01-6266-0-5200-220-1110-1000-0000	3,500.00
Check # 749566	12	Check Amt	168.82 Status Cleared	SOLID WASTE OF WILLITS INC (SOLIDW/1)	
05-229943-1 OCT NOV		Waste Disposal at Greenwood	12-6105-	12-6105-0-5540-222-7110-8200-0000	168.82
Cireck # 749567	01	Check Amt	450.00 Status Cleared	SPRING, SARA (SSPRIN/1)	
DP23-00125		Student Services	01-0100-	01.0100.0.5800.001.0000.3900.0102	180.00
DP23-00126		Student Services	01-0100-1	01-0100-0-5800-001-0000-3900-0102	270.00
Check # 749568	0	Check Amt	224.00 Status Cleared	CA DEPT OF JUSTICE (STOFC2/1)	2
621319		Fingerprinting	01-0000-1	01-0000-0-5814-001-0000-7200-0000	224.00
Check # 749569	63	Check Amt	3,075.16 Status Cleared	SUMO FIBER (SUMOFI/1)	
439062		Phone Services	63-0000-1	63-0000-0-5903-001-0000-6000-0000	3,075.16
Check # 749570	13	Check Amt	353.36 Status Cleared	SYSCO FOOD SERVICES OF SF INC (SYSCOF/I)	
431067706		Cafeteria Food	13-5310-	13-5310-0-4700-001-0000-3700-0000	353.36
Check # 749571	0	Check Amt	450.00 Status Cleared	TONK'S TREE SERVICE (TONKST/I)	
10-23-22		Debris Chipping Maintenance Yard	01-8150-0	8150- 0- 5800- 001- 0000- 8110- 0000	450.00
Check # 749572	63	Check Amt	2,306.68 Status Cleared	TPX COMMUNICATIONS (TPXCOM/1)	
164468299-0		Phone Services	63-0000-1	63-0000-0-5903-001-0000-6000-0000	2,306.68
Check # 749573	13	Check Amt	668.57 Status Cleared	UKIAH PAPER SUPPLY INC (UKIAHP/1)	
540457		Paper Products for Cafeteria	13-5310-	13-5310-0-4300-001-0000-3700-0000	668.57
Check # 749574	13	Check Amt	1,242.83 Status Cleared	WILD OAK DAIRY (UNNATU/2)	
015170378-003		Cafeteria Food and Snack	13-5310-	5310-0-4700-001-0000-3700-0000	1,242.83
Check # 749575	01	Check Amt	4,756.82 Status Cleared	US BANK CORPORATE PAYMENT SYS (USBANK/2)	

Generated for Tiffany Grant (TGRANT), Jan 9 2023 3:54PM

Check # 749575 01			
	Check Amt	4,756.82 Status Cleared US BANK CORPORATE PAYMENT SYS (USBANK/2) - continued	- continued
1088561267	Music Software	01-0795-0-5800-150-3800-1000-8167	645.09
114-0138550-9441006	Radio Supplies	01-0794-0-4300-150-3800-1000-8167	29.04
114-0466312-6105807	Classroom Supplies	01-0794-0-4300-150-1110-1000-0000	32,35
114-0479217-9162654	Alternative School Textbooks	01-0795-0-4100-155-1110-1000-0000	35.44
114-0479217-9162654A	Alternative School Textbooks	01-0795-0-4100-155-1110-1000-0000	31,22
114-0720232-2777847	Extra Clothing for Students	01-0001-0-4300-150-1110-3130-1137	76.40
114-1113599-4643404	Office Supplies	01-0794-0-4300-150-0000-2700-0000	32.31
114-2945174-7125842A	Textbooks	01-0794-0-4100-150-1110-1000-0000	98.14
114-2945174-7125842B	Textbooks	01-0794-0-4100-150-1110-1000-0000	74.08
114-2945174-7125842C	Textbooks	01-0794-0-4100-150-1110-1000-0000	32.72
114-5634865-5413800	Face Masks	01-0740-0-4300-001-0600-3600-9987	74.37
114-5855386-6344242	Ink Cartridge	01-0794-0-4300-150-0000-2700-0000	39.90
114-6353959-5467416	Office and Sunrise Supplies	01-0794-0-4200-199-1110-1000-0000	21.56
		01-0794-0-4300-150-0000-2700-0000	10.78
114-6370501-7315454	Office Supplies	01-0794-0-4300-150-0000-2700-0000	45.27
114-6504445-3716259	Classroom Supplies	01-0794-0-4300-150-1110-1000-0000	23.72
114-6578498-3893040	Textbook	01-0794-0-4100-150-1110-1000-0000	17.90
114-7133408-6084240	Classroom Supplies	01-0794-0-4300-150-1110-1000-0000	41,47
114-7745921-7725045	Office Supplies	01-0794-0-4300-150-0000-2700-0000	17.26
114-9654183-9208228A	Woodshop Supplies	01-0794-0-4300-150-3800-1000-8171	43.14
114-9873096-9137806	Office Supplies	01 - 0794 - 0 - 4300 - 150 - 0000 - 2700 - 0000	87.18
123380	Ceramics Supplies	01-0794-0-4300-150-1110-1000-0000	383.50
18332597021094615102	Tidal Subscription	01-0794-0-5800-150-3800-1000-8167	29.99
1FA13703D48421720	Postage	01-0794-0-5904-150-0000-2700-0000	17.05
24E6AF6F-0001	Pear Deck Subscription, Annual	01-0794-0-5800-220-1110-1000-0000	149.99
257313	Read Naturally Subscription	01-0811-0-5800-220-5760-1120-0000	108.70
5467439	Kahoot! Software Subscription	01-0794-0-5800-220-1110-1000-0000	108.00
9PADOA-21	Cleanfeed Subscription	01-0794-0-5800-150-3800-1000-8167	22.00
DP23-00112	Snacks for CEMUS Negotiations	01- 0000- 0- 4300- 001- 0000- 7200- 0000	53.51
DP23-00113	Snacks for MTA Negotiations	01-0000-0-4300-001-0000-7200-0000	79.07
DP23-00114	Survey Monkey Subscription	01-0000-0-5800-001-0000-7200-0000	468.00
DP23-00115	Student internet	01-0000-0-5900-001-0000-2420-9987	323.63
DP23-00116	Subscription to Ed Weekly Online	01-0000-0-5800-220-0000-2700-9075	40.00
DP23-00117	SPED Folders	01-0794-0-4300-220-0000-2700-0000	194.30
DP23-00118	Dinner During Professional Developement	ent 01- 6266- 0- 5200- 220- 1110- 1000- 0000	114.25
DP23-00119	Textbook	01-0811-0-4100-220-5760-1120-0000	38.12
DP23-00122	Art Supplies	01-0794-0-4300-150-1110-1000-0000	80.14
DP23-00123	2 Hotel Rooms for Conference	01-0000-0-5200-150-0000-2700-9075	347.78
G-ESP-00015659	Classroom Materials	01-0794-0-4300-220-1110-1000-0000	339.45
Selection Sorted by Check Nu	Sorted by Check Number. Inv #. Include Address=No. (Org = 46. Source	6 Source = N. Pay To = N. Payment Method = N. Starting Check Date = 12/15/2022.	FCCAPE ONLINE

046 - Mendocino Unified School District

Generated for Tiffany Grant (TGRANT), Jan 9 2023 3:54PM

م
Z
ž
9
Q.
5
ž

		Comment			
Check # 749575	6	Check Amt	4,756.82 Status Cleared	US BANK CORPORATE PAYMENT SYS (USBANK/2) - continued	
INV00067760		SWIS Annual License, PBIS Program	01-07	01-0795-0-5800-220-1110-1000-0000	350.00
Check # 749576	13	Check Amt	1,028.79 Status Cleared	US FOODS INC. SAN FRANCISCO (USFOOD/2)	
3158071		Cafeteria Food and Snack	13-53	13-5310-0-4700-001-0000-3700-0000	873.69
			13-53	13-5310-0-4700-001-0000-3700-8634	155.10
Check # 749577	0	Check Amt	348.59 Status Cleared	WAXIE SANITARY SUPPLY (009737/1)	
81348457		Custodial Supplies	01-00	01-0000-0-4300-001-0000-8200-0000	240.07
81357131		Custodial Supplies	01-00	01-0000-0-4300-001-0000-8200-0000	108.52
Check # 749578	6	Check Amt	158.25 Status Cleared	WHISPERING PINES WATER (WHISPE/2)	
20221130 HIGH SCHOOL		Drinking Water	01-07	01-0794-0-4300-150-1110-1000-0000	124.00
20221130 MCN		Drinking Water	63-00	63- 0000- 0- 5500- 001- 0000- 6000- 0000	34.25
Check # 749579	5	Check Amt	4.83 Status Cleared	WILLITS POWER (WILLIT/2)	
874116		Maintenance Supplies	01-81	01-8150-0-4300-001-0000-8110-0000	4.83
Check # 749580	5	Check Amt	1,094.37 Status Cleared	XEROX CORPORATION (XEROXC/2)	
017684577		Copy Machine Rental	01-00	01-0000-0-5600-220-0000-2420-0000	200.28
017684580		Copy Machine Rental	01-00	01-0000-0-5600-220-0000-2700-0000	734.19
017684581		Copy Machine Rental	01-00	01-0000-0-5600-246-0000-2700-0000	53.50
017684582		Copy Machine Rental	01-00	01-0000-0-5600-221-0000-2700-0000	56.72
017684583		Copy Machine Rental	12-61	12-6105-0-5600-222-7110-1000-0000	49.68
* Break in sequence	e				
Check # VCH-00000025	21	Check Amt	121,822.28 Status Printed	QUATTROCCHI KWOK ARCHITECTS (QUATTR/I)	
23905		Gymnasium & Tech Center Modernizationd		21-9012-0-6200-150-0000-8500-9914	121,822.28
Check # VCH-0000026	68	Check Amt	2,630.25 Status Printed	REDWOOD HEALTH SERVICES (RWHEAL/I)	
DECEMBER 22-23		Dental and Vision Admin Fees	01-00	01-0000-0-9514-000-0000-0000-3498	394.25
			01-00	01-0000-0-9514-000-0000-0000-3499	183.00
DP23-00127		Vision and Dental Claims 12/11/22	68-00	68-0000-0-5800-000-0000-6000-0000	1,657.00
			69-00	69-0000-0-5800-000-0000-6000-0000	396.00
Number of Items		42	179,587.51 Totals for Register 000242	ster 000242	
		202	2023 FUND-OBJ Expense Summary / Register 000242	y / Register 000242	
		Ō	01-4100 327.62		
		ō	01-4200 21.56		
		Ó	01-4300 2,724.26		
		ò	01-4365 282.85		
		ć	01-4400 52 07		

Generated for Tiffany Grant (TGRANT), Jan 9 2023 3:54PM 046 - Mendocino Unified School District

Sorted by Check Number, Inv #, Include Address=No, (Org = 46, Source = N, Pay To = N, Payment Method = N, Starting Check Date = 12/15/2022, Ending Check Date = 12/15/2022, Summary? = Y, Sort/Group 1 = 1, Sort/Group 2 = )

Selection

Page 5 of 8 ESCAPE ONLINE

RegPay04b Check Register with Accounts	Expense Summary Bank Ac	2023 FUND-OBJ Expense Summary / Register 000242 (continued)	01-5200 11,304.78	
ReqPay04b	Register 000242 - Fund/Obj Expense Summary	20		

Bank Account COUNTY - AP Checks

																																		ESCAPE ONLINE
													33,623,50-		33,623.50-					628.92-	628.92-			4,003.42-	4,003.42-		132,072.28-	132,072.28-						Sorted by Check Number, Inv #, Include Address=No, (Org = 46, Source = N, Pay To = N, Payment Method = N, Starting Check Date = 12/15/2022,
11,304.78	2,799.36	2,071.08	2,295.19	1,044.69	6,855.77	1,250.00	356.59	25.00	254.00	323.63	1,040.75	17.05	33,62	577.25	33,623.50 33,62	331.64	168.82	49.68	78.78	29	628.92 62	668.57	3,334.85	4,00	4,003.42 4,00		132,07		108.81	34.25	193.25	121.44	497.85	Payment Method = N, Sta
01-5200 11,30	01-5520 2,79	01-5530 2,07	01-5540 2,29	01-5600 1,04	01-5800 6,85	01-5802 1,25	01-5811 35	01-5812 2	01-5814 25	01-5900 32	01-5903 1,04	01-5904	01-9110	01-9514 57		12-5530 33	12-5540 16	12-5600 4	12-5903 7	12-9110*	5	13-4300 66	13-4700 3,33	13-9110*		21-6200 132,072.28	21-9110*	und 21 132,072.28	63-4300 10	63-5500	63-5520 19		63-5800 45	Source = N, Pay To = N, I
01-5	01-5	01-5	01-5	01-5	01-5	01-5	01-5	01-5	01-5	01-5	01-5	01-5	01-6	01-5	Totals for Fund 0'	12-5	12-5	12-5	12-5	12-9	Totals for Fund 1	13-4	13-4	13-6	Totals for Fund 13	21-6	21-9	Totals for Fund 2 <sup>-</sup>	63-4	63-5	63-5	63-5	63-5	ddress=No, (Org = 46,
																																		(Number, Inv #, Include A
																																		election Sorted by Check

Generated for Tiffany Grant (TGRANT), Jan 9 2023 3:54PM

Selection

Page 6 of 8

٩
4
é.
2
ò.
Б
Ğ
œ

a 2011

Register 000242 - Fund/Obj Expense Summary				Bank Account COUNTY - AP Checks
	2023 FUND-OBJ Expense Summary / Register 000242 (continued)	Summary / Register	· 000242 (continued)	
			A CONTRACT OF A	
	63-5903	6,250.79		
	63-9110		7,206.39-	
	Totals for Fund 63	7,206.39	7,206.39-	
	68-5800	1657 00		

179,587.51-	179,587.51	Totals for Register 000242
396.00-	396.00	Totals for Fund 69
396.00-		69-9110*
	396.00	69-5800
1,657.00-	1,657.00	Totals for Fund 68
1,657.00-		68-9110*
	1,657.00	68-5800
7,206.39-	7,206.39	Totals for Fund 63
7,206.39-		63-9110
	6,250.79	63-5903

\* denotes System Generated entry

Net change to Cash 9110 179,587.51-Credit

Sorted by Check Number, Inv #, Include Address=No, (Org = 46, Source = N, Pay To = N, Payment Method = N, Starting Check Date = 12/15/2022, Ending Check Date = 12/15/2022, Summary? = Y, Sort/Group 1 = 1, Sort/Group 2 = ) Selection

046 - Mendocino Unified School District

ESCAPE ONLINE Page 7 of 8

Generated for Tiffany Grant (TGRANT), Jan 9 2023 3:54PM

# Bank Account COUNTY - AP Checks

Page Intentionally Left Blank

.

Page 8 of 8	
8	Generated for Tiffany Grant (TGRANT), Jan 9 2023 3:54PM

ESCAPE ONLINE

046 - Mendocino Unified School District

Sorted by Check Number, Inv #, Include Address=No, (Org = 46, Source = N, Pay To = N, Payment Method = N, Starting Check Date = 12/15/2022, Ending Check Date = 12/15/2022, Summary? = Y, Sort/Group 1 = 1, Sort/Group 2 = ) Selection

Register 000243 - 12/22/2022

ReqPay04b			Check Register with Accounts	
			Bank Account COUNTY - AP Checks	cks
Check Amt	11.15 Status Cleared	Cleared	CINDY REINHART (CINDY REINH - Payee)	
sed service		63-000	63-0000-0-5800-001-0000-6000-0000 11.15	1.15
Check Amt	130.10 Status Cleared	Cleared	FREDERICK, AIMEE J (001541 - Emp)	Γ
A Book Connection		01-079	01-0795-0-4300-220-1110-1000-0000 130.10	0.10
Check Amt	1,164.68 Status Cleared	Cleared	JIMENEZ, MARTHA C (001455 - Emp)	
Cards for Families		01-0001	01-0001-0-4300-001-0000-3130-1137 411.90	1.90

3         3	ed service Check Amt		CINDY REINHART (CINDY REINH - Payee)	
01 01 01 01 01 01 01 01 01 01 01 01 01 0	Check Amt	63-000	0000- 0- 5800- 001- 0000- 6000- 0000	11.15
01 01 01 01 01 01 01 01 01 01 01 01 01 0		130.10 Status Cleared	FREDERICK, AIMEE J (001541 - Emp)	
01 01 01 01 01 01 01 01 01 01 01 01 01 0	A Book Connection	01-0795	0795-0-4300-220-1110-1000-0000	130.10
01 01 01 01 01 01 01 01 01 01 01 01 01 0	Check Amt	1,164.68 Status Cleared	JIMENEZ, MARTHA C (001455 - Emp)	
01 01 01 01 01 01 01 01 01 01 01 01 01 0	ards for Families	01-0001	01-0001-0-4300-001-0000-3130-1137	411.90
01 01 01 01 01 01 01 01 01 01 01 01 01 0	ards for Families	01-0001	01-0001-0-4300-001-0000-3130-1137	255.95
01 01 01 01 01 01 01 01 01 01 01 01 01 0	Food Cards for Families, Student Raincoat	01-0001	01-0001-0-4300-001-0000-3130-1137	450.00
01 01 01 01 01 01 01 01 01 01 01 01 01 0		01-0001-0001-0001	01- 0001- 0-4300- 150- 0000- 3130- 1137 01- 0001- 0- 5300- 001- 0000- 3130- 1137	39.96 6 87
01 01 01 01 01 01 01 01 01 01 01 01 01 0	Check Amt	183.76 Status Cleared	LEVY, ANNA (000277 - Emp)	
01 01 01 01 01 01 01 01 01 01 01 01 01 0	Food and Supplies for Families, Mileage	01-0001	01-0001-0-4300-001-0000-3130-1137	102.51
01 01 01 01 01 01 01 01 01 01 01 01 01 0		01-0001	01-0001-0-5200-001-0000-3130-1137	81.25
00141     00141       750064     01       750065     01       750066     01       750067     01       750068     63       750069     63       750069     63       75006151     01       750069     63       750070     01       750071     01       750072     01	Check Amt	76.25 Status Cleared	MORSE, JASON J (000146 - Emp)	
750064         01           00136         01           750065         01           00137         01           750065         01           00143         01           750066         01           0143         01           750068         63           750069         63           750069         63           750070         01           750071         01           750072         01		01-000	01-0000-0-5200-001-0000-7150-0000	76.25
0136 750065 01 750065 01 750066 01 750067 01 750068 63 750068 63 750069 63 10618151 01 750070 01 750070 01 750071 01 6 750071 01	Check Amt	720.00 Status Printed	NEWKIRK, ELIZABETH (000153 - Emp)	
750065     01       20137     01       750066     01       750067     01       750068     63       750069     63       750069     63       750069     63       750070     01       750071     01       750072     01	tificates	01-0001	01-0001-0-4300-150-1110-1000-1137	720.00
00137 750066 01 750067 01 750067 01 00145 63 750069 63 750069 63 10618151 01 750070 01 750071 01 6 750071 01 750072 01	Check Amt	51.69 Status Printed	PERRY, MEGAN B (000166 - Emp)	
750066     01       20143     01       750067     01       750068     63       740496539DEC22     63       750069     63       750070     01       750071     01       750072     01	Feam Meal	01-6266	01-6266-0-5200-220-0000-2700-0000	51.69
00143 750067 01 00145 01 750068 63 750069 63 750069 63 750069 63 750070 01 750070 01 750071 01 6 750071 01	Check Amt	25.74 Status Cleared	WEST, JORDAN G (001482 - Emp)	
750067     01       30145     63       750068     63       750069     63       750069     63       10618151     01       750070     01       750071     01       750072     01       750072     01	olies	01-0794	01-0794-0-4300-220-1110-1000-0000	25,74
00145 750068 63 750069 63 750069 63 10618151 63 750070 01 750071 01 750071 01 750072 01 750072 01	Check Amt	430.00 Status Cleared	YANEZ, ANNA E (001530 - Emp)	
750068 63 740496539DEC22 63 750069 63 10618151 01 750070 01 22 750071 01 6 750072 01 NOVEMBER 2022 01	Food Card for Family and Student Gifts	01-0001	01-0001-0-4300-150-0000-3130-1137	430.00
40496539DEC22         63           750069         63           10618151         01           750070         01           750071         01           750072         01           750072         01	Check Amt	247.88 Status Cleared	AT&T (00AT&T/2)	
750069 63 10618151 63 750070 01 22 750071 01 6 750071 01 750072 01 NOVEMBER 2022	ces	63-0000	63-0000-0-5903-001-0000-6000-0000	247.88
10618151 750070 01 22 750071 01 6 750072 01 750072 01 NOVEMBER 2022	Check Amt	912.41 Status Cleared	BANDWIDTH INC. (BANDWI/1)	
750070 01 22 750071 01 6 750072 01 750072 01 NOVEMBER 2022	<b>Open Purchase Order for Telephone Services</b>	63-0000	63-0000-0-5903-001-0000-6000-0000	912.41
22 750071 01 6 750072 01 NOVEMBER 2022	Check Amt	1,000.00 Status Cleared	US POSTAL SERVICE (CMRS-FP) (CMRSFP/1)	
750071 01 6 750072 01 NOVEMBER 2022	rict	01-000	01-0000-0-5904-001-0000-7200-0000	1,000.00
6 750072 01 NOVEMBER 2022	Check Amt	1,308.92 Status Cleared	CUMMINS PACIFIC LLC (CUMMIN/2)	
750072 01 NOVEMBER 2022		01-0740	01- 0740- 0-4300- 001- 0000- 3600- 0000 01- 0740- 0-5600- 001- 0000- 3600- 0000	48.19
	Check Amt	1,508.51 Status Cleared	CYPRESS HOLDINGS INC (HARVES/2)	
	Maintenance, Transportation, Cafeteria Supplies		13-5310-0-4700-001-0000-3700-0000	52.76
49494 NOVEMBER 2022 Maintenance, Trans	Maintenance, Transportation, Cafetena Supplies		01-0740-0-4365-001-0000-3600-0000	6.78
Selection Sorted by Check Number, Inv #, Include At	a Address=No, (Org = 46, Sou	rce = N, Pay To = N, Payment M	Sorted by Check Number, inv #, include Address=No, (Org = 46, Source = N, Pay To = N, Payment Method = N, Starting Check Date = 12/22/2022,	ESCAPE   ONLINE
Ending Check Date = 12/22/2022, Summary? = Y, Sort/Group 1 = 1, Sort/Group 2 = )	mary? = Y, Sort/Group 1 = 1,	Sort/Group 2 = )		Page 1 of 4

Generated for Tiffany Grant (TGRANT), Jan 9 2023 3:56PM

		ReqPay04b		Check Register with Accounts
Register 000243 - 12/22/2022	22/20	)22		Bank Account COUNTY - AP Checks
Payment Id		Comment		
Check # 750072	6	Check Amt	1,508.51 Status Cleared	ared CYPRESS HOLDINGS INC (HARVES/2) - continued
49494 NOVEMBER 2022		Maintenance, Transportation, Cafeteria Supplies	ies	01-8150-0-4300-001-0000-8110-0000 832.05
		: ; ; ; ; ; ; ; ; ; ; ; ; ; ; ; ; ; ; ;		
49495 NOVEMBER 2022		Snacks for Resource Room, Culinary Supplies	<i>s</i>	01-0794-0-4300-150-3800-1000-8171 01-0011 0 1000 150 5700 1100 8171 25 80
49497 NOVEMBER 2022		Supplies		01- 0811- 0- 4300- 150- 5760- 1120- 0000 63- 0000- 0- 4300- 001- 0000- 6000- 0000
Check # 750073	83	Check Amt	300.00 Status Cleared	ared HELEN & CO. ADVERTISING, INC. (HELEN&1)
8312		Advertising on MTA		63-0000-0-5811-001-0000-6000-0000 300.00
Check # 750074	5	Check Amt	267.73 Status Cleared	ared HI STAR ELECTRIC LLC (HISTAR/1)
DP23-00130		Electric Bus Preliminary Work		01-0740-0-5800-001-0000-3600-0000
Check # 750075	63	Check Amt	96.55 Status Cleared	ared IKANODSL (IKANOD/1)
377572 JANUARY 2023		DSL Service		63-0000-0-5800-001-0000-6000-0000
Check # 750076	21	Check Amt 5	512,328.60 Status Cleared	ared LATHROP CONSTRUCTION INC. (LATHRO/1)
11-30-22		Phase 1 High School Construction		21-9010-0-6200-150-0000-8500-9913 512,328.60
Check # 750077	12	Check Amt	174.00 Status Cleared	ared MUSIC TOGETHER LLC (MUSITO/1)
SI196759		Music Together Supplies		12-6105-0-4300-222-7110-1000-0000 12-6105-0-4300-222-7110-1000-0000 174.00
Check # 750078	01	Check Amt	523.27 Status Clea	Cleared PG&E (00PG&E/1)
0483535710-6		Electricity for District		01-0000-0-5510-150-0000-8200-0000 523.27
Cneck # 750079	2	Check Amt	140.00 Status Cleared	ared U.S. POSTAL SERVICE (POSTME/2)
DP23-00129		PO Box Fee #226		
				01-0000-0-5600-220-0000-2700-0000
Check # 750080	5	Check Amt	276.26 Status Printed	ROBERT SANDERSON (BSANDE/1)
2022-02 A		Woodshop Band Saw Repair		01-0795-0-5600-150-3800-1000-8168
Check # 750081	6	Check Aml	105.00 Status Printed	nted SCHOOL & COLLEGE LEGAL SVCS (SCHAND/1)
IN23-01110		Student Discipline Workshop, Laura Lucier		01-6266-0-5200-220-0000-2700-0000
IN23-01257		SPED for Site Admin Workshop		01-6266-0-5200-220-5760-1130-0000 45.00
Check # 750082	9	Check Amt	337.50 Status Clea	Cleared SPRING, SARA (SSPRIN/1)
DP23-00132		Student Services		01-0100-0-5800-001-0000-3900-0102
Check # 750083	13	Check Amt	192.47 Status Clea	Cleared UKIAH PAPER SUPPLY INC (UKIAHP/I)
540582		Paper Products for Cafeteria		13-5310-0-4300-001-0000-3700-0000 192.47
ALTER TODO	2	Charle A and	1 100 CO Chains Class	

Generated for Tiffany Grant (TGRANT), Jan 9 2023 3:56PM

Page 2 of 4 ESCAPE ONLINE

62.05

US BANK CORPORATE PAYMENT SYS (USBANK/2)

1,492.66 Status Cleared

Check Amt

2

Check # 750084 039340330727

Model UN Fees

01-0795-0-5800-150-1110-1000-9048

Sorted by Check Number, Inv #, include Address=No, (Org = 46, Source = N, Pay To = N, Payment Method = N, Starting Check Date = 12/22/2022, Ending Check Date = 12/22/2022, Sort/Group 1 = 1, Sort/Group 2 = ) Selection

**Check Register with Accounts** 

Payment Id	U	Comment		
Check # 750084	0	Check Amt	1,492.66 Status Cleared US BANK CORPORATE PAYMENT SYS (USBANK/2) - continued	ontinued
113-0565089-6250620		Classroom Supplies	01-0794-0-4300-220-1110-1000-0000	46.06
113-7498698-3816260	0	Classroom Supplies	01- 0794- 0- 4300- 220- 1110- 1000- 0000	29.12
114-1555377-7347460	0	Classroom and Custodial Supplies	01-0000-0-4300-001-0000-000-8200-0000	67.70
			01-0794-0-4300-199-1110-1000-0000	49.99
114-9270527-8738624	0	Classroom Supplies	01-0794-0-4300-150-1110-1000-0000	76.04
18332597021092414112	Т	Tidal Subscription	01-0794-0-5800-150-3800-1000-8167	29.99
2000105-01729769	S	Space Heaters for Classrooms	01-0794-0-4300-150-1110-1000-0000	377.45
273085778-001	ď	Resource Room Supplies	01-0794-0-4300-150-5760-1120-0000	19.83
275420059-001	0	Office Supplies	01-0794-0-4300-150-0000-2700-0000	56.05
35917267	U	Crown Athletics Awards	01- 0000- 0- 4300- 150- 1110- 4200- 0000	116.61
62084629	œ	Robotics Registration	01-9049-0-5800-150-3800-100-1132	155.00
64044051523	A	AEP Connections	01-6266-0-5200-220-1110-1000-0000	175.00
69408216	0	Crown Athletics Awards	01-0000-0-4300-150-1110-4200-0000	209.77
9PADOA-22	Ü	cleanfeed subscription	01-0794-0-5800-150-3800-1000-8167	22.00
Check # 750085	01	Check Amt	1,950.92 Status Cleared WAXIE SANITARY SUPPLY (009737/1)	
81387076		Custodial Supplies	01-0000-0-4300-001-0000-8200-0000	1,950.92
Check # 750086	01	Check Amt	841.20 Status Cleared XEROX CORPORATION (XEROXC/2)	
017684576		Copy Machine Rental	01-0000-0-5600-155-0000-2700-0000	164.64
017684578	0	Copy Machine Rental	01-0000-0-5600-001-0000-7200-0000	215.82
017684579	0	Copy Machine Rental	01-0000-0-5600-150-0000-2700-0000	283.95
017734765	0	Copy Machine Rental	01-0000-0-5600-150-0000-2420-0000	176.79
heck # 750087	63	Check Amt	110.30 Status Cleared Thryv (0000YP/1)	
800438395 DEC 2022	7	Yellow Pages Advertising	63-0000-0-5811-001-000-6000-0000	110.30
* Break in sequence	Ð			
Check # VCH-00000027	21	Check Amt	15,274.31 Status Printed QUATTROCCHI KWOK ARCHITECTS (QUATTR/1)	
23904	2	MHS Bond Architectural Services	21-9010-0-6200-150-0000-8500-9911	15,274.31
Check # VCH-0000028	01	Check Amt	5,880.63 Status Printed NICK BARBIERI TRUCKING, LLC (RWCOAS/2)	
0013160-IN		Diesel and Regular Fuel for Vehicles and Heating	d Heating 01- 1100- 0- 5520- 220- 0000- 8200- 0000	5,880.63
Check # VCH-0000029	68	Check Amt	1,998.15 Status Printed REDWOOD HEALTH SERVICES (RWHEAL1)	
DP23-00133		Dental Claims 12/18/22	68- 0000- 0- 5800- 000- 0000- 6000- 0000	1,998.15
Number of Items		32	550,060.64 Totals for Register 000243	
		202	2023 FUND-OBJ Expense Summary / Register 000243	
		0	01-4300 7,053.16	
		0	01-4365 6.78	
Selection Sorted by Check	ck Numbe	Sorted by Check Number, inv #, Include Address=No, (Org = 46, Source = N, Pay To	Sorted by Check Number, Inv #, Include Address=No, (Org = 46, Source = N, Pay To = N, Payment Method = N, Starting Check Date = 12/22/2022,	ESCAPE ONLINE

Generated for Tiffany Grant (TGRANT), Jan 9 2023 3:56PM

046 - Mendocino Unified School District

4b       Check Regi         2023 FUND-OBJ Expense Summary / Register 000243 (continued)       2023 FUND-OBJ Expense Summary / Register 000243 (continued)         2023 FUND-OBJ Expense Summary / Register 000243 (continued)       01-5500       496.06         01-5510       5,880.63       01-5800         01-5500       5,880.63       01-5800         01-5500       5,880.63       01-5904         01-5500       5,880.63       18,352.36         01-5101       187.70       18,352.36         12-4300       187.70       13,352.36         12-4300       187.70       13,352.36         12-4300       187.70       13,352.36         12-9110       187.70       13,352.36         12-9107       13,4700       52.76         13-4300       187.70       13,700         12-91107       13,4700       52.76         13-4700       52.76       245.23         13-4700       52.76       245.23         13-4700       52.7602.91       527,602.91         13-4700       527,602.91       527,602.91         13-4700       527,602.91       527,602.91         13-4700       5245.23       545.23         21-62100       527,602.91
ReqPay04b           Inmary         2023 FUND-OBJ I           2023 FUND-OBJ I         01-5510           01-5520         01-5520           01-5520         01-5520           01-5520         01-9110"           12-4300         12-9110"           12-9110"         12-9110"           12-4300         13-4700           12-9110"         12-9110"           12-4300         13-4700           12-9110"         12-9110"           12-4300         13-4700           12-9110"         12-9110"           12-4300         13-4700           12-9110"         12-9110"           13-4300         13-4100"           13-4300         13-4100"           13-9110"         13-4300           13-9110"         13-4300           13-9110"         13-4300           13-9110"         13-4300           13-9110"         13-4300           13-9110"         13-9110"           13-9110"         13-9110"           13-9110"         13-9110"           13-9110"         13-9110"           13-9110"         63-5800           13-9110"         63-5803           1

ß

Generated for Tiffany Grant (TGRANT), Jan 9 2023 3:56PM 046 - Mendocino Unified School District

Page 4 of 4

ESCAPE ONLINE

Selection Sorted by Check Number, Inv #, Include Address=No, (Org = 46, Source = N, Pay To = N, Payment Method = N, Starting Check Date = 12/22/2022, Ending Check Date = 12/22/2022, Summary? = Y, Sort/Group 1 = 1, Sort/Group 2 = )

550,060.64-Credit Net change to Cash 9110

\* denotes System Generated entry

550,074.34-

550,074.34

**Totals for Register 000243** 

Check #         750478         63         Check Amt           DP23-00134         Refund Email Services         Check Amt           DP23-00134         Refund Email Services         Check Amt           Check #         750479         63         Check Amt           6942725706         Telephone Services         Check Amt           Check #         750480         01         Check Amt           Check #         750480         01         Check Amt           IN0009172         HazMat and Food Facility Permits         Inscretion           IN0009183         HazMat and Food Facility Permits         Inscretion           IN0009512         HazMat and Food Facility Permits         Inscretion           IN0009513         HazMat and Food Facility Permits         Inscretion           IN00109612         HazMat and Food Facility Permits         Inscretion           IN0010086         Food Facility Permits         Inscretion           IN0010086         Food Facility Permit         Inscretion           IN001086         Albion Food Facility Permit         Inscretion	Check Amt cess Check Amt S Check Amt aclitity Permits accility Permits accility Permits cility Permits facility Permit coleck Amt Check Amt	48.00         Status         Printed           2,334.69         Status         E3-000           2,334.69         Status         Printed           63-000         63-000         63-010           6,259.00         Status         Printed           01-815         01-815         01-815           01-815         01-815         01-815           13-531         13-531	ed MENDOCINO RESOURCE CONSERVATIO N DISTRICT (MENDOCINO R - Payee) 63-0000- 0-5800-001-0000-6000-0000 ed AT&T (00AT&T/1)	DCINO R - Payee) 48.00
01 63	cees Check Amt s Check Amt acility Permits acility Permits acility Permits cility Permit cility Permit check Amt Check Amt	34.69 Status Print 59.00 Status Print	0- 0- 5800- 001- 0000- 6000- 0000 AT&T (00AT&T/1)	48.00
63	Check Amt s Check Amt acility Permits acility Permits facility Permits cility Permit tt K8 r Permit Check Amt Check Amt	34.69 Status Print 59.00 Status Print	AT&T (00AT&T/1)	
6	s Check Amt Facility Permits Facility Permits facility Permits cility Permit t K8 Check Amt Check Amt	Status Print		
6	Check Amt aciity Permits aciity Permits aciity Permits cility Permit cility Permit Check Amt Check Amt	Status Print	63- 0000- 0- 5903- 001- 0000- 6000- 0000	2,334.69
6	acility Permits acility Permits acility Permits cility Permit ti K8 / Permit Check Amt Metics	01-81 01-81 01-81 01-81 01-81	COUNTY OF MENDOCINO ENVIRONMENTAL HEALTH (ENVHEA/1)	A1)
5	acility Permits acility Permits acility Permits cility Permit tt K8 Permit Check Amt detics	01- 81( 01- 81( 01- 81( 13- 53	01-8150-0-5800-150-0000-8110-0000	1.392.00
6	=acility Permits =acility Permits cility Permit it K8 r Permit Check Amt detics	01-81( 01-81( 13-53	01-8150-0-5800-001-0000-8110-0000	1,577.00
6	Facility Permits cility Permit It K8 / Permit Check Amt detics	01-815	01-8150-0-5800-220-0000-8110-0000	1,392.00
6	icility Permit It K8 / Permit Check Amt Ietics	13-53	01-8150-0-5800-001-0000-8110-0000	808.00
2	It K8 / Permit Check Amt Metics		13-5310-0-5800-221-0000-3700-0000	225.00
6	/ Permit Check Amt Iletics	13-53	13-5310-0-5800-001-0000-3700-0000	640.00
	Check Amt Iletics	13-53	13-5310-0-5800-246-0000-3700-0000	225.00
	hetics	9.40 Status Printed	FASTRAK INVOICE (FASTRA/1)	
DP23-00135 GG Bridge Toll, Athletics		01-00	01-0000-0-5200-150-1110-4200-0000	9.40
Check # 750482 63	Check Amt	173.61 Status Printed	FERRELL GAS (FERREL/I)	
1121441001 Heating Fuel		63-00	63-0000-0-5520-001-0000-6000-0000	173.61
Check # 750483 01	Check Amt	6,000.00 Status Printed	MARYJEAN MAKELA (MMAKEL/1)	
12-16-22 CTE Work Based L	CTE Work Based Learning Coordinator	01-63	01-6387-0-5800-150-380^ ************************************	4,000.00
DECEMBER 2022 CTE Pathway Coach	۲.	01-62	01-6266-0-5800-150-380	2,000.00
Check # 750484 01	Check Amt	3,338.53 Status Printed	PG&E (00PG&E/1)	
4668452137-3 NOV2022 Electricity for District	5	01-00	01-0000-0-5510-001-000 A/A CHECK	751.63
		01-00		1,128.93
		01-00	01-0000-0-5510-220-000 01N 1-129	25.46
		200 - FO		10.89
		01-07		455.69
		12-61	12-6105-0-5510-222-711	696.61
Check # 750485 01	Check Amt	1,199.63 Status Printed	PG&E (00PG&E/1)	
6905412483-4NOV 2022 Electricity for District	1	01-00(	01-0000-0-5510-150-0000-8200-0000	1,199.63
Check # 750486 01	Check Amt	127.01 Status Printed	PG&E (00PG&E/1)	
8658020613-3 NOV2022 Electricity for District	1	01-00	01-0000-0-5510-246-0000-8200-0000	127.01
Check # 750487 01	Check Amt	1,552.15 Status Printed	REDWOOD WASTE SOLUTIONS INC (RWWAST/1)	
174662789U039 Garbage Collection		01-00(	01-0000-0-5540-246-0000-8200-0000	107.27
		01-00(	01-0000-0-5540-150-0000-8200-0000	1,062.45
174663498U039 Garbage Collection		01-00(	01-0000-0-5540-150-0000-8200-0000	382.43
Check # 750488 13	Check Amt	875.85 Status Printed	SAFEWAY INC. (SAFEWA/2)	

Generated for Tiffany Grant (TGRANT), Jan 9 2023 4:00PM

9
X
X
.0
≞
8
ž
_

Payment Id		Comment						
Check # 750488	13		Check Amt	875.85	Status Printed	SAFEWAY INC. (SAFEWA/2) - continued	continued	
151360 DEC 2022		Cafeteria Food			13-53	13-5310-0-4700-001-0000-3700-0000	000	765.38
750100	ł		Charle Reet			13- 3310- 0- 4700- 001- 0000- 3700- 8534	034	10.47
1160V # 130403	5			10.100	SUBJIC			
20122849		Modem			01-81	01-8150-0-4300-001-0000-8110-0000	000	557.37
Number of Items		12		22,475.24	Totals for Register 000244	ter 000244		
			20	2023 FUND-OB	-OBJ Expense Summary / Register 000244	r / Register 000244		
				01-4300	557,37	-		
			0	01-5200	9,40			
			0	01-5510	3,968,56			
			0	01-5540	1,552,15			
			0	01-5800	11,169.00			
			0	01-9110*		17,256.48-		
			Totals fo	Totals for Fund 01	17,256.48	17,256.48-		
			-	12-5510	696.61			
			1	12-9110*		696.61-		
			Totals fo	Totals for Fund 12	696.61	696.61-		
			1	13-4700	875.85			
			1	13-5800	1,090.00			
			1	13-9110*		1,965.85-		
			Totals for	Totals for Fund 13	1,965.85	1,965.85-		
			Ð	63-5520	173.61			
			Ð	63-5800	48.00			
			e	63-5903	2,334.69			
			ę	63-9110*		2,556.30-		
			Totals fo	Totals for Fund 63	2,556.30	2,556.30-		
			Totals for Register 000244	er 000244	22,475.24	22,475.24-		
				* denot	* denotes System Generated entry	antry		

Generated for Tiffany Grant (TGRANT), Jan 9 2023 4:00PM

ESCAPE ONLINE Page 2 of 2

Sorted by Check Number, Inv #, Include Address=No, (Org = 46, Source = N, Pay To = N, Payment Method = N, Starting Check Date = 1/5/2023, Ending Check Date = 1/5/2023, Summary? = Y, Sort/Group 1 = 1, Sort/Group 2 = )

046 - Mendocino Unified School District

Selection

.0
4
Ó
2
ò.
Ъ
Đ,
2

Register 000245 - 01/05/2023	1/05/20	123			Bank	Bank Account COUNTY - AP Checks
Payment Id		Comment				
Check # 750490	2	Check Amt	173.75	73.75 Status Printed	YANEZ, ANNA E (001530 - Emp)	
EP23-00142		Comptche Mileage, College Night Mileage		01-000	01-0000-0-5200-221-5760-3110-0000	93.75
Check # 750491	10	Check Amt	2,375.00	2,375.00 Status Printed	ed ROBERT SANDERSON (BSANDE/1)	00.00
2022-01		Woodshop Services		01-902	01-9021-0-5800-150-3800-1000-8168	2,375.00
Number of Items		2	2,548.75	<b>Totals for Register 000245</b>	ter 000245	
		2023 FI	IND-OBJ	2023 FUND-OBJ Expense Summary / Register 000245	/ Register 000245	
		01-5200	00	173.75		
		01-5800	00	2,375.00		

\* denotes System Generated entry

2,548.75-2,548.75-

2,548.75

**Totals for Register 000245** 

01-9110\*

Net change to Cash 9110 2,548.75-Credit

Sorted by Check Number, Inv #, Include Address=No, (Org = 46, Source = N, Pay To = N, Payment Method = N, Starting Check Date = 1/5/2023, Ending Check Date = 1/5/2023, Summary? = Y, Sort/Group 1 = 1, Sort/Group 2 = ) Selection

046 - Mendocino Unified School District

ESCAPE ONLINE Page 1 of 2

Generated for Tiffany Grant (TGRANT), Jan 9 2023 4:00PM

# Bank Account COUNTY - AP Checks

Page Intentionaliy Left Blank

ESCAPE ONLINE

046 - Mendocino Unified School District

Sorted by Check Number, Inv #, Include Address=No, (Org = 46, Source = N, Pay To = N, Payment Method = N, Starting Check Date = 1/5/2023, Ending Check Date = 1/5/2023, Summary? = Y, Sort/Group 1 = 1, Sort/Group 2 = ) Selection

Bank Account COUNTY - AP Checks

Number of Items

\$

Totals for Org 046 • Mendocino Unified School District 25,023.99

Generated for Tiffany Grant (TGRANT), Jan 9 2023 4:00PM

Ending Check Date = 1/5/2023, Summary? = Y, Sort/Group 1 = 1, Sort/Group 2 = ) Selection

046 - Mendocino Unified School District

Sorted by Check Number, Inv #, Include Address=No, (Org = 46, Source = N, Pay To = N, Payment Method = N, Starting Check Date = 1/5/2023,

ESCAPE ONLINE Page 1 of 1

## Mendocino Unified School District



## MINUTES

**Regular Board Meeting** 

#### **DECEMBER 15, 2022**

MENDOCINO K-8 SCHOOL 44261 LITTLE LAKE ROAD MENDOCINO, CA 95460

4:30 P.M. CLOSED SESSION – VIA TELECOFERENCE (Closed Session Public Hearing - link on page 2)

#### 5:00 P.M. OPEN SESSION – IN PERSON at K8 & VIA TELECONFERENCE

Please click the link below to join the webinar:

https://us02web.zoom.us/j/86426035341?pwd=b3hsa1o4cGJwajhvVmpYMlc3MjVRUT09

Passcode: 773017

Dial by your location +1 669 900 9128 US (San Jose) Webinar ID: 864 2603 5341 Passcode: 773017

Please "mute" your device during the meeting. MUSD is not available for technical support for remote meetings.

#### **Board Priorities**

- > Develop and expand community partnerships and communication
- > Increase learning and achievement for all students, families, and staff
- Plan wisely for the future while maintaining fiscal integrity
- > Maintain and improve the physical plant

Any writings distributed either as part of the Board packet, or within 72 hours of a meeting, can be viewed at the District Office: 44141 Little Lake Road, Mendocino, CA 95460. Board backup materials are also located on the MUSD website at <a href="http://www.mendocinousd.org/District/2285-Untitled.html">http://www.mendocinousd.org/District/2285-Untitled.html</a>

In compliance with Government Code section 54954.2(a) Mendocino Unified School District will, on request, make agendas available in appropriate alternative formats to persons with a disability, as required by Section 202 of the Americans with Disabilities Act of 1990 (42 U.S.C. Sec. 12132), and the federal rules and regulations adopted in implementation thereof. Individuals who need this agenda in an alternative format or who need a disability related modification or accommodation in order to participate in the meeting should contact, Erin Placido Exec. Assistant to the Superintendent, in writing at P.O. Box 1154, Mendocino, CA 95460 or via email at doerin@mcn.org.

MENDOCINO UNIFIED SCHOOL DISTRICT IS PROUD TO BE AN EQUAL OPPORTUNITY EMPLOYER

#### 1. 4:30 P.M., CLOSED SESSION CALL TO ORDER AND ROLL CALL

1.1. Call to order and roll call

The meeting was called to order at 4:34 PM. Present were trustees Gay, Morton, Schaeffer

1.2. The President will verbally identify the agenda items to be discussed during closed session as listed below.

The President verbally identified the agenda items to be discussed.

#### 2. PUBLIC HEARING FOR CLOSED SESSION

Members of the public may take this opportunity to comment on closed session agenda items per Board Policy 9322. Under the requirements of the Brown Act open meeting law, members of the community wishing to address an item on the closed session agenda may do so at this time. Items not on the agenda cannot be addressed at this time. A three-minute limit is set for each speaker on all items. The total time for public input on each item is limited to 20 minutes. (Government Code 54954.3).

#### Join Zoom Meeting

https://us02web.zoom.us/j/81464736966?pwd=VGVscVREU1B2KzBOWERic2dGWkp2QT09

Meeting ID: 814 6473 6966 Passcode: 975968

Dial by your location

+1 669 900 9128 US (San Jose) Meeting ID: 814 6473 6966 Passcode: 975968

#### 3. CLOSED SESSION

The Board will adjourn to closed session pursuant to Government Code 54950 - 54962.

3.1. Conference with labor negotiators (Govt. Code 54957.6) Agency Representative: Superintendent Jason Morse

Employee organizations: CEMUS and MTA bargaining units and unrepresented employees

3.2. Employment/Personnel Changes

#### 4. 5:00 P.M. OPEN SESSION

4.1. Call to order and roll call

The meeting was called to order at 5:00 PM. Present were Trustees Gay, Morton, Schaeffer, Griffen

4.2. Swearing in Board Trustee Griffen

Board Trustee Griffen was sworn in as a Board member and took the Oath of Office.

4.3. Approval of agenda

Items to be removed from the agenda or changes to the agenda should be done at this time.

MSA Morton/Gay (3-0-1) to approve the agenda pulling Item 6.3.1 and Item 6.8.

#### 5. 5:05 P.M. PUBLIC HEARING – RESOLUTION REGARDING THE ACCOUNTING OF DEVELOPER FEES FOR THE 2021-22 FISCAL YEAR

At this time the Board will accept public comments regarding the accounting of developer fees for Fiscal Year 2021-22.

The Public Hearing was opened at 5:05 PM and closed at 5:05 PM with no public comments.

#### 6. CONSENT AGENDA

Items on the consent agenda are passed in one motion without discussion. Any item may be pulled from the consent agenda by any member of the Board and moved to action when approving the agenda. (action)

- 6.1. Approval of Warrants 6.1.1. 11/10/22, 11/17/22, 11/24/22, 12/1/22
- 6.2. Approval of Minutes

#### 6.2.1. Board Meeting Minutes: 11/27/22

- 6.3. Approval of Employment/Personnel Changes
  - 6.3.1. Hire, Classified Coach, temporary stipend position, effective 10/31/22
  - 6.3.2. Hire, Classified Coach, temporary stipend position, effective 11/7/22
  - 6.3.3. Hire, Classified Coach, temporary stipend position, effective 11/8/22
  - 6.3.4. Hire, Classified Employee, 8 hrs/day, 12 mos/yr, effective 12/5/22
  - 6.3.5. Hire, Classified Employee, 6.5 hrs/day, 10 mos/yr, effective 11/28/22
  - 6.3.6. Hire, Certificated Management, 1.0 FTE, effective 1/31/22
  - 6.3.7. Accept resignation, Classified Employee, 6.5 hrs/day, effective 11/18/21
- 6.4. Approval of the Current Budget Change Report
- 6.5. Approval of Enrollment and Attendance Report Month 3
- 6.6. Approval of Student Body Reports November 2022
- 6.7. Approval of agreement between Mendocino Unified School District and Feiner Fixings for Water Monitoring and Treatment
- 6.8. Approval of MCN 1<sup>st</sup> Quarter Report

MSA Morton/Gay (3-0-1) to approve the Consent Agenda as amended.

#### 7. **REPORTS**

7.1. Student Trustee – Bohdi Briggs

Student Trustee Briggs reported that within the past month there were many students out sick. The last few weeks everyone has been catching up on work. On a positive note, the boys and girls basketball teams have started and they both recently won their tournaments in both Calistoga and Pescadaro. The CTE Faire took place this past weekend and there was a nice turnout from community and parents. In terms of school spirit, the BRAVO game stars after break. This is a game that we have played since middle school and everyone really looks forward to it.

7.2. Administrative

7.2.1. Principal – Tobin Hahn Principal Hahn gave the attached presentation.

#### 7.2.2. Superintendent – Jason Morse

Superintendent Morse reported that the furniture for the high school will be chosen tomorrow. Thank you to Tobin for being involved in the process. Business Manager, Meg Kailikole, attended negotiations recently as was very helpful in explaining the budget and why reductions are necessary. On a sad note, former Community School teacher, Jim Jennings passed away. A memorial will be held on May 20<sup>th</sup>. There is a Board Study Session on January 4<sup>th</sup> to discuss Special Education and Mental Health.

7.3. Bargaining Units

7.3.1. Mendocino Teachers Association (MTA) *No one from MTA was present.* 

7.3.2. Classified Employees of Mendocino Unified Schools (CEMUS) *No one from CEMUS was present.* 

#### 7.4. Board Trustee Reports

*Trustee Schaeffer: Happy to have an enthusiastic new Board member in Trustee Griffen. Apologies to Trustee Aum for the snafu regarding the appointment paperwork.* 

*Trustee Morton: Grateful to Business Manager Meg Kailikole and all of her work. Welcome to Trustee Griffen. It is exciting to have a former MUSD student on the Board.* 

Trustee Gay: Welcome Trustee Griffen. Impressed with the way you see through the chatter.

Trustee Griffen: Thank you for the warm welcome. Thank you to former Trustee Grinberg for her years of service to the Board. Was the Student Trustee back when a student at the district and it is nice to come full circle and have vote count.

#### 8. TIMED ITEM 6:00 P.M. - PARENT/COMMUNITY COMMENT

Items not on the agenda, but within the jurisdiction of this body, may be addressed at this time or be submitted to the Superintendent in writing for Board consideration as an agenda item. A three-minute limit is set for each speaker on all items. The total time for public input on each item is limited to 20 minutes (Government Code 54952). The Brown Act does not permit the Board to take action on any item that is not on the agenda. In addition, in order to protect the rights of all involved, complaints about employees should be addressed through the District complaint process. Speaking about a personnel issue at a Board meeting may prevent the Board from being able to act on it. Please see an administrator to initiate the complaint process.

The Board may briefly respond to public comments by asking questions to clarify the speaker's comments and refer the speaker to the Superintendent for further clarification. We thank you for your comments and participation at this meeting.

There were no parent/community comments.

#### 9. INFORMATION/DISCUSSION/POSSIBLE ACTION ITEMS

9.1. Board Organizational Meeting

The Board is required to hold an annual organizational meeting (BB9100 attached) whereby it appoints Board representatives to various assignments and designated committees. The actions are required by law.

- 9.1.1.0. Board elections for President, Clerk, and official appointment of the Superintendent as Secretary to the Board (action)
- 9.1.2. Selection of Board Trustee appointments to committees (action) Previous committees which Board members have participated on have been: Board Facilities Committee (two Trustees), Board Finance Committee (two Trustees plus an alternate), Superintendent's MCN Advisory Committee (two Trustees), MECCA (Board President), and Superintendent's Policy Committee (two Trustees) (action)

The Board will hold the Organizational Meeting at the January 19, 2023 Board meeting. In the meantime, Trustee Schaeffer will remain President and the committees will remain the same with Trustee Griffen taking the committee seats the Trustee Grinberg held.

9.2. Mendocino County SELPA Report

SELPA Director, Gina Danner, will provide the Board with an update on the County SELPA and the relationship between MUSD and SELPA. (information)

Gina Danner from SELPA gave the attached presentation.

9.3. Modernization and Construction Management Update Construction Manager, Donald Alameida, will provide an update on the Phase I Modernization of Mendocino High School. (information)

Construction Manager, Don Alameida, gave the attached presentation.

9.4. Project Manager Contract The Board will review the proposed contract for the MHS Modernization Project Management (action)

MSA Griffen/Morton (4/0) to approve the Project Manager Contract for Phase II at the hourly rate with a cap of \$50,000.

9.5. MUSD First Interim Budget Report

Meg Kailikole, Business Manager, will present the MUSD 2022-23 First Interim Budget Report to the Board for review and approval (action)

MSA Morton/Gay (4/0) to approve the First Interim Budget Report.

- 9.6. Transitional Kindergarten Program
  - Superintendent, Jason Morse, will discuss options for Transitional Kindergarten at MUSD (information)

Superintendent Morse discussed the new requirements for Transitional Kindergarten. The question is whether or not the district can or is required to comply. The Board discussed bringing this topic back in January to discuss further.

#### 9.7. Music Education in MUSD

The Board will discuss music in the District. (information/discussion)

Superintendent Morse relayed the details from the recent survey he sent out to staff. Consensus was to use the funds from Proposition 28 to hire a music teacher and to use the K-12 Art & Music Instructional Materials Block Grant one-time funds to pay for existing programs and to reach out to the community for supplemental instruction.

9.8. Approval of the 2023-24 MUSD Board Calendar (action)

*MSA Griffen/Morton (4/0) to approve the MUSD Board Calendar with the inclusion of the February 9<sup>th</sup> meeting taking place in Comptche, the March 9<sup>th</sup> meeting being moved to the 8<sup>th</sup>, The February 15<sup>th</sup> meeting taking place in Elk, The October 19<sup>th</sup> meeting taking place in Albion and the April 18<sup>th</sup> meeting taking place at the Mendocino High School.* 

9.9. Approval of the 2023-24 MUSD Board Action Calendar (action) *MSA Griffen/Gay (4/0) to approve the Board Action Calendar.* 

9.10. Approval of Resolution 2022-30 regarding accounting of Developer Fees for Fiscal year 2021-22 (action)

MSA Morton/Gay (4/0) to approve Resolution 2022-30 with one signature.

- 9.11. Board Policies and Administrative Regulations (as a first reading)(action)
  - 9.11.1. BP/AR 6158: Independent Study (instruction)

The Board discussed bringing this forward as a final reading in January.

#### **10. FUTURE AGENDA ITEMS**

Audit Report, Cafeteria Financial Report, SARC's, Quarterly Investment Reports, Form 700's, Strategic Plan Update, Williams Settlement, CAASPP Report


#### **11. ADJOURNMENT**


The next regular Board meeting is scheduled for **January 19, 2023 at Mendocino K-8 School.** *The meeting was adjourned at 7:49 PM.* 




# **Mendocino High Schools**

Board Report 12/15/2022









# Construction

## 2022-2023 Certificated

- Teachers: 13.8 FTE
- Counseling: 1.5 FTE
- Full Time: 11
- Part Time: 9 (+1)
- Students/Teachers FTE: 12/1

In 2016...

- 21 teachers
- 5 part time
- 17.2 FTE
- -0.57 FTE/year in the classroom

# **MHS/MCHS Staffing**

Average Class Size	2017	2021	
ELA	19	19	
Math	15	15	
Science	18	15	
History	19	21	
MHS/MC	HS 51a	ming	

#### Excellence

Aim for excellence in all that you do.

#### Perseverance

Use available resources to meet challenges with creativity and resilience.

#### Investment

Invest in your future by taking advantage of opportunities to learn and thrive.

#### Citizenship

Be a positive, productive, and informed member of local and global communities.



# **Learner Outcomes / Expectations**

# Mendocino County SELPA Mendocino Unified School District Board Presentation December 15, 2022

Presented by Gina Danner Executive Director Mendocino County SELPA

# What is SELPA?

What does SELPA do? Why do we have them? How are we organized? How do they support districts?

# Special Education Local Plan Area (SELPA) is...

- SELPAs are the regional structure created in California state law for the assurance of the provision of special education and related services to SWD in Ca.
- California is one of only a few states that use <u>intermediary agencies</u>, and the only state that legally requires the formation and maintenance of SELPAs and LEAs to be a member of.
- SELPAs serve as California's sub-grantees under IDEA. First inception of Local Control
- SELPAs carry out variety of mandated fiscal and educational responsibilities
- SELPAs develop systems and procedures for ensuring that SWD receive the services they
  are entitled to.

## Multi District SELPA

- Mendocino County SELPA is a Multi-District SELPA
- Total of 12 LEAs (districts)
- Comprised of all Mendocino County LEAs including MCOE

# SELPA Governance Structure

**Steering Committee**- Special Education Directors- Brown Act meeting. Develop policy, procedures based on current needs. Recommendations to Policy Council

**Policy Council**- Superintendents- Brown Act meeting. Final approval for policies and procedures, budgetary items.

**CAC-** Parents, Community members. Brown Act. May make recommendations to Policy Council for adoption

**Newly added**- Fiscal Committee- advisory to Policy Council. Review all budgetary items prior to Policy Council approval

# How are SELPA and MCOE connected?

- All SELPAs are required to have an Administrative Unit (AU)
- MCOE is the AU for Mendocino County SELPA
  - As AU. MCOE is designated to receive and distribute funds according to the Local Plan
  - Employs staff necessary to support SELPA functions
- MCOE is also a member district of our SLEPA

# How it all works..

SELPA's Current Allocation Plan- District Responsibilities, Regional programs/Services, "Off the Top" cost pools, SELPA staffing and support

## District funded:

- Speech and Language
- School Psych
- Nursing
- Behavioral Intervention Services
- Counseling

### SELPA funded Regional Programs Services

- DHH services
- ✤ VI services
- OI
- Orientation and Mobility
- Physical Therapy
- Occupational Therapy
- ✤ Infant/Toddler
- MCOE Court Community School
- TSP Programs, Orr Creek

## "Off the Top" Cost Pools/Specialized Funding

- Extended School Year
- Transportation
- Extraordinary Cost Pool
- NPS Cost Pool
- RTC Cost Pool (MH \$)
- Low Incidence
   Funding- part of Ex
   Cost Reimbursement
- RBT program (MH\$)
- Small school guarantee

- ✤ AB 602- state
- ✤ Federal IDEA
- Federal Preschoolbase rate depending on district size
- Mental Health
- Workability Grant
- ADR Grants

# How does SELPA provide support to Districts?

- Program Support/Coordination
- Staff development/ Professional Development/ Coaching
- Transition planning
- Curriculum development and support
- Special Education data reporting to state
- Alternative Dispute Resolution (ADR)
- Interagency coordination
- Other....

# <sup>A</sup>SELPA Staffing Support to Districts

**Executive Director**- regular communication with all Special Ed Directors and District Superintendents. Direct support to districts- legal support, meeting facilitation, placement, etc

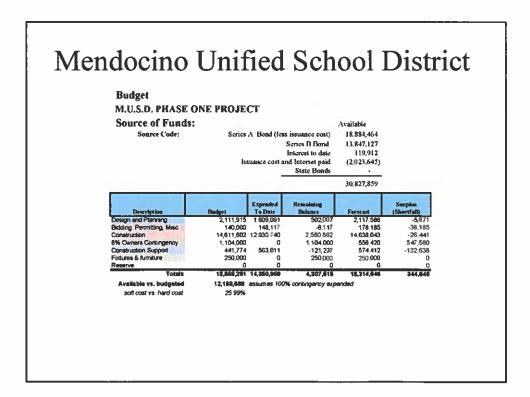
- Program Specialists- 3 FTE, assigned to districts- become part of district team, support at all levels- i.e. student observation, staff coaching, support to district admin and parents, IEP meeting facilitation, professional development tailored to district needs
- Behavior/Autism Specialist- 1 FTE, county-wide support, high level behavior support, oversee RBT program, professional development tailored to district needs
- WorkAbility Program Manager- 1 FTE, county-wide support to secondary teachers. Focus on school-work transition. Grant funded



## **SELPA Resources**

SELPA Local Plan SELPA Website Resources for Families SELPA Professional Development Padlet SELPA Brochure, Spanish Program Specialist Brochure Alternative Dispute Prevention (ADR) Brochure, Spanish





## Mendocino Unified School District

2020 Bond Program

Schedule Design and Planning Permitting and PH-1 GMP Construction Completion

Actual Schedule Status Nov. 2019 - Sept 2021 Sept. 2021 On schedule September 2021 Nov. 15, 202 Delayed but ( Nov. 15, 202 Delayed but completed Estimated 18 days behind Listimated January 11, 2023

#### **Overall Project Status**

Planned

December 16, 2022 December 16, 2022

Finishes continue to be installed with the exception of flooring and ceiling tiles, pending window delivery. Exterior flatwork, and landscape amenities nearly completed, paving remains to be installed. Mechanical Heat pumps installed on their pads, power installed to units pending heating up switchgear. The last two electrical switchgear panels destined for the electrical room have still not yet arrived. Fort Bragg Electric meeting with PG&E to see if a work around can be accommodated to get power on. Windows on route and expected to be delivered 12/8/22, window flashing commenced in anticipation of arrival.

#### **Potential Issues:**

Electrical switchgear panels slated for shipping has a main breaker fail during testing so delivery postponed until late December or January once a new breaker is obtained, installed and satisfactorily tested. A plan B for heating up power is inevitable.


#### Next Steps ....


Continue with interior finishes installation and work toward having power installed.

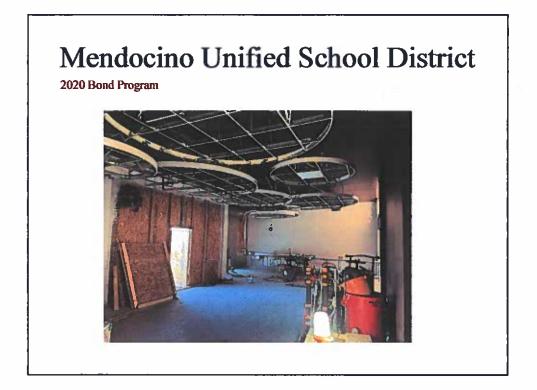
CHANGE EVENTS		
a Thia	Description	Latest Cost
47 Mot. Dry Rot Repair Work	PCO #047	\$1,760.33
33 T&M Repair of Existing Damaged Framing (March 2022)	PC0 #33	\$12,252.77
28 Repair Leak & Investigate Existing Underground Water System	PCD #028	\$5,466 78
25 Salvage of Water Tank Redwood and Demo of Remaining Water Tank (ALLOWANCE)	PC 0 #25	\$19,764.80
13 Handling and Disposal of Liquids from Fuel Tank and Acid Waste Tank	PCO #013	\$20,997.58
7.1: Removal of Additional Layers of Drywall at Walls & Cedings	PED #007 1	\$12,037.86
4 Temporary Telephone Line to Gym Building Elevator	4	50.00
E Temporary Power Measures to the Main Building and to Panel DA in Gym	PCO #001	\$\$4,112.62
	Allowence	\$126,392.74
6 Remove and Replace Perameter Cedengs in 7 Rooms	PCD #006	\$19,758.08
5 Connection of Telephone Service to the Main Building	-	\$0.00
3 Removal & Replacement of Existing Slab-on-Grade on Rooms A117, A118 & A119 (A5) 8001	PCD #003	\$17,814 72
Com	ractor's Contingen	ty \$37,124.00
64 Extend Sloped Walk (ASI #34)	PC0 #064	\$4,299.38
63 Fire Caulking at Existing Rafters & Joist in Carridor A142	PCD #063	\$4,361.83
62 Bottom of Exterior Wall Flashing (ASr 831)	PCO #062	\$43,664.26
#1 Curb Adapters for Reduced Tubular Skylights (##1#164.2)	PCD #061	\$6,009.80
60 Frame Alcove for Osolay Case (RFI #211)	PCO HOSE	\$2,076.35
59 Demo and Re-Frammy of Calling in Consider A140 (RFI #127)	PCO #059	\$4,342,90
58 Adding Blocking at North Entry Soffit (RFL#205)	PCD POS8	\$2,613.26
57 Install Furred Wall Over Concrete Wall in Consider A141 (RFI #79.3)	PCO #057	53,249.79
56 Revise Celling Framing Hinghts in Admin Area	**	\$0.00
56 Revise Coding Framing Heights in Admin Area	PCD #056	\$7,791.33
SS Replace Fan Coll A138 with Casaette Type (RFI 0153.2)	PCO #055	57,384.01
S4 Revise Light Instures in Flex Room A 138 (RFI #219)	PCD POS4	\$2,214.30
53 Added Interior Accent Walls (ASI #17)	PCQ #053	\$3,443.72
52 Delete Drop Ceiling in Room A106 (RFI #212)	PC0 #052	(\$9.39.00)
S1 Framing Revisions at Teaching Walks (REI's #84 & #84.1)	PCD #051	\$1,634.42


CHANGE EVENTS		
A Title	Description	Latest Cost
50 Revised Electrical Routing for EV Charging Stations (RFI #207.1)	PCO #050	\$2,433.09
49 Shear Transfer Walks at Shared Prep Room A101 (RFI #171)	PCO #049	52,694.88
48 Replace Rm Joist At Student Union Entry (RFI #145)	PCD #045	\$1,690.64
A6 Additional Framing at H Line to Align New Roof with Existing Roof (RFI #142)	PCO #046	\$1,552.12
45 Gable Walf at Line 16 (RFI #141)	-	\$0.00
45 Gable Wall at Line 16 (RFL #141)		\$1,936.92
44 New Rafter in Student Union (RFI #139)	PCD #044	52,787.20
43 Replace Window Sills (RFI #70)	PCO #043	\$12,344.09
42 Tie-In of Existing Wall to Roof Joists at 15 time (RFI #100)	PC0 #042.1	\$3,318.01
41 Infill Framing at Seating Alcoves in Corridor A140 (A5I 84)	PCD #41	\$12,408.09
40 Framing Revisions to Glu-Lans Beam in Admin Hallway (RF) #25R)	PCD #040	\$7,080.02
39 Security Wire to Door Frame Contacts	PCO #039	51,311.60
38 EV Parking Underground Infrastructure Updates	PCD #038	\$973.94
37 Omit Heat Detectors in Sprinkler Protected Attic Spaces	PCD #037.1	(51, 296.34)
36 Light Fixtures & Receptacles in Attic Above Admin Area	PCO #036	\$4,102.72
35 Provisions for Future MDF Relocation (RFP #6.1)	PCO #35	\$14,559.55
34 Add Roof Drams to Low Roof		\$0.00
32 Light Fixture & Receptacle in Attic Above Corridor A142	PCD #032	\$5,026.84
31 Additional Rough-in for Security System (ASI #8.1)	PC0 #031	\$4,017.09
30 Revise Type of Flagpole (ASI #21)	PCD #30	(53,490.00)
29 Drywall at Roof Rafters in Library Addition Area	PCD #029	\$12,836.28
27 Revised Extenor Light Fixture above West Exterior Door to Courtyard (RFI #157)	PCO #027	\$1,311.63
26 Re-Rouse Fire Sprinkler Piping on Roof & at Alcove (RFI #129)	PCO #26	\$16,501.01
24 Added Trap Primer to Floor Drain in Room A100 (RFI #76)	PCD #024	53,045.46
22 Add Double Detector Check Assembly at Site Fire Water Connection (RFI #131)	PCD #22	\$15,687.24
21 Noute Domestic Water Lines on Roof (RFI #105)	-	\$0.00
20 Revised Luminaires in Rooms ALL7, A118, AL19, A120, A122 & A123 (RFI PL02)	PCO #20	\$7,206.40
19 Delete Assisted Listening System	PCD #019	(57,336,47)
18 Second PG&E Trench Crossing at Kesten Street	PCO #018	\$6,877.92
17 Add Expansion Loops on Fire Sprinkler System Piping	PCO #017	\$14,774,45
16 Security System Provisions	PCO #016	\$33,769.37
15 Remove & Replace Portion of SOG in Custodian Room A130	1.2	\$0.00

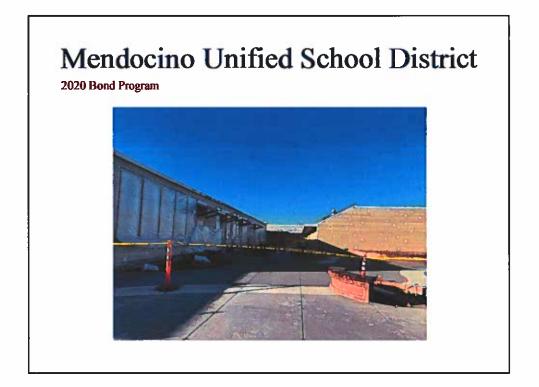
CHANGE EVENTS		
Title	Description Late	ist Cost
lemove & Replace Existing Damaged Shear Ply at Library Addition		\$0.00
Ided Fire Sprinkler Heads to Ensure Adequate Coverage	PCO #012	\$2,450.40
ating Alcoves in Corridor (ASI #004)		\$0.00
sting of Existing Plumbing in Bathrooms	-	\$0.00
umbing Revisions to Existing Bathrooms	-	\$0.00
re Alarm to the Community School	-	\$0.00
	Owner Contingency	\$281,570.50
Contingency also needs to cover other no shortfalls: Such as the archaeologist, bour		
Contingency also needs to cover other no hortfalls; Such as the archaeologist, bour inbudgeted items. Roughly another \$200	ndary survey and oth	
hortfalls; Such as the archaeologist, bou	ndary survey and oth	
hortfalls; Such as the archaeologist, bou	ndary survey and oth	
ortfalls; Such as the archaeologist, bou	ndary survey and oth	
ortfalls; Such as the archaeologist, bou	ndary survey and oth	

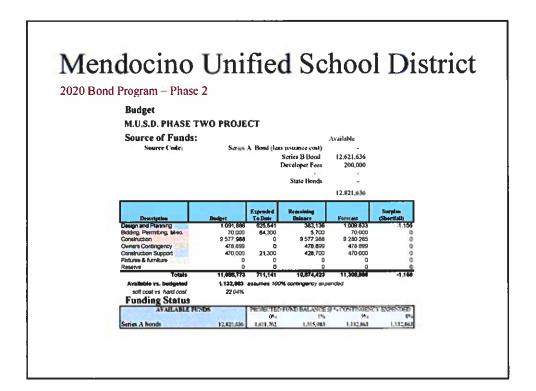












-	ı – Phase 2	
Schedule Design and Planning Permitting and PH-2 GMP Construction	Planned I-Dec-22 T.B.D.	Actual Schedule Status Juri-22
Completion Overall Project Sta	T.B.D	
deadline. QKA to conti Potential Issues:		appear to be more of a place holder to beat the December 31st nents.
	educe cost to Phase 2 ir	in order to complete the project without a deficit.
Next Steps		



# Mendocino Unified School District



# MINUTES

**Board Study Session** 

### JANUARY 4, 2023 MENDOCINO COMMUNITY CENTER 998 SCHOOL STREET MENDOCINO, CA 95460

9:00 A.M. to 12:00 P.M - OPEN SESSION

#### **Board Priorities**

- Develop and expand community partnerships and communication
- > Increase learning and achievement for all students, families, and staff
- > Plan wisely for the future while maintaining fiscal integrity
- > Maintain and improve the physical plant

Any writings distributed either as part of the Board packet, or within 72 hours of a meeting, can be viewed at the District Office: 44141 Little Lake Road, Mendocino, CA 95460. Board backup materials are also located on the MUSD website at http://www.mendocinousd.org/District/2285-Untitled.html

In compliance with Government Code section 54954.2(a) Mendocino Unified School District will, on request, make agendas available in appropriate alternative formats to persons with a disability, as required by Section 202 of the Americans with Disabilities Act of 1990 (42 U.S.C. Sec. 12132), and the federal rules and regulations adopted in implementation thereof. Individuals who need this agenda in an alternative format or who need a disability related modification or accommodation in order to participate in the meeting should contact, Erin Placido Exec. Assistant to the Superintendent, in writing at P.O. Box 1154, Mendocino, CA 95460 or via email at doerin@mcn.org.

MENDOCINO UNIFIED SCHOOL DISTRICT IS PROUD TO BE AN EQUAL OPPORTUNITY EMPLOYER

#### 1. 9:00 A.M. OPEN SESSION

1.1. Call to order and roll call

The meeting was called to order at 9:01 AM. Present were Trustees Morton, Gay, Schaeffer, Griffen

1.2. Approval of agenda

Items to be removed from the agenda or changes to the agenda should be done at this time.

MSA Morton/Gay (4/0) to approve the agenda.

#### 2. PARENT/COMMUNITY COMMENT

Under the requirements of the Brown Act and open meeting laws, members of the community wishing to address an item on the agenda may do so at this time or when the item comes before the Board. Items not on the agenda cannot be addressed at this time. A three-minute limit is set for each speaker on all items. The total time for public input on each item is limited to 20 minutes. (Government Code 54952). The Board may briefly respond to public comments by asking questions to clarify the speaker's comments and refer the speaker to the Superintendent for further clarification. We thank you for your comments and participation at this meeting.

There was no on present for parent/community comment.

#### 3. INFORMATION/DISCUSSION/POSSIBLE ACTION ITEMS

3.1. Albion Trustee Interview and Appointment (action)

No action was taken. This item will be brought back at the January 19, 2023 regular Board meeting.

3.2. Special Education/IEP Presentation Penny Haas, MHS Special Educator, will provide a presentation on the IEP process. (information)

Penny Haas, MHS Special Educator, gave the attached presentation and went over the attached handouts.

3.3. MUSD Mental Health Update Representatives from the MUSD mental health team will provide an update on student mental health. (information)

Anna Levy and Cecilia Jimenez, MUSD's mental health team, provided the Board with the status of mental health in the District for both students and staff.

#### 4. ADJOURNMENT

The next regular Board meeting is scheduled for **January 19, 2023** at the Mendocino K8 School and via Zoom.

The meeting was adjourned at 12:09 PM.

# **Special Education**

MUSD Board Meeting 1/4/2023

## Areas to be Discussed:

- Individuals with Disabilities Education Act IDEA
- What is Special Education?
- Special Education Referral, Assessment and Eligibility
- Individualized Education Plan IEP
- Parent Rights
- Sample IEP Forms

#### Individuals with Disabilities Education ACT (IDEA)

This federal law ensures:

•

- Special education services are provided to eligible students at no cost to families and that student's needs are through specialized services, supports, programs with specially designed instruction and interventions (FAPE - Free Appropriate Public Education)
- As well as giving students with disabilities access to education programs and/or activities to the maximum extent appropriate, with nondisabled peers (LRE - Least Restrictive Environment)

IDEA determines the minimum special education requirements that each state must meet.

#### 3

In the law (IDEA), Congress states:

Disability is a natural part of the human experience and in no way diminishes the right of individuals to participate in or contribute to society. Improving educational results for children with disabilities is an essential element of our national policy of ensuring equality of opportunity, full participation, independent living, and economic self-sufficiency for individual with disabilities.

sites.ed.gov

## What is Special Education?

The California Department of Education defines special education as: "Information and resources to serve the unique needs of persons with disabilities so that each person will meet or exceed high standards of achievement in academic and nonacademic skills."

#### 5

### **Special Education Referral**

Appropriate referrals include the following:

- Varied interventions/strategies trialed within the general ed setting without notable success (Response to Intervention, accommodations, strategies, remediation, tutoring, consider learning modalities, communication with parents)
- It is believed that the student cannot be successful in the general ed setting without added supports and services.

### Student Study Team - SST

- Review educational strengths, concerns, overall performance level
- Discuss success of current school interventions (gen ed strategies, accommodations)
- Parent/Student update (health concerns, changes at home, etc.)
- Teacher feedback

If the student is making progress with the current interventions, the team may consider additional interventions to try, continue to monitor progress and schedule a future follow up SST meeting.

If the current interventions are not successful, the team may agree to continue to trial different interventions/strategies. Depending upon the needs of the student, a referral for special education testing may be completed at this time.

## The Assessment Plan

An assessment plan is developed within 15 calendar days of the receipt of the signed referral. The plan identifies the education areas of concern to be assessed and by whom.

Options may include but are not limited to:

- Intellectual Development
- Academic Achievement
- Health
- Language/Speech
- Social Emotional Development

### **Assessment Process**

- After receiving the signed Assessment Plan, the district has 60 calendar days to complete the assessments.
- Each assessor will meet with the student individually to complete assessments.
- Parents and general ed teachers may be asked to complete questionnaires and rating scales as part of the assessment.

### Initial Individualized Education Plan (IEP) Meeting

- An IEP meeting is held within the 60 day timeline
- The team reviews the assessment results and the determination is made regarding if the student meets the criteria to receive special education services, and if so, under which eligibility category.

#### Who attends the IEP Meeting?

Parents, Student (as appropriate), Spec Ed teacher, School Psychologist,

General Ed teacher(s), Administrator/Designee, other Spec Ed service

providers, and additional participants invited by parent/guardian

10

# Eligibility

In order to be eligible for an IEP, the following requirements must be met:

- The student must meet the eligibility criteria as an individual with a qualifying disability.
- The severity of the disability must have an adverse impact on the student's educational performance.
- The student must require special education services to address the adverse impact (educational needs cannot be met solely in the general education setting).

## Federal and State Disability Categories

- Autism
- Deaf-Blindness
- Deafness
- Emotional Disturbance
- Hearing Impairment
- Intellectual Disability
- Multiple Disability

- Orthopedic Impairment
- Other Health Impairment
- Specific Learning Disability
- Speech and Language Impairment
- Traumatic Brain Injury
- Visual Impairment

#### If Eligible, the Team Moves Forward with Documenting the IEP:

Individual Transition Planning (Required for High School Age)
Present Levels of Academic Achievement and Functional Performance
Special Factors
Statewide Assessments/Accommodations for testing
Measurable Annual Goals
Offer of Fape - Services
Offer of Fape - Educational Setting

-Signatures of meeting attendees

#### **Possible IEP Special Education Services...**

**Specialized Academic Instruction** 

Speech and Language

Counseling

**Occupational Therapy** 

Transitional Partnership Program (TPP)

(Duration and Frequency Determined by IEP Team)

### **IEP Meeting - Team Collaboration**

Parent Concerns Student Voice Transition Plan (HS) General Ed Teacher Feedback/Observations Progress on Goals and Set New Goals Discuss/Update Accommodations and if appropriate, Modifications Review/Update Services

### Parent Consent of IEP

- No initiation of special education services can be made without parent/guardian written consent.
- Parent may choose to agree with all parts of the IEP; it will then be implemented
- The parent may be in agreement with parts of the IEP but not the entire document; in that case, the components the parent consents to are implemented, while the areas in disagreement are not.
- A parent may choose to decline the offer of special education.

# Types of IEP Meetings

-Initial IEP Meeting - determine eligibility
-Annual IEP Meeting - review progress, set new goals
-Triennial IEP Meeting - 3 Year Review to determine continued eligibility

# Additional IEP Meetings...

-Parent Request -Interim Placement -Addendums/Amendments

T21-822, Notice of Procedural Safeguards, English, Arial font California Department of Education Page 1 of 19

# **Notice of Procedural Safeguards**

Special Education Rights of Parents and Children Under the Individuals with Disabilities Education Act, Part B, and the California Education Code.

### **Revised June 2022**

Note: The term school district is used throughout this document to describe any public education agency responsible for providing your child's special education program. The term assessment is used to mean evaluation or testing. Federal and state laws are cited throughout this notice using English abbreviations, which are explained in a glossary at the end of this notification.

#### What is the Notice of Procedural Safeguards?

This information provides you as parents, legal guardians, and surrogate parents of children with disabilities from 3 years of age through age 21 and students who have reached age 18, the age of majority, with an overview of your educational rights or procedural safeguards.

The Notice of Procedural Safeguards is required under the Individuals with Disabilities Education Act (IDEA) and must be provided to you:

- When you ask for a copy
- The first time your child is referred for a special education assessment
- · Each time you are given an assessment plan to evaluate your child
- Upon receipt of the first state or due process complaint in a school year, and
- When the decision is made to make a removal that constitutes a change of placement

(20 United States Code [USC] Section 1415[d]; 34 Code of Federal Regulations [CFR] Section 300.504; California Education Code [EC] Section 56301[d] [2], EC Section 56321, and EC Section 56341.1[g] [1])

#### What is the IDEA?

IDEA is a federal law that requires school districts to provide a "free appropriate public education" (FAPE) to eligible children with disabilities. A free appropriate public

T21-822, Notice of Procedural Safeguards, English, Arial font California Department of Education Page 2 of 19

education means that special education and related services are to be provided as described in an individualized education program (IEP) and under public supervision to your child at no cost to you.

.

# May I participate in decisions about my child's education?

You must be given the opportunity to participate in any decision-making meeting regarding your child's special education program. You have the right to participate in IEP team meetings about the identification (eligibility), assessment, or educational placement of your child and other matters relating to your child's FAPE. (20 USC Section 1414[d] [1]B–[d][1][D]; 34 CFR Section 300.321; EC Section 56341[b], and EC Section 56343[c])

The parent or guardian, and the local educational agency (LEA), has the right to participate in the development of the IEP and to initiate their intent to electronically audiotape the proceedings of the IEP team meetings. At least 24 hours prior to the meeting, the parent or guardian shall notify the members of the IEP team of their intent to record a meeting. If the parent or guardian does not consent to the LEA audiotape recorder, the meeting, the meeting, the meeting, the meeting shall not be recorded on an audiotape recorder.

Your rights include information about the availability of FAPE, including all program options, and all available alternative programs, both public and nonpublic. (20 USC sections 1401[3], and 1412[a][3]; 34 CFR Section 300.111; EC sections 56301, 56341.1[g][1], and 56506)

# Where can I get more help?

When you have a concern about your child's education, it is important that you contact your child's teacher or administrator to talk about your child and any problems you see. Staff in your school district or special education local plan area (SELPA) may answer questions about your child's education, your rights, and procedural safeguards. Also, when you have a concern, this informal conversation often solves the problem and helps to maintain open communication.

You may also want to contact one of the California parent organizations such as the Family Empowerment Centers on Disability (FECs) or the Parent Training and Information Centers (PTICs) located across the state. These organizations were established to increase collaboration between parents and educators to improve the educational system and provide information, training, and additional resources for families of students and young adults with disabilities. Contact information for these organizations is found on the California Department of Education (CDE) Special

T21-822, Notice of Procedural Safeguards, English, Arial font California Department of Education Page 3 of 19

Education California Parent Organizations web page at <u>https://www.cde.ca.gov/sp/se/ga/caprntorg.asp</u>.

Additional resources are listed at the end of this document to help you understand the procedural safeguards.

#### What if my child is deaf, hard of hearing, blind, visually impaired, or deaf-blind?

The State Special Schools provide services to students who are deaf, hard of hearing, blind, visually impaired, or deaf-blind at each of its three facilities: the California Schools for the Deaf in Fremont and Riverside and at the California School for the Blind in Fremont. Residential and day school programs are offered to students from infancy to age 21 at both State Schools for the Deaf. Such programs are offered to students aged 5 through 21 at the California School for the Blind. The State Special Schools also offer assessment services and technical assistance. For more information about the State Special Schools, please visit the CDE, State Special Schools web page at <a href="https://www.cde.ca.gov/sp/ss/index.asp">https://www.cde.ca.gov/sp/ss/index.asp</a>, or ask for more information from the members of your child's IEP team.

# Notice, Consent, Assessment, Surrogate Parent Appointment, and Access to Records

#### **Prior Written Notice**

#### When is a notice needed?

This notice must be given when the school district proposes or refuses to initiate a change in the identification, assessment, or educational placement of your child with special needs or the provision of a FAPE. (20 USC sections 1415[b][3] and (4), 1415[c][1], and 1414[b][1]; 34 CFR Section 300.503; EC sections 56329 and 56506[a])

The school district must inform you about proposed evaluations of your child in a written notice or an assessment plan within 15 days of your written request for evaluation. The notice must be understandable and in your native language or other mode of communication, unless it is clearly not feasible to do so. (34 *CFR* Section 300.304; *EC* Section 56321)

T21-822, Notice of Procedural Safeguards, English, Arial font California Department of Education Page 4 of 19

#### What will the notice tell me?

The prior written notice must include the following:

- 1. A description of the actions proposed or refused by the school district
- 2. An explanation of why the action was proposed or refused
- 3. A description of each assessment procedure, record, or report the agency used as a basis for the action proposed or refused
- 4. A statement that parents of a child with a disability have protection under the procedural safeguards
- 5. Sources for parents to contact to obtain assistance in understanding the provisions of this part
- 6. A description of other options that the IEP team considered and the reasons those options were rejected; and
- A description of any other factors relevant to the action proposed or refused. (20 USC sections 1415[b][3] and [4], 1415[c][1], and 1414[b][1]; 34 CFR Section 300.503)

#### **Parental Consent**

#### When is my approval required for assessment?

You have the right to refer your child for special education services. You must give informed, written consent before your child's first special education assessment can proceed. The parent has at least 15 days from the receipt of the proposed assessment plan to arrive at a decision. The assessment may begin immediately upon receipt of the consent and must be completed and an IEP developed within 60 days of your consent.

#### When is my approval required for services?

You must give informed, written consent before your school district can provide your child with special education and related services.

T21-822, Notice of Procedural Safeguards, English, Arial font California Department of Education Page 5 of 19

#### What are the procedures when a parent does not provide consent?

If you do not provide consent for an initial assessment or fail to respond to a request to provide the consent, the school district may pursue the initial assessment by utilizing due process procedures.

If you refuse to consent to the initiation of services, the school district must not provide special education and related services and shall not seek to provide services through due process procedures.

If you consent in writing to the special education and related services for your child but do not consent to all of the components of the IEP, those components of the program to which you have consented must be implemented without delay.

If the school district determines that the proposed special education program component to which you do not consent is necessary to provide a FAPE to your child, a due process hearing must be initiated. If a due process hearing is held, the hearing decision shall be final and binding.

In the case of reevaluations, the school district must document reasonable measures to obtain your consent. If you fail to respond, the school district may proceed with the reevaluation without your consent. (20 USC sections 1414[a][1][D] and 1414[c]; 34 CFR Section 300.300; EC sections 56506[e], 56321[c] and [d], and 56346).

#### When may I revoke consent?

If at any time subsequent to the initial provision of special education and related services, the parent of a child revokes consent in writing for the continued provision of special education and related services, the public agency:

- 1. May not continue to provide special education and related services to the child, but must provide prior written notice in accordance with 34 *CFR* Section 300.503 before ceasing such services
- 2. May not use the procedures in subpart E of Part 300 34 *CFR* (including the mediation procedures under 34 *CFR* Section 300.506 or the due process procedures under 34 *CFR* Sections 300.507 through 300.516) in order to obtain agreement or a ruling that the services may be provided to the child
- 3. Will not be considered to be in violation of the requirement to make a FAPE available to the child because of the failure to provide the child with further special education and related services

T21-822, Notice of Procedural Safeguards, English, Arial font California Department of Education Page 6 of 19

4. Is not required to convene an IEP team meeting or develop an IEP under 34 *CFR* sections 300.320 and 300.324 for the child for further provision of special education and related services

Please note, in accordance with 34 *CFR* Section 300.9 (c)(3), that if the parents revoke consent in writing for their child's receipt of special education services after the child is initially provided special education and related services, the public agency is not required to amend the child's education records to remove any references to the child's receipt of special education and related services because of the revocation of consent.

#### Surrogate Parent Appointment

#### What if a parent cannot be identified or located?

School districts must ensure that an individual is assigned to act as a surrogate parent for the parents of a child with a disability when a parent cannot be identified and the school district cannot discover the whereabouts of a parent.

A surrogate parent may also be appointed if the child is an unaccompanied homeless youth, an adjudicated dependent or ward of the court under the state Welfare and Institution Code, and is referred to special education or already has an IEP. (20 USC Section 1415[b][2]; 34 CFR Section 300.519; EC Section 56050; Government Code Section 7579.5 and 7579.6)

#### **Nondiscriminatory Assessment**

#### How is my child assessed for special education services?

You have the right to have your child assessed in all areas of suspected disability. Materials and procedures used for assessment and placement must not be racially, culturally, or sexually discriminatory.

Assessment materials must be provided and the test administered in your child's native language or mode of communication and in the form most likely to yield accurate information on what the child knows and can do academically, developmentally, and functionally, unless it is clearly not feasible to so provide or administer.

No single procedure can be the sole criterion for determining eligibility and developing FAPE for your child. (20 USC sections 1414[b][1]–[3], 1412[a][6][B]; 34 CFR Section 300.304; EC sections 56001[j] and 56320)

T21-822, Notice of Procedural Safeguards, English, Arial font California Department of Education Page 7 of 19

#### **Independent Educational Assessments**

#### May my child be tested independently at the district's expense?

If you disagree with the results of the assessment conducted by the school district, you have the right to ask for and obtain an independent educational assessment for your child from a person qualified to conduct the assessment at public expense.

The parent is entitled to only one independent educational evaluation at public expense each time the public agency conducts an evaluation with which the parent disagrees.

The school district must respond to your request for an independent educational assessment and provide you information about where to obtain an independent educational assessment.

If the school district believes that the district's assessment is appropriate and disagrees that an independent assessment is necessary, the school district must request a due process hearing to prove that its assessment was appropriate. If the district prevails, you still have the right to an independent assessment but not at public expense. The IEP team must consider independent assessments.

District assessment procedures allow in-class observation of students. If the school district observes your child in his or her classroom during an assessment, or if the school district would have been allowed to observe your child, an individual conducting an independent educational assessment must also be allowed to observe your child in the classroom.

If the school district proposes a new school setting for your child and an independent educational assessment is being conducted, the independent assessor must be allowed to first observe the proposed new setting. (20 USC sections 1415[b][1] and [d][2][A]; 34 *CFR* Section 300.502; *EC* Section 56329[b] and [c])

#### Access to Educational Records

#### May I examine my child's educational records?

You have a right to inspect and review all of your child's education records without unnecessary delay, including prior to a meeting about your child's IEP or before a due process hearing. The school district must provide you access to records and copies, if requested, within five **business** days after the request has been made orally or in writing. (*EC* sections 49060, 56043[n], 56501[b][3], and 56504)

T21-822, Notice of Procedural Safeguards, English, Arial font California Department of Education Page 8 of 19

### **How Disputes Are Resolved**

#### **Due Process Hearing**

#### When is a due process hearing available?

You have the right to request an impartial due process hearing regarding the identification, assessment, and educational placement of your child or the provision of FAPE. The request for a due process hearing must be filed within two years from the date you knew or should have known about the alleged action that forms the basis of the due process complaint. (20 USC Section 1415[b][6]; 34 CFR Section 300.507; EC sections 56501 and 56505[I])

.

#### **Mediation and Alternative Dispute Resolution**

#### May I request mediation or an alternative way to resolve the dispute?

A request for mediation may be made either before or after a request for a due process hearing is made.

You may ask the school district to resolve disputes through mediation or alternative dispute resolution (ADR), which is less adversarial than a due process hearing. The ADR and mediation are voluntary methods of resolving a dispute and may not be used to delay your right to a due process hearing.

#### What is a pre-hearing mediation conference?

You may seek resolution through mediation prior to filing a request for a due process hearing. The conference is an informal proceeding conducted in a nonadversarial manner to resolve issues relating to the identification, assessment, or educational placement of a child or to a FAPE.

At the prehearing mediation conference, the parent or the school district may be accompanied and advised by nonattorney representatives and may consult with an attorney prior to or following the conference. However, requesting or participating in a prehearing mediation conference is not a prerequisite to requesting a due process hearing.

All requests for a prehearing mediation conference shall be filed with the Superintendent of the Office of Administrative Hearings (OAH). The party initiating a

T21-822, Notice of Procedural Safeguards, English, Arial font California Department of Education Page 9 of 19

prehearing mediation conference by filing a written request with the Superintendent of the OAH shall provide the other party to the mediation with a copy of the request at the same time the request is filed.

The prehearing mediation conference shall be scheduled within 15 days of receipt by the Superintendent of the OAH of the request for mediation and shall be completed within 30 days after receipt of the request for mediation unless both parties agree to extend the time. If a resolution is reached, the parties shall execute a legally binding written agreement that sets forth the resolution. All discussions during the mediation process shall be confidential. All prehearing mediation conferences shall be scheduled in a timely manner and held at a time and place reasonably convenient to the parties. If the issues fail to be resolved to the satisfaction of all parties, the party who requested the mediation conference has the option of filing for a due process hearing. (*EC* sections 56500.3 and 56503)

#### **Due Process Rights**

#### What are my due process rights?

You have a right to:

- Have a fair and impartial administrative hearing at the state level before a person who is knowledgeable of the laws governing special education and administrative hearings (20 USC sections 1415[f][1][A], and 1415[f][3][A]-[D]; 34 CFR Section 300.511; EC Section 56501[b][4])
- 2. Be accompanied and advised by an attorney and/or individuals who have knowledge about children with disabilities (*EC* Section 56505 [e][1])
- 3. Present evidence, written arguments, and oral arguments (*EC* Section 56505[e][2])
- 4. Confront, cross-examine, and require witnesses to be present (*EC* Section 56505[e][3])
- 5. Receive a written or, at the option of the parent, an electronic verbatim record of the hearing, including findings of fact and decisions (*EC* Section 56505[e][4])
- 6. Have your child present at the hearing (EC Section 56501[c][1])
- 7. Have the hearing be open or closed to the public (EC Section 56501[c][2])
- 8. Receive a copy of all documents, including assessments completed by that date and recommendations, and a list of witnesses and their general area of testimony

T21-822, Notice of Procedural Safeguards, English, Arial font California Department of Education Page 10 of 19

within five (5) business days before a hearing (*EC* sections 56505[e][7] and 56043[v])

- Be informed by the other parties of the issues and their proposed resolution of the issues at least ten (10) calendar days prior to the hearing (EC Section 56505[e][6])
- 10. Have an interpreter provided (*California Code of Regulations*, Title 5 (5 *CCR*) Section 3082[d])
- 11. Request an extension of the hearing timeline (EC Section 56505[f][3])
- 12. Have a mediation conference at any point during the due process hearing (EC Section 56501[b][2]), and
- 13. Receive notice from the other party at least ten days prior to the hearing that the other party intends to be represented by an attorney (*EC* Section 56507[a]). (20 USC Section 1415[e]; 34 *CFR* sections 300.506, 300.508, 300.512 and 300.515)

#### Filing a Written Due Process Complaint

#### How do I request a due process hearing?

You need to file a written request for a due process hearing. You or your representative needs to submit the following information in your request:

- 1. Name of the child
- 2. Address of the residence of the child
- 3. Name of the school the child is attending
- 4. In the case of a homeless child, available contact information for the child and the name of the school the child is attending, and
- 5. A description of the nature of the problem, including facts relating to the problem(s) and a proposed resolution of the problem(s)

Federal and state laws require that either party filing for a due process hearing must provide a copy of the written request to the other party. (20 USC sections 1415[b][7], and 1415[c][2]; 34 CFR Section 300.508; EC Section 56502[c][1])

Prior to filing for a due process hearing, the school district shall be provided the opportunity to resolve the matter by convening a resolution session, which is a meeting between the parents and the relevant members of the IEP team who have specific

T21-822, Notice of Procedural Safeguards, English, Arial font California Department of Education Page 11 of 19

knowledge of the facts identified in the due process hearing request. (20 USC Section 1415[f][1][B]; 34 CFR Section 300.510)

#### What does a resolution session include?

Resolution sessions shall be convened within 15 days of receiving notice of the parents' due process hearing request. The sessions shall include a representative of the school district who has decision-making authority and not include an attorney of the school district unless the parent is accompanied by an attorney. The parent of the child may discuss the due process hearing issue and the facts that form the basis of the due process hearing request.

The resolution session is not required if the parent and the school district agree in writing to waive the meeting. If the school district has not resolved the due process hearing issue within 30 days, the due process hearing may occur. If a resolution is reached, the parties shall execute a legally binding agreement. (20 USC Section 1415[f][1][B]; 34 CFR Section 300.510)

#### Does my child's placement change during the proceedings?

The child involved in any administrative or judicial proceeding must remain in the current educational placement unless you and the school district agree on another arrangement. If you are applying for initial admission of your child to a public school, your child will be placed in a public school program with your consent until all proceedings are completed. (20 USC Section 1415[j]; 34 CFR Section 300.518; EC Section 56505[d])

#### May the decision be appealed?

The hearing decision is final and binding on both parties. Either party may appeal the hearing decision by filing a civil action in state or federal court within 90 days of the final decision. (20 USC sections 1415[i][2] and [3][A], and 1415[i]; 34 CFR Section 300.516; EC Section 56505[h] and [k], EC Section 56043[w])

#### Who pays for my attorneys' fees?

In any action or proceeding regarding the due process hearing, the court, in its discretion, may award reasonable attorneys' fees as part of the costs to you as parent of a child with a disability if you are the prevailing party in the hearing. Reasonable attorneys' fees may also be made following the conclusion of the administrative hearing.

T21-822, Notice of Procedural Safeguards, English, Arial font California Department of Education Page 12 of 19

with the agreement of the parties. (20 USC Section 1415[i][3][B]–[G]; 34 CFR Section 300.517; EC Section 56507[b])

Fees may be reduced if any of the following conditions prevail:

- 1. The court finds that you unreasonably delayed the final resolution of the controversy
- 2. The attorneys' hourly fees exceed the prevailing rate in the community for similar services by attorneys of reasonably comparable skill, reputation, and experience
- 3. The time spent and legal services provided were excessive, or
- 4. Your attorney did not provide to the school district the appropriate information in the due process request notice.

Attorneys' fees will not be reduced, however, if the court finds that the State or the school district unreasonably delayed the final resolution of the action or proceeding or that there was a violation of this section of law. (20 USC Section 1415[i][3][B]-[G]; 34 *CFR* Section 300.517)

Attorneys' fees relating to any meeting of the IEP team may not be awarded unless an IEP team meeting is convened as a result of a due process hearing proceeding or judicial action. Attorneys' fees may also be denied if you reject a reasonable settlement offer made by the district/public agency 10 days before the hearing begins and the hearing decision is not more favorable than the offer of settlement. (20 USC Section 1415[i][3][B]–[G]; 34 CFR Section 300.517)

# To obtain more information or to file for mediation or a due process hearing, contact:

[Office of Administrative Hearings Attention: Special Education Division 2349 Gateway Oaks Drive, Suite 200 Sacramento, CA 95833-4231 Phone: 916-263-0880 Fax: 916-263-0890]

The OAH can also be contacted by email using the Secure e-File Transmission (SFT) system. The SFT may be found on OAH's website at https://www.applications.dgs.ca.gov/OAH/oahSFTWeb

School Discipline and Placement Procedures for Students with Disabilities

T21-822, Notice of Procedural Safeguards, English, Arial font California Department of Education Page 13 of 19

#### School Discipline and Alternative Interim Educational Settings

#### May my child be suspended or expelled?

School personnel may consider any unique circumstances on a case-by-case basis when determining whether a change in placement is appropriate for a child with a disability who violates a code of student conduct from his or her setting to:

- An appropriate interim alternative education setting, another setting, or suspension for not more than 10 consecutive school days
- Additional removals of not more than 10 consecutive school days in the same school year for separate incidents of misconduct

#### What occurs after a removal of more than 10 days?

After a child with a disability has been removed from his or her current placement for 10 school days in the same school year, during any subsequent days of removal the public agency must provide services to enable the child to continue to participate in the general education curriculum and progress toward meeting the goals set out in the child's IEP. Also, a child will receive, as appropriate, a functional behavioral assessment and behavioral intervention services and modifications, which are designed to address the behavior violation so that it does not recur.

If a child exceeds 10 days in such a placement, an IEP team meeting must be held to determine whether the child's misconduct is caused by the disability. This IEP team meeting must take place immediately, if possible, or within 10 days of the school district's decision to take this type of disciplinary action.

As a parent you will be invited to participate as a member of this IEP team. The school district may be required to develop an assessment plan to address the misconduct or, if your child has a behavior intervention plan, review and modify the plan as necessary.

# What happens if the IEP team determines that the misconduct is not caused by the disability?

If the IEP team concludes that the misconduct was not a manifestation of the child's disability, the school district may take disciplinary action, such as expulsion, in the same manner as it would for a child without a disability. (20 USC Section 1415[k][1] and [7]; 34 CFR Section 300.530)

T21-822, Notice of Procedural Safeguards, English, Arial font California Department of Education Page 14 of 19

If you disagree with the IEP team's decision, you may request an expedited due process hearing, which must occur within 20 school days of the date on which you requested the hearing. (20 USC Section 1415[k][2]; 34 CFR Section 300.531[c])

Regardless of the setting the school district must continue to provide FAPE for your child. Alternative educational settings must allow the child to continue to participate in the general curriculum and ensure continuation of services and modifications detailed in the IEP. (34 *CFR* Section 300.530; *EC* Section 48915.5[b])

#### **Children Attending Private School**

# May students who are parentally placed in private schools participate in publicly funded special education programs?

Children who are enrolled by their parents in private schools may participate in publicly funded special education programs. The school district must consult with private schools and with parents to determine the services that will be offered to private school students. Although school districts have a clear responsibility to offer FAPE to students with disabilities, those children, when placed by their parent in private schools, do not have the right to receive some or all of the special education and related services necessary to provide FAPE. (20 USC Section 1415[a][10][A]; 34 CFR sections 300.137 and 300.138; EC Section 56173)

If a parent of an individual with exceptional needs who previously received special education and related services under the authority of the school district enrolls the child in a private elementary school or secondary school without the consent of or referral by the local educational agency, the school district is not required to provide special education if the district has made FAPE available. A court or a due process hearing officer may require the school district to reimburse the parent or guardian for the cost of special education and the private school only if the court or due process hearing officer finds that the school district had not made FAPE available to the child in a timely manner prior to that enrollment in the private elementary school or secondary school and that the private placement is appropriate. (20 USC Section 1412[a][10][C]; 34 CFR Section 300.148; EC Section 56175)

#### When may reimbursement be reduced or denied?

The court or hearing officer may reduce or deny reimbursement if you did not make your child available for an assessment upon notice from the school district before removing your child from public school. You may also be denied reimbursement if you did not inform the school district that you were rejecting the special education placement

T21-822, Notice of Procedural Safeguards, English, Arial font California Department of Education Page 15 of 19

proposed by the school district, including stating your concerns and intent to enroll your child in a private school at public expense.

Your notice to the school district must be given either:

- At the most recent IEP team meeting you attended before removing your child from the public school, or
- In writing to the school district at least 10 business days (including holidays) before removing your child from the public school. (20 USC Section 1412[a][10][C]; 34 CFR Section 300.148; EC Section 56176)

#### When may reimbursement not be reduced or denied?

A court or hearing officer must not reduce or deny reimbursement to you if you failed to provide written notice to the school district for any of the following reasons:

- The school prevented you from providing notice
- You had not received a copy of this Notice of Procedural Safeguards or otherwise been informed of the requirement to notify the district
- · Providing notice would likely have resulted in physical harm to your child
- Illiteracy and inability to write in English prevented you from providing notice, or
- Providing notice would likely have resulted in serious emotional harm to your child

(20 USC Section 1412[a] [10] [C]; 34 CFR Section 300.148; EC Section 56177)

#### State Complaint Procedures

#### When may I file a state compliance complaint?

You may file a state compliance complaint when you believe that a school district has violated federal or state special education laws or regulations. Your written complaint must specify at least one alleged violation of federal and state special education laws. The violation must have occurred not more than one year prior to the date the complaint is received by the CDE. When filing a complaint, you must forward a copy of the complaint to the school district at the same time you file a state compliance complaint with the CDE. (34 *CFR* Section 300.151–153; 5 *CCR* Section 4600)

T21-822, Notice of Procedural Safeguards, English, Arial font California Department of Education Page 16 of 19

Complaints alleging violations of federal and state special education laws or regulations may be mailed to:

[California Department of Education Special Education Division Complaint Support Unit 1430 N Street, Suite 2401 Sacramento, CA 95814]

You may also email your complaint to speceducation@cde.ca.gov

For complaints involving issues not covered by federal or state special education laws or regulations, consult your district's uniform complaint procedures.

To obtain more information about dispute resolution, including how to file a complaint, contact the CDE, Special Education Division, Complaint Support Unit, by telephone at 800-926-0648; by fax at 916-327-3704; or by visiting the CDE, Special Education web page at <u>https://www.cde.ca.gov/sp/se/index.asp</u>.

#### Senate Bill 511, Family Empowerment Centers

#### Background

The Family Empowerment Centers (FECs) were established in 2001 by enactment of Chapter 690 of the Statutes of 2001 (Senate Bill 511, Alpert), enacted as *Education Code* (*EC*) 56400-56415. The FECs provide services to families with children with disabilities ages three to twenty-two. The intent of the legislature is to ensure that parents, guardians, and families of children and young adults with disabilities have access to accurate information, specialized training, and peer-to-peer support.

#### **FEC Contact and Service Information**

Organization	Counties Served	Website
Ability Path's Family Resource Center of San Mateo County	San Mateo	https://www.smcfrc.org/

T21-822, Notice of Procedural Safeguards, English, Arial font California Department of Education Page 17 of 19

Organization	Counties Served	Website
Alpha Family Resource Center	Santa Barbara	https://alphasb.org/
Exceptional Family Resource Center (EFRC)	Imperial, San Diego	https://efrconline.org/
Exceptional Parents Unlimited (EPU)	Fresno, Kings	https://www.epuchildren.org/
Exceptional Parents Unlimited (EPU)	Madera	https://www.epuchildren.org/
Family Focus Resource and Empowerment Center	North Los Angeles (San Fernando, Santa Clarita, Antelope Valley)	https://csun.edu/family-focus- resource-center
Family Resource Navigators	Alameda	https://familyresourcenavigator s.org/
Family SOUP H.E.A.R.T.S. Connection Family Resource Center and Empowerment Center	Colusa, Sutter, Yuba Kern	http://www.familysoup.org/ http://www.heartsfrc.org/
Heluna Health/Eastern Los Angeles Family Resource Center	Los Angeles (Alhambra, Arcadia, Boyle Heights, City Terrace, Commerce, East Los Angeles, East Pasadena, El Sereno, Eagle Rock/Highland Park, La Habra Heights, La Mirada, Lincoln Heights, Montebello, Monterey Park, Mount Washington, Pico Rivera, Rosemead, San Gabriel, San Marino, South Pasadena, Santa Fe Springs, Temple City, Whittier)	https://www.helunahealth.org/ partners/eastern-los-angeles- regional-family-resource- center/
Matrix Parent Network & Resource Center	Napa, Solano, Sonoma	https://www.matrixparents.org/
Matrix Parent Network Parents Helping Parents, Inc.	Marin Santa Clara	https://www.matrixparents.org/ https://www.php.com/
Parents Helping Parents San Luis Obispo	San Luis Obispo	http://www.phpslo.org/

2

T21-822, Notice of Procedural Safeguards, English, Arial font California Department of Education Page 18 of 19

Organization	Counties Served	Website
The Parents' Place Family Resource Center	Los Angeles (San Gabriel Valley, Pomona)	http://www.parentsplacefrc.co m/
Plumas Rural Services, Inc.	Lassen, Modoc, Plumas, Sierra	https://www.plumasruralservic es.org/
Rowell Family Empowerment of Northern California (RFENC)	Butte, Glenn, Shasta, Siskiyou, Tehama, Trinity	https://rfenc.org/Home/
South Central Los Angeles Regional Center (McClaney Family Resource Center)	Los Angeles (South Los Angeles including: Watts, Leimert Park, Florence/Firestone, West Adams, Bell, Bell Gardens, Compton, Cudahy, Downey, Huntington Park, Lynwood, Maywood, Vernon, South Gate, North Carson, Gardena, Paramount)	https://sclarc.org/
Special Kids Connect	Monterey	https://specialkidsconnect.org/
Special Parents Information Network (SPIN)	San Benito, Santa Cruz	https://www.spinsc.org/
Support for Families of Children with Disabilities	San Francisco	https://www.supportforfamilies. org/
Team of Advocates for Special Kids, Inc. (TASK)	Orange	https://taskca.org/
Team of Advocates for Special Kids, Inc. (TASK)	Los Angeles (Artesia, Avalon, Bellflower, Carson, Cerritos, Harbor City, Harbor Gateway, Hawaiian Gardens, Hermosa Beach, Lakewood, Lomita, Long Beach, Manhattan Beach, Norwalk, Palos Verdes Estates, Rancho, Palos Verdes, Rolling Hills, San Pedro, Signal Hill, Torrance, Wilmington)	https://taskca.org/

T21-822, Notice of Procedural Safeguards, English, Arial font California Department of Education Page 19 of 19

Organization	Counties Served	Website
Team of Advocates for Special Kids, Inc. (TASK)	Los Angeles (Signal Hill, Long Beach, Catalina Island)	https://taskca.org/
Team of Advocates for Special Kids, Inc. (TASK)	Los Angeles (Lakewood, East Lakewood, Hawaiian Gardens, Bellflower, Norwalk/Little Lake, Artesia, Cerritos)	https://taskca.org/
Warmline Family Resource Center	Alpine, El Dorado, Nevada, Placer, Sacramento, Yolo	http://www.warmlinefrc.org/
Westside Family Resource Center	West Los Angeles	http://wfrec.org/

### **Glossary of Abbreviations Used in This Notification**

- ADR: Alternative Dispute Resolution
- CFR: Code of Federal Regulations
- EC: California Education Code
- FAPE: Free Appropriate Public Education
- FEC: Family Empowerment Center on Disability
- IDEA: Individuals with Disabilities Education Act
- IEP: Individualized Education Program
- PTIC: Parent Training and Information Center
- OAH: Office of Administrative Hearings
- SELPA: Special Education Local Plan Area
- USC: United States Code

.

.....

DEMO S INDIVIDUALIZED	PECIAL EDUCATION I EDUCATION PROGRA	LOCAL PLAN ARE VM (IEP) - INFORM	A (SELPA) ATION / ELIGIBI	LITY
Student Legal Name: <u>Readgood. Jane</u>	Legal Suffix	Date of Bir	th: <u>5/5/2004</u>	IEP Date:
Original SpEd Entry Date:	ł	Next Annual Plan	Review: 👘	
ast Eligibility Evaluation: Next Eligibility Evaluation:				
MEETING TYPE: Initial IPlan Review Additional Purpose of Meeting (If needed	Eligibility Evaluation (1): Transition Pre-E	xpulsion Interim	Other	
Age: <u>18 year(s) 7 months</u>				
Grade: <u>06 Sixth grade</u>	Native Language:		-	-
EL: Yes No	Redesignated: Yes	10 No	Interpreter	Yes INO
Student ID:	SSID:			
Parent/Guardian:	<u>E</u> )	Home Phone:		
Home Address:	1	Work Phone:		
City:	(	Cell Phone:		
State/Zip: <u>CA.</u>	I	Email:		
Parent/Guardian:	I	Home Phone:		
Home Address:		Work Phone:		
City:		Cell Phone:		
State/Zip: <u>CA.</u>	5	Email:		
District of Special Education Accountab Residence School:	ility: <u>Playground Unified</u>			
Hispanic Ethnicity: Ses No Ethn				
Race (regardless of Ethnicity): Race 1 Race 5 Race Intentionally Lef		Race 3	Race 4.	
INDICATE DISABILITY/IES Note: For initial a eligibility. * Low Incidence Disability Primary:		ent must be done and Secondary:	d discussed by IEP	Team before determining
Not Eligible for Special Education	ling from Special Educati	on (returned to reg.	ed/no longer elig	lble)
Describe how student's disability affects in appropriate activities)	involvement and prog	ress in general cu	nriculum (or for	preschoolers, participation

FOR INITIAL PLACEMENTS ONLY

Has the student received IDEA Coordinated Early Intervening Services (CEIS) using 15% of IDEA funding in the past two years?

Date of Initial Referral for Special Education Services: Person Initiating the Referral for Special Education service: Date District Received Parent Consent: Date of Initial Meeting to Determine Eligibility:

# DEMO SPECIAL EDUCATION LOCAL PLAN AREA (SELPA) INDIVIDUAL TRANSITION PLANNING (ITP)

Student Invited: Yes INo	If Appropriate, and agreed upon, agencies invited:
Describe how the student participated in the process:	Present At Meeting Interview Prior Interest Inventories Questionnaire
Age-appropriate transition assessments/instruments were	used: TYes No
Describe the results of the assessments:	
Student's Post Seconda	ary Goal Training or Education (Required):
Upon completion of school I will	Transition Service Code as Appropriate:

	Activities to Support Post Secondary Goal:
	Community Experiences as Appropriate:
Linked to Annual Goal #	Related Services as Appropriate:
Person/Agency Responsible:	

Student's Post Secondary Goal Employment (Required):		
Upon completion of school   will	Transition Service Code as Appropriate:	
	Activities to Support Post Secondary Goal:	
	Community Experiences as Appropriate:	
Linked to Annual Goal #	Related Services as Appropriate:	
Person/Agency Responsible:		

Student's Post Secondary Goal Independent Living (As appropriate):		
Upon completion of school I will	Transition Service Code as Appropriate:	
	Activities to Support Post Secondary Goal:	
	Community Experiences as Appropriate:	
Linked to Annual Goal #	Related Services as Appropriate:	
Person/Agency Responsible:		

Student Name: Readgood, Jane

Date of Birth: 5/5/2004

IEP Date:

### DEMO SPECIAL EDUCATION LOCAL PLAN AREA (SELPA) INDIVIDUAL TRANSITION PLANNING (ITP)

Student Name: <u>Readgood, Jane</u>	Date of Birth: <u>5/5/2004</u>	IEP Date:
District Graduation Requirements:		
Course of Study		
A multi-year description of student's coursework post secondary goal.	from current year to anticipated exit year, in orde	er to enable the student to meet their
Units/Credits Completed:	Units/Credits Pe	nding:
Student's course of study leads to:	Anticipated Con	npletion Date:
Age of Majority:		
On or before the student's 17th birthday, he/st	he has been advised of rights at age of majority (	age 18)
By whom:	Date:	
Conservatorship		
is the student conserved for educational decision	n making?	Yes No
If you are non-conserved for educational decision receive all information about your educational pro- represent yourself at an IEP meeting and sign the	n making and have reached the age of 18, the ag ogram and make all decisions related to your ed e IEP in place of your parent or guardian.	e of majority, you have the right to ucation. This includes the right to
Is there an appropriate measurable post second needed, independent living?	lary goal(s) that covers education or training, em	ployment and, as Yes No
Is the Post secondary goal(s) addressed/update	ed in conjunction with the development of the Ann	ual IEP? Yes No
Are there transition services included in the IEP secondary goals?	that will reasonably enable the student to meet h	s or her post Yes No
Are there annual goal(s) included in the IEP that	are related to the student's transition services ne	eeds? 🛛 Yes 🗆 No

### DEMO SPECIAL EDUCATION LOCAL PLAN AREA (SELPA) PRESENT LEVELS OF ACADEMIC ACHIEVEMENT AND FUNCTIONAL PERFORMANCE

Student Name: <u>Readgood, Jane</u>

Birthdate: 5/5/2004

IEP Date:

Strengths/Preferences/Interests

Parent input and concerns relevant to educational progress

# Smarter Balanced Assessment Consortium (SBAC)

Not Applicable

#### English/Language Arts Overall

Standard Exceeded Standard Met Standard Nearly Met Standard Not Met		
Reading	Above Standard Near Standard Below Standard	
Writing	Above Standard Near Standard Below Standard	
Speaking and Listening	Above Standard Near Standard Below Standard	
Research/Inquiry	Above Standard Near Standard Below Standard	

#### Math

Not Applicable

#### Math Overall

Standard Exceeded	tandard Met Standard Nearly Met Standard Not Met
Concepts and Procedures	Above Standard Near Standard Below Standard
Problem Solving and Data Analysis	Above Standard Near Standard Below Standard
Communication Reasoning	Above Standard Near Standard Below Standard

#### California Alternate Assessments (CAA)

Not Applicable				
English Language Arts	Understanding Foundational Understanding Limited Understanding			
Math	Understanding Foundational Understanding Limited Understanding			
Science	Understanding Foundation	al Understanding Limited Underst	tanding	
English Language Develc	opment Test (English Learners	Only)		
Initial ELPAC Summative ELPAC	ency Assessments of Californi			
Overall Score: Overall Pe	rformance Level: Oral Languag	e Score/Level:		
Written Language Score/Le	vel:			
Scores by domain				
Listening:	Speaking:	Reading:	Writing:	
Performance by domain				
Listening:	Speaking:	Reading:	Writing:	
Alternate English Langua		or California (Alternate ELPAC):		

Summative Alternate ELPAC

Overall Score: Overall Performance Level:

Physical Education Testing (grades 5, 7 & 9):

Other Assessment Data (e.g., curriculum assessment, other district assessment, etc.)

. . .

Hearing Date: Pass Fail Other Near Vision Date: Pass Fail Other Distance Vision Date: Pass Fail Other

Preacademic/Academic/Functional Skills

**Communication Development** 

**Gross/Fine Motor Development** 

Social Emotional/Behavioral

Vocational

Adaptive/Daily Living Skills

Health

For student to receive educational benefit, goals will be written to address the following areas of need:

#### DEMO SPECIAL EDUCATION LOCAL PLAN AREA (SELPA) SPECIAL FACTORS

Student Name: Readgood, Jane

Birthdate: 5/5/2004

IEP Date:

Does the student require assistive technology devices and/or services?

Rationale:

Does the student require low incidence services, equipment and/or materials to meet educational goals? Yes No (If yes, specify)

Considerations if the student is blind or visually impaired:

Considerations if the student is deaf or hard of hearing:

If the student is an English Learner, complete the following section:

- 1. All students who are English Learners must receive Comprehensive English Language Development (ELD) (designated and integrated ELD instruction) as part of their core instructional program, based on assessed English language proficiency.
  - a. Does the student need primary language supports during integrated ELD (across content areas)? Yes No

#### If yes, please select:

- Oral clarification of directions in the primary language
- Illustrated glossaries in primary language
- Graphic organizer with key concepts translated to primary language
- Pair key text/words translated to primary language with visuals
- Pair key text/words translated to primary language
- Provide definitions in primary language in context of lesson
- Frontloading using primary language, to bridge new learning to previous knowledge
- Teach relationships between concepts in primary language
- Conduct frequent comprehension checks, allow for student response in primary language
- Bilingual dictionary
- Glossaries in primary language
- Other:
- b. Where will the student receive Designated ELD? General Education Special Education
- 2. The student who is an English Learner is currently participating in:

Comments:

Does student's behavior impede learning of self or others? Yes No (describe)

If yes, specify positive behavior interventions, strategies, and supports:

Behavior Goal is part of this IEP Behavior Intervention Plan (BIP) Attached

#### DEMO SPECIAL EDUCATION LOCAL PLAN AREA (SELPA) Statewide Assessments

Student Name: Readgood, Jane

Birthdate: 5/5/2004

IEP Date:

Indicate student's participation in the California Assessment of Student Performance and Progress (CAASPP) below:

English Language Arts (Grades 3-8, & 11)

Math (Grades 3-8, & 11)

Science (Grades 5, 8 & High School)

# □ If student is taking Alternate Assessment the IEP team has reviewed the criteria for taking alternate assessments.

#### Physical Fitness Test (Grades 5, 7 & 9)

- Out of testing range
- Without Accommodations
- With Accommodations
- With Modifications (Check with PFT Office prior to use)

#### Other State-Wide/ District-Wide Assessment(s) Alternate Assessment(s)

#### Desired Results Developmental Profile (DRDP) – (Preschoolers Ages 3, 4 and 5 years)

Adaptations Not Applicable	Sensory support	Functional positioning
Alternative response mode	Assistive equipment or device	Visual support
Alternative mode for written lar	nguage	Augmentative or alternative communication system

#### English Language Proficiency Assessments of California (ELPAC; for English Learners Only).

Please Note: Computer-based is for all domains grades 3-12. The writing domain is paper-based only for grades K-2. All other domains for grades K-2 are computer-based.

#### Initial ELPAC

- Without Designated Supports (All domains)
- Designated Supports (All domains)
- Without Accommodations (All domains)
- Accommodations (All domains)

#### Summative ELPAC Computer-based

Without Designated Supports (All domains)

- Embedded Designated Supports
- Non-embedded Designated Supports
- Without Accommodations (All domains)
- Embedded Accommodations
- Non-embedded Accommodations

Domain Exemption:

#### Alternate ELPAC

#### Initial Alternate ELPAC

#### Summative Alternate ELPAC

Alternate ELPAC Embedded Designated Supports

Alternate ELPAC Non-embedded Designated Supports

Alternate ELPAC Non-embedded Accommodations

#### Standards based Tests in Spanish STS

Math without Designated Supports or Accommodations

Math with Designated Supports

Math with Accommodations

Reading, Language, Spelling without Designated Supports or Accommodations

Reading, Language, Spelling with Designated Supports

Reading, Language, Spelling with Accommodations

#### DEMO SPECIAL EDUCATION LOCAL PLAN AREA (SELPA) ANNUAL GOALS AND OBJECTIVES

Student Name: <u>Readgood, Jane</u>	Birthdate: <u>5/5/2004</u> IEP Date:	
Area of Need:	Measurable Annual Goal #:	
	Goal:	
Baseline:	Enables student to be involved/progress in general curriculum/state standard	
	Addresses other educational needs resulting from the disability	
	Linguistically appropriate	
	□Transition Goal: □Education/Training □Employment □Independent Living Person(s) Responsible:	

Progress Report 1: Summary of Progress: Comment:

Progress Report 2: Summary of Progress: Comment:

Progress Report 3: Summary of Progress: Comment:

Annual Review Date: Goal met 🗌 Yes 🗍 No Comments:

#### DEMO SPECIAL EDUCATION LOCAL PLAN AREA (SELPA) Offer of FAPE - SERVICE

Student Name: Readgood. Jane

Birthdate: 5/5/2004

IEP Date:

The service options that were considered by the IEP team (List all):

In selecting LRE, describe the consideration given to any potential harmful effect on the child or on the quality of services that he or she needs:

#### SUPPLEMENTARY AIDS & SERVICES AND OTHER SUPPORTS FOR SCHOOL PERSONNEL, OR FOR STUDENT, OR ON BEHALF OF THE STUDENT

The IEP team discussed and determined program accommodations are not needed in general education classes or other educationrelated settings.

The IEP team discussed and determined the following program accommodations are needed in general education classes or other education-related settings.

o de de la			A second se	
and the second se	Dial Date	End Date	Location	1000
Program Accommodations	Start Date		Location	Sec. 1.
Program Accommodators	Chart Chart	Contraction of the second s		
and a way of the second statement of the second statement and second s	A REAL PROPERTY OF A REAL PROPER			

The IEP team discussed and determined program modifications are not needed in general education classes or other educationrelated settings.

The IEP team discussed and determined the following program modifications are needed in general education classes or other education-related settings.

Program Modifications	Start Date	End Date	Frequency	Duration	Location	
the second se						

The IEP team discussed and determined other supports for school personnel, or for student, or on behalf of the student are not needed. The IEP team discussed and determined the following other supports for school personnel, or for student, or on behalf of the student are needed.

Other Supports for School Personnel, To Support	Start Date	End Date	Frequency	Duration Location	
or for Student, or on Behalf of Student			和论学会是		3

SPECIAL EDUCATION and REL	ATED SERVICES
Service: <u>Psychological services</u>	Start Date: 6/5/2019 End Date: 6/5/2020
Provider: District of Service	Ind Grp Sec Transition
Duration/Freq: <u>0</u> min x <u>6</u> Totaling: <u>0</u> min served <u>Daily</u>	Location: <u>Separate classroom in public integrated</u> facility
Comments:	
Service: Individual counseling	Start Date: 8/23/2019 End Date: 8/23/2020
Provider: District of Service	Ind Grp Sec Transition
Duration/Freq: 1000 min x 1 Totaling: 1000 min served Yearly	Location: Regular classroom/public day school
Comments:	
Service: Health and nursing - specialized physical health care services	Start Date: 4/18/2019 End Date: 4/18/2020
Provider: District of Service	Ind Grp Sec Transition
Duration/Freq: <u>240</u> min x <u>1</u> Totaling: <u>240</u> min served <u>Daily</u>	Location: <u>Regular classroom/public day school</u>
Comments:	
Service: Counseling and guidance	Start Date: 2/1/2020 End Date: 2/1/2021
Provider: District of Service	Ind Grp Sec Transition
Duration/Freq: <u>30</u> min x <u>2</u> Totaling: <u>60</u> min served <u>Weekly</u>	Location: <u>Regular classroom/public day school</u>
Comments:	

Programs and services will be provided according to where student is in attendance and consistent with the district of service calendar and scheduled services, excluding holidays, vacations, and non-instructional days unless otherwise specified.

Special Education Transportation 
Yes 
No

\_\_\_\_\_

M - ----

#### Rationale:

Programs and services will be provided according to where student is in attendance and consistent with the district of service calendar and scheduled services, excluding holidays, vacations, and non-instructional days unless otherwise specified.

### DEMO SPECIAL EDUCATION LOCAL PLAN AREA (SELPA) OFFER OF FAPE - EDUCATIONAL SETTING

Student Name: Readgood.	Jane	Birthdate: <u>5/5</u>	/2004	IEP Date:
Physical Education:	General	Specially Designed	Other	
District of Service: Playard	ound Unified			School of Attendance: Akela Alternative
All special education serv	ices provided	d at student's school of resi	dence? 🗆 Yes 🕻	]No (rationale)
Preschool Program Settir (Note: Answer items below	ig (3-5 year-ol for students a	d Preschool and 4 year-old TK ges 3-5 in Regular Early Child	/Kgn): dhood Program ai	nd 4 year-olds in TK/Kgn)
□ Same as above □ Differ	ent from above	es the majority of their species m ten hours per week or gro		
duration of this IEP)	s required for l	hose that will be 5 and in Trar		rten/Kindergarten or greater within the
		the regular class & extracul		
	nt is in the re	gular class & extracurricula	ir di non academ	
Plan Effective Date:			and the second	
Student will not participate	e in the regula	ar class and/or extracurricu	lar and/or non ac	ademic activities: because
Other Agency Services County Mental Health California Children's Sen Regional Center Probation Department of Rehabilita Department of Social Se Other	tion			
Promotion Criteria:	District	Progress on Goals D Oth	er	
Parents will be informed of progress:		Trimester Semester	Other	
How?	Progress	Summary Report D Other		

ACTIVITIES TO SUPPORT TRANSITION (e.g. preschool to kindergarten, special education and/or NPS to general education class, 8th-9th grade, etc)

### DEMO SPECIAL EDUCATION LOCAL PLAN AREA (SELPA) SIGNATURE AND PARENT CONSENT

Student Name: <u>Readgood, Jane</u>	Birthdate: <u>5/5/2(</u>	004 IEP Date:	
IEP Meeting Participants			
Parent/Guardian/Surrogate	Date	Parent/Guardian	Date
Student/Adult Student	Date	General Education Teacher	Date
LEA Representative/Admin.Designee	Date	Special Education Specialist	Date
Additional Participant/Title	Date	Additional Participant/Title	Date
Additional Participant/Title	Date	Additional Participant/Title	Date
Additional Participant/Title	Date	Additional Participant/Title	Date
Additional Participant/Title	Date	Additional Participant/Title	Date
I understand that my child is <u>no longer</u> eli Signature below is to authorize and app Signature Parent Guardian Surrog Signature Parent Guardian Surrog	ate Adult Student	Date	
PARENT INVOLVEMENT As a means of improving services and result Yes No No Response	ts for your child did the school fa	cilitate parent involvement?	
If my child is or may become eligible for pub information for the limited purpose of billing for applicable services. Signature	Medi-Cal/Medicaid and to acce	ze the LEA/district to release student ss Medi-Cal: health insurance benefit:	S
<ul> <li>Parent/Adult Student has received a cop</li> <li>Parent/Adult Student has received a cop</li> <li>Parent/Adult Student has received a cop</li> <li>Parent/Adult Student has received a writte benefits.</li> <li>Student enrolled in private school by their</li> </ul>	y of assessment report (if applic y of the Individualized Education n notification of protections avai	cable). n Plan (IEP). lable to parents when LEA requests to	o access Medi-cal

#### DEMO SPECIAL EDUCATION LOCAL PLAN AREA (SELPA) INVITATION TO INDIVIDUAL EDUCATIONAL PROGRAM TEAM MEETING/NOTICE OF MEETING

Student Name: Jane Readgood

Initial Plan Review Eligibility Evaluation Transition Planning Pre-Expulsion Interim Other Address

#### Dear\_

Today's Date \_\_\_\_\_

An Individual Education Program (IEP) Meeting is being arranged to discuss educational program for the student named above. You are invited to attend as a member of the IEP team. Your participation and input are important in the development of an appropriate education and arriving at decisions about your child's education. You have the right to have other individuals present who have knowledge or special expertise about your child. Your child could benefit from participation in the IEP meeting and is invited to attend. If this is the initial IEP meeting and the student was receiving services under Part C through an IFSP, you may request that the district invite the Part C Service Coordinator or other representative. Secondary students age 15 or older should attend the IEP Team meeting. Parents of adult students may also participate in the meeting.

The meeting is scheduled for:

Date	Time
School/Location	Room

We anticipate that the following members may also attend:

Administrator/Designee	•
Special Education Teacher	0
General Education Teacher	□
Student	□
Psychologist	□
Specialist	□

NOTICE: If you wish to audio tape this meeting, you must provide 24 hour notice, we may also audio tape the meeting.

If you would like further information about your Procedural Safeguards or the purpose of this meeting, please call:

Name	Title
School/District Playground Unified	Phone
NO, I cannot attend the meeting, but hereby give my permissio the IEP and related documents from this meeting will be provided	ng. Please arrange a new date.
Signature	Date
Signature	nt
For LEA use only:	dditional information

Birthdate: 5/5/2004

#### DEMO SPECIAL EDUCATION LOCAL PLAN AREA (SELPA) Assessment Plan

	al LPlan Review LEligibility Evaluation L			
То ра	rent/guardian of: <i>Jane Readgood</i>		Assessment P	Plan Date:
LEAD	istrict: <u>Playground Unified</u>		School: <u>Akela</u>	Alternative
Grade	: <u>Sixth grade</u>			
Native	anguage:		English Profic	
continu suspect areas c classro	al educational agency (LEA)/district proposed eligibility and present levels of academic ted eligibility as needed.* To meet your chil checked by the LEA/district. *Tests and pro- nom observations, rating scales, interviews, ation Area	c performance and fui Id's individual educati cedures conducted pu record review, one-ou	nctional achievement. Yo on needs, this assessme ursuant to these assessm n-one testing, or some of	our child will be assessed in all areas of ent will consist of an evaluation in only the ments may include, but are not limited to,
	Academic Achievement - These assess written language skills, and/or general know	wledge.		
	Health - Health information and testing is gaffects school performance	gathered to determine	e how your child's health	
	Intellectual Development - These asses remembers, and solves problems.	sments measure how	well your child thinks,	
	Language/Speech Communication De your child's ability to understand and use la	velopment - These a anguage and speak c	essessments measure learly and appropriately.	
	Motor Development - These assessment body movements in small and large muscle be measured.	ts measure how well y e activities. Perceptu	your child coordinates al motor skills may also	
	Social Emotional/Behavior - These asso about him/herself, gets along with others, t and in the community.	essments will indicate akes care of persona	how your child feels I needs at home, school	
	Adaptive Behavior - These assessments personal needs at home, school and in the		ild takes care of	
	Post-Secondary Transition - These ass employment and where appropriate indep		raining, education,	
	Other			<u></u>
	Alternative Means of Assessment - (De child, if applicable)	escribe alternative me	thods of assessing the	
PROC	s / Guardians have protections under state a EDURAL SAFEGUARDS for an explanatio and / or referral please contact:	and federal procedura n of these rights. If you	Il safeguard provisions. I u would like further inform	nation about your rights or the proposed
	Name of Contact	Position	Phone	E-mail Address
meetin conser 56321(	nsent to the assessment. I understand that t g to discuss the results. I also understand that and that no individualized education progr (b)(4). not consent to the proposed assessment do uld like the following assessment information	at no special education am will result from the escribed above.	on services will be provice assessment without my	led to my child without my written
Signa	ture			Date
-	Parent Guardian Surrogate		55	
If my c	hild is or may become eligible for public be purpose of billing Medi-Cal/Medicaid and	nefits (Medi-Cal): I au to access Medi-Cal: I	thorize the LEA/District to realth insurance benefits	o release student information for the for applicable services.

Imited purpose of billing

#### Signature \_\_\_\_\_

Date:

Birthdate: 5/5/2004

Name: <u>Readgood. Jane</u>

1.

Parent/Guardian/Student has received written notification of protections available to parents when LEA/district requests to access Medi-cal benefits \_\_\_\_\_

Address

Phone number

Comments:

NOTE: Notice of Action/Prior Written Notice attached if this is an initial evaluation. Date Received by LEA/District:

#### Mendocino Unified School District 2022-23 Combined General Fund Budget Change Report January 2023

		December	January	
		<u>View</u>	<u>View</u>	<u>Change</u>
REVENUES:	data as of:	12/7/2022	1/10/2023	
REVENUE LIN	MIT SOURCES			
8011	State Aid - Current Year	1,662,031	1,662,031	
8012	Education Protection Account	88,158	88,158	-
8019	EPA Prior Year Adjustment			-
8021	Homeowners' Exemptions Tax	36,239	36,239	-
8022	Timber Yield Tax	70,596	70,596	•
8029	Other Subventions/In-Lieu Taxes	162	162	
8041	Secured Roll Taxes	5,697,398	5,697,398	
8042	Unsecured Taxes	169,599	169,599	-
8043	Prior Years' Taxes	10,254	10,254	_
8044	Supplemental Taxes	-	-	
8091	Revenue Limit Transfers	(150,000)	(150,000)	-
Total Revenu	e Limit Sources	7,584,437	7,584,437	Second Second -
FEDERAL REV				
8181	Special Education Entitlement	60,204	60,204	-
8182	Discretionary Grants	24,885	24,885	
8285	Interagency Contracts between LEAs	-	9	-
8290	All other Federal Revenue	510,345	510,345	-
Total Federa	Revenues	595,434	595,434	
OTHER STAT	E REVENUES			
8311	Other St. Apportionments Current Yr.	-	-	<u></u>
8520	State Nutrition KIT Grant	-	-	
8550	Mandated Cost Reimbursements	20,528	20,528	22
8560	State Lottery Revenue	93,027	93,027	<u></u>
8590	All Other State Revenue	562,187	562,187	
	State Revenues	675,742	675,742	
OTHER LOCA				
8622	Non-Ad Valorem Taxes	91,350	91,350	-
8631	Sale of Equipment & Supplies	-	-	
8650	Leases and Rentals	5,210	5,210	<u>i</u> -
8660	Interest	10,000	10,000	<u></u>
8662	Net Increase in Fair Value Investment	-	-	24
8675	Transport. Fees from Individuals	-	-	-
8677	Transportation & Interagency Services	34,257	34,257	<u></u>
8689	Other Fees and Contracts	1,000	1,000	2
8699	All Other Local Revenue	36,700	36,700	24
8792	Transfer of Apportionment from COE	275,023	275,023	-
Total Other L	ocal Revenues	453,540	453,540	C SVEREESSEL
TOTAL REVE	NUES	9,309,153	9,309,153	

data as of		a (an (20022	<u>Change</u>	
	12/7/2022	1/10/2023		
RES:				
	- 1 - 7 1	2 4 2 7 2 2 1		
			-	
			-	
	406,658	406,658	-	
	2 021 075	2 021 075	-	
	3,931,075	3,931,075		
SALARIES				
	566,676	566,676	-	
			-	
			-	
			-	
			-	
fied Salaries	2,128,288	2,128,288		
	1	1	-	
		1	-	
			-	
		1	-	
			-	
			-	
Other Benefits (Ret. Inc. & Board	33,913	33,913	-	
	2 0 40 704	2.040.704	-	
	3,049,791	3,049,791	-	
) SUPPLIES				
1	57,087	57,087	-	
		-	-	
	314,689	314,689	-	
			-	
	426,861	426,861		
			-	
			-	
	T T		(7,500)	correct coding
			-	
			-	
		1	-	
Kentals, Leases, Repairs, Improvints			-	
			-	
		1	7,500	correct coding
es and Other Operating Expenses	925,183	925,183	•	
JTLAY			-	
Land	53,866	53,866	-	
Equipment / Equipment Replacement	42,231	42,231	-	
al Outlay	96,097	96,097		1
	ED SALARIES Teachers' Salaries Pupil Support Salaries Supervisors' and Admin Salaries Other Certificated Salaries Cated Salaries SALARIES Instructional Aides' Salaries Support Salaries Support Salaries Supervisors' and Admin Salaries Clerical and Office Salaries Other Classified Salaries fied Salaries BENEFITS STRS PERS OASDI/Medicare Health & Welfare Benefits Unemployment Insurance Workers' Compensation Other Post-Employment Benefits Other Benefits (Ret. Inc. & Board Devee Benefits Other Benefits (Ret. Inc. & Board Devee Benefits D SUPPLIES Approved Textbooks & Core Materials Books & Other Reference Materials Materials and Supplies Noncapitalized Equipment and Supplies Travel & Conference Dues and Memberships Insurance Operation & Housekeeping Services Rentals, Leases, Repairs, Improvmts es and Other Operating Expenses Communications tes and Other Operating Expenses Communications tes and Other Operating Expenses Communications tes and Other Operating Expenses	ED SALARIES       3,127,231         Pupil Support Salaries       3,97,187         Supervisors' and Admin Salaries       406,658         Other Certificated Salaries       3,931,075         cated Salaries       3,931,075         Support Salaries       566,676         Support Salaries       673,310         Supervisors' and Admin Salaries       380,605         Clerical and Office Salaries       493,677         Other Classified Salaries       14,021         fied Salaries       2,128,288         BENEFITS       5         STRS       1,120,646         PERS       541,626         OASDI/Medicare       211,411         Health & Welfare Benefits       884,511         Unemployment Insurance       28,839         Workers' Compensation       197,874         Other Post-Employment Benefits       30,971         Other Benefits (Ret. Inc. & Board       33,913         Oyee Benefits       3,049,791         DosuppLIES       2         Approved Textbooks & Core Materials       57,087         Books & Other Reference Materials       -         Materials and Supplies       314,689         Noncapitalized Equipment       55,086      <	ED         SALARIES	ED SALARIES

Budget Change	e Report - page 3 of 3 data as of:	December View 12/7/2022	January View 1/10/2023	<u>Change</u>	
OTHER OUT	GO				
7100	Other Tuition to COE (County Op ADA)	21,500	21,500	-	
7299	All Other Transfer Out to All Other	-	-	-	
7300-7399	Transfer of Indirect Costs	(6,000)	(6,000)	-	1
7439	Debt Service - Principal & Interest	-		-	1
Total Other	Outgo	15,500	15,500		
TOTAL EXPE	NDITURES	10,572,795	10,572,795	-	
OTHER FINA	NCING SOURCES AND USES				
8919	Transfer In from MCN Fund	40,000	40,000	-	1
7612	Transfer Out to Transp Equipment	-	20 C	-	
7611	Transfer Out to State Preschool Fund	(57,611)	(57,611)	-	Adj Cafeteria to include
7616	Transfer Out to Cafeteria	(150,873)	(126,073)	24,800	ongoing Prop 98
7619	Transfer Out to MCN - telecom	(8,190)	(8,190)	-	revenue.
TOT. OTHER	FINANCING SOURCES & USES	(176,674)	(151,874)	24,800	
NET INCREA	SE (DECR) IN FUND BALANCE	(1,440,316)	(1,415,516)	24,800	

FUND BA	LANCE, RESERVES			
Beginning	g Fund Balance	2,671,976	2,671,976	-
Ending Fu	and Balance	1,231,661	1,256,461	24,800
COMPON	ENTS OF ENDING FUND BALANCE		per la companya de la	
9711	Revolving Cash	10,000	10,000	-
9740	Restricted Balances	261,492	261,492	-
9789	Designated for Econ Uncertainty	431,579	430,587	(992)
9780	Other Designations:			-
9780	SLIP/LUMP/Site Accts/Lottery	42,572	42,572	-
9790	General (Undesignated) Reserve	486,017	511,809	25,792

#### 9780 Other Designations:

Locally Defined (Site Accts)	23,254.48	23,254.48
Supplemental Concentration	-	-
SLIP/LUMP	1 <del>9</del> ,317.82	19,31 <b>7.82</b>
Lottery - Unrestricted		-
	42,572.30	42,572.30

#### 2022-23 Year-To-Date ADA by District of Residence

Month: 4

<b>₹OTAL</b>		356.25	36.22	6.44	3.54	0.00	0.00	402.45	462	4
т	12 otal	<u>0.44</u> 1.33	<u>0.00</u> 0.27	<u>0.26</u> 0.26	<u>0.00</u> 0.00	<u>0.00</u> 0.00	<u>0.00</u> 0.00	<u>0.69</u> 1.86	<u>3</u> 7	
	11	0.89	0.27	0.00	0.00	0.00	0.00	1.16	4	
	10	0.00	0.00	0.00	0.00	0.00	0.00	0.00	0	
SHS	9	0.00	0.00	0.00	0.00	0.00	0.00	0.00	0	
т	otal	11.42	1.21	0.00	0.00	0.00	0.00	12.63	14	
	12	<u>0.81</u>	0.21 0.00	0.00	0.00 <u>0.00</u>	0.00 0.00	0.00	<u>0.81</u>		
	10	3.08	0.00	0.00	0.00	0.00	0.00	3.08	4	
	9 10	0.86 3.08	0.00 0.00	0.00 0.00	0.00 0.00	0.00 0.00	0.00	0.86		
	8	0.00	0.00	0.00	0.00	0.00	0.00	0.00	0	
	7	0.16	0.00	0.00	0.00	0.00	0.00	0.16	0	
	6	0.00	1.00	0.00	0.00	0.00	0.00	1.00	1	
	5	0.92	0.00	0.00	0.00	0.00	0.00	0.92	1	
	4	2.92	0.00	0.00	0.00	0.00	0.00	2.92	3	
	3	0.00	0.00	0.00	0.00	0.00	0.00	0.00	Ó	
	1 2	0.00 0.67	0.00 0.00	0.00 0.00	0.00	0.00 0.00	0.00	0.00	0	
	K	1.00	0.00	0.00	0.00 0.00	0.00	0.00 0.00	1.00		
MAS (I.S.)		0.00	0.00	0.00	0.00	0.00	0.00	0.00	0	
	otal	120.47	21.48	4.03	3.54	0.00	0.00	149.52	 165	
_	12	<u>29.59</u>	<u>5.45</u>	<u>1.74</u>	<u>1.59</u>	0.00	0.00	38.37	43	
	11	22.25	8.12	0.00	1.95	0.00	0.00	32.32	36	
	10	40.44	3.38	2.29	0.00	0.00	0.00	46.11	51	
	9	28.19	4.53	0.00	0.00	0.00	0.00	32.72	 35	
Т	otal	200.63	13.26	2.15	0.00	0.00	0.00	216.04	250	2
	8	<u>27.78</u>	<u>2.63</u>	<u>0.79</u>	<u>0.00</u>	<u>0.00</u>	<u>0.00</u>	<u>31.20</u>	<u>35</u>	
	7	34.87	1.78	0.00	0.00	0.00	0.00	36.65	42	
	6	24.39	3.71	0.47	0.00	0.00	0.00	28.57	33	
	5	26.21	0.70	0.00	0.00	0.00	0.00	26.91	32	
	4	24.29	1.81	0.00	0.00	0.00	0.00	26.10	30	
	2 3	14.42 14.32	1.71 0.92	0.00 0.00	0.00 0.00	0.00 0.00	0.00	16.13 15.24	19 17	
	1	12.12	0.00	0.89	0.00	0.00	0.00	13.01	15	
	K	20.60	0.00	0.00	0.00	0.00	0.00	20.60	25	
MK-8	TK	1.63	0.00	0.00	0.00	0.00	0.00	1.63	2	
	otal	14.40	0.00	0.00	0.00	0.00	0.00	14.40		
	3	2.37	<u>0.00</u>	<u>0.00</u>	0.00	<u>0.00</u>	0.00	<u>2.37</u>	<u>3</u> 17	
	2	5.33	0.00	0.00	0.00	0.00	0.00	5.33	6	
	1	0.64	0.00	0.00	0.00	0.00	0.00	0.64		
Comptche	K	2.58 3.48	0.00 0.00	0.00 0.00	0.00 0.00	0.00 0.00	0.00 0.00	2.58 3.48	3	
т	otal	<u>0.93</u> 8.00	<u>0.00</u> 0.00	<u>0.00</u> 0.00	<u>0.00</u> 0.00	<u>0.00</u> 0.00	<u>0.00</u> 0.00	0.93 8.00	1 9	
	2 3	1.73	0.00	0.00	0.00	0.00	0.00	1.73	2	
	1	3.63	0.00	0.00	0.00	0.00	0.00	3.63	4	
	к	1.71	0.00	0.00	0.00	0.00	0.00	1.71	2	
Albion	TK	0.00	0.00	0.00	0.00	0.00	0.00	0.00	0	
		<u>MUSD</u>	<u>FB</u>	<u>PA</u>	<u>AV</u>	<u>Ukiah</u>	<u>Other</u>	<u>Totals</u>	<u>(Oct.)</u>	<u>(O</u>

## 2022-23 Total ADA by Attendance Month ADA for each attendance month

						22-23	21-22					22-23	21-22	<u> </u>			22-23	21-22
		<u>Mo. 1</u>	<u>Mo. 2</u>	<u>Mo. 3</u>	<u>Mo. 4</u>	P-1	P-1	<u>Mo. 5</u>	<u>Mo. 6</u>	<u>Mo. 7</u>	<u>Mo. 8</u>	<u>P-2</u>	<u>P-2</u>	<u>Mo. 9</u>	<u>Mo. 10</u>	<u>Mo. 11</u>	Annual	Annual
Albion	TK	0.00	0.00	0.00	0.00	0.00		0.00	0.00	0.00	0.00	0.00		0.00	0.00	0.00	0.00	
	к	1.63	1.59	1.64	1,71	1.71		0.00	0.00	0.00	0.00	0.00		0.00	0.00	0.00	0.00	
	1	3.74	3.67	3.60	3.63	3.63		0.00	0.00	0.00	0.00	0.00		0.00	0.00	0.00	0.00	
	2	2.00	1.85	1.81 0.92	1.73	1.73 0.93		0.00	0.00	0.00	0.00	0.00		0.00	0.00	0.00	0.00	
	Total	8.16	8.01	7.97	8.00	8.00	12.91	0.00	0.00	0.00	0.00	0.00	12.32	0.00	0.00	0.00	0.00	12,18
Compto		2.42	2.59	2.60	2.58	2.58	12.01	0.00	0.00	0.00	0.00	0.00		0.00	0.00	0.00	0.00	14.10
Compici	K	3.84	3.77	3,61	3.48	3.48		0.00	0.00	0.00	0.00	0.00		0.00	0.00	0.00	0.00	
	1	0.84	0.87	0.81	0.64	0.64		0.00	0.00	0.00	0.00	0.00		0.00	0.00	0.00	0.00	
	2	5.74	5.67	5.55	5.33	5.33		0.00	0.00	0.00	0.00	0.00		0.00	0.00	0.00	0.00	
	3	2.95	2.87	<u>2.59</u>	2.37	2.37		0.00	0.00	<u>0.00</u>	0.00	0.00		0.00	0.00	0.00	0.00	
	Total	15.79	15.77	15.16	14.40	14.40	13.33	0.00	0.00	0.00	0.00	0.00	13.27	0.00	0.00	0.00	0.00	12.90
MK-8	TK	1.37	1.46	1.55	1.63	1.63		0.00	0.00	0.00	0.00	0.00		0.00	0.00	0.00	0.00	
	к	19.89	20.38	20.52	20.60	20.60		0.00	0.00	0.00	0.00	0.00		0.00	0.00	0.00	0.00	
	1	12.84	13.39	13.00	13.01	13.01		0.00	0.00	0.00	0.00	0.00		0.00	0.00	0.00	0.00	
	2	17.21	16.98	16.55	16.13	16.13		0.00	0.00	0.00	0.00	0.00		0.00	0.00	0.00	0.00	
	3 4	15.42	15.57 27.51	15.47 26.95	15.24 26.10	15.24		0.00	0.00	0.00	0.00	0.00		0.00	0.00	0.00	0.00	i
	4 5	27.16	27.51	20.95	26.10	26.10 26.91		0.00	0.00	0.00	0.00	0.00		0.00	0.00	0.00	0.00	Í
	6	28.84	28.87	27 02	28.57	28.57		0.00	0.00	0.00	0.00	0.00		0.00	0.00	0.00	0.00	
	7	38.26	38.34	37.97	36.65	36.65		0.00	0.00	0.00	0.00	0.00		0.00	0.00	0.00	0.00	
	8	32.47	32.23	32.11	31.20	31.20		0.00	0.00	0.00	0.00	0.00		0.00	0.00	0.00	0.00	
	Total	220.41	222.42		216.04	216.04	210.11	0.00	0.00	0.00	0.00		206.74	0.00	0.00	0.00		207.32
MHS	9	33.21	33.34	33.30	32.72	32.72		0.00	0.00	0.00	0.00	0.00		0.00	0.00	0.00	0.00	
	10	47.85	48.06	47.30	46.11	46.11		0.00	0.00	0.00	0.00	0.00		0.00	0.00	0.00	0.00	
	11	33.16	33.13	33.02	32.32	32.32		0.00	0.00	0.00	0.00	0.00		0.00	0.00	0.00	0.00	
	12	40.15	<u>39.56</u>	<u>39.50</u>	38.37	<u>38.37</u>		0.00	<u>0.00</u>	0.00	0.00	0.00		0.00	0.00	0.00	0.00	
	Total	154.37	154.09	153.12	149.52	149.52	149.04	0.00	0.00	0.00	0.00	0.00	148.63	0.00	0.00	0.00	0.00	147.76
MAS	TK	0.00	0.00	0.00	0.00	0.00		0.00	0.00	0.00	0.00	0.00		0.00	0.00	0.00	0.00	
	к	1.00	1.00	1.00	1.00	1.00		0.00	0.00	0.00	0.00	0.00		0.00	0.00	0.00	0.00	
	1	0.00	0.00	0.00	0.00	0.00		0.00	0.00	0.00	0.00	0.00		0.00	0.00	0.00	0.00	1
	2	0.00	0.51	0.59	0.67	0.67		0.00	0.00	0.00	0.00	0.00		0.00	0.00	0.00	0.00	1
	3	0.00	0.00	0.00	0.00	0.00		0.00	0.00	0.00	0.00	0.00		0.00	0.00	0.00	0.00	1
	4 5	2.68	2.85 0.85	2.90 0.90	2.92 0.92	2.92 0.92		0.00	0.00	0.00 0.00	0.00	0.00		0.00	0.00	0.00	0.00	
	5 6	1.00	1.00	1.00	1.00	1.00		0.00	0.00	0.00	0.00	0.00		0.00	0.00	0.00	0.00	
	7	0.00	0.00	0.00	0.16	0.16		0.00	0.00	0.00	0.00	0.00		0.00	0.00	0.00	0.00	
	8	0.00	0.00	0.00	0.00	0.00		0.00	0.00	0.00	0.00	0.00		0.00	0.00	0.00	0.00	
	9	1.00	1.00	1.00	0.86	0.86		0.00	0.00	0.00	0.00	0.00		0.00	0.00	0.00	0.00	
	10	2.53	2.77	3.10	3.08	3.08		0.00	0.00	0.00	0.00	0.00		0.00	0.00	0.00	0.00	
	11	1.00	1.00	1.00	1.21	1.21		0.00	0.00	0.00	0.00	0.00		0.00	0.00	0.00	0.00	
	12	0.53	0.77	0.75	0.81	0.81		0.00	0.00	0.00	0.00	0.00		0.00	0.00	0.00	0.00	
	Total	10.42	11.75	12 24	12.63	12 63	21,81	0.00	0.00	0.00	0.00	0.00	21.36	0.00	0.00	0.00	0.00	20.31
SHS	9	0.00	0.00	0.00	0.00	0.00		0.00	0.00	0.00	0.00	0.00		0.00	0.00	0.00	0.00	
	10	0.00	0.00	0.00	0.00	0.00		0.00	0.00	0.00	0.00	0.00		0.00	0.00	0.00	0.00	
	11 12	1.68	1.41	1 27	1 16	1.16		0.00	0.00	0.00	0.00	0.00		0.00	0.00	0.00	0.00	
	Total	<u>1.24</u> 2.92	<u>0.91</u> 2.32	<u>0.77</u> 2.04	<u>0.69</u> 1.86	<u>0.69</u> 1.86	3.68	<u>0.00</u> 0.00	<u>0.00</u> 0.00	<u>0.00</u> 0.00	<u>0.00</u> 0.00	<u>0.00</u> 0.00	2.84	0.00 0.00	<u>0.00</u> 0.00	<u>0.00</u> 0.00	0.00	3,14
TOTAL				411.19				0.00	0.00	0.00	0.00		405.16	0.00	0.00	0.00		403.61
TOTAL		412.07		411.13	702.43	-02.40	- 10.00	0.00	0.00	0.00	0.00	0.00	-103.10	0.00	0.00	0.00	0.00	-03.01

#### 2022-23 Enrollment by District of Residence

Month: 4

WORUT. 4	<b></b>						22-23 Totals		22/23 CBEDS	
	MUSE	<u> FB</u>	<u>PA</u>	<u>AV</u>	<u>Ukiah</u>	<u>Other</u>	To Date		( <u>Oct.</u> )	
Albion TK		0 0	0	0	0	0	0		0	0
K 1		2 0 4 0	0 0	0 0	0 0	0	2		2	4
2		2 0	0	0	0	o	2		2	1
3	= :	<u>1 0</u> 9 0	<u>0</u>	<u>0</u>	<u>0</u>	<u>0</u>	1		1 9	<u>5</u>
Tota			0	0	0	0	9			14
Comptche TK K		3 0	0	0	0	0	3		3	
1		4 0 D 0	0 0	0 0	0 0	0 0	4		4	2 5
2		7 0	Õ	Õ	Ő	Ő	7		6	4
3		<u>2</u> <u>0</u>	<u>0</u>	<u>0</u>	<u>0</u>	<u>0</u>	2 16		<u>3</u> 17	<u>4</u> 15
Tota	10		0	0	0	0				
МК-8 ТК К		20 40	0 0	0 0	0 0	0 0	2 24		2 25	2 16
1	14		1	0	0	0	15		15	18
2			0	Ő	0	0	18		19	15
3			0	0	0	0	17		17	25
4			0 0	0 0	0 0	0 0	29		30 32	29 27
6			1	0	0	0	31		33	40
7	39	9 2	0	0	0	0	41		42	30
8			1	0	<u>0</u>	<u>0</u>	35		35	<u>26</u>
Tota			3	0	0	0	243		250	228
MHS 9 10			0 2	0 0	0 0	0 0	34 49		35 51	48 34
11	24		0	2	0	0	35		36	46
12	3	<u>    6</u>	<u>2</u>	<u>2</u>	<u>0</u>	<u>0</u>	43		<u>43</u>	<u>32</u>
Tota			4	4	0	0	161		165	
MAS (I.S.) TK		0 0	0	0	0	0	0		0	0
K 1		1 0 D 0	0 0	0 0	0 0	0 0				0
2		í 0	ő	Ő	0	Ő	1		1	3
3	(	0 0	0	0	0	0	0		0	3
4		3 0	0	0	0	0	3		3	0
5		10) 1	0 0	0 0	0 0	0 0			1	1
7		i o	Ő	Ő	ů 0	Ő	1		o o	4
8		) 0	0	0	0	0	0		0	5
9 10		1 0	0	0	0	0				2
11	1	40 11	0 0	0 0	0 0	0 0	2		4	3   1
12		<u>1 0</u> 1 2	<u>0</u>	<u>0</u>	Õ	<u>0</u> 0	1 16		1	0 23
Tota	14	4 2	0	0	0	0	16		14	23
SHS 9			0	0	0	0	0		0	Ö
10 11		) 0 5 1	0 0	0 0	0 0	0 0	0		04	1
12		<u>2</u> <u>0</u>	1 1	<u>0</u>	<u>0</u>	<u>0</u>				5
Tota		<u>2</u> <u>0</u> 7 1	1	Ŭ	Ö	ŏ	<u>3</u> 9		<u>3</u> 7	<u>3</u> 9
122 TOTAL	40	41	8	4	0	0	454		462	449
	L							J		

Albion TK K 1 2 3	<u>Mo. 1</u> 0 2 4 3 1	<u>Mo. 2</u> 0 2 4	<u>Mo. 3</u> 0	<u>Mo. 4</u>	<u>Mo. 5</u>	<u>Mo. 6</u>	<u>Mo. 7</u>	Mo. 8	Mo 0	14. 40	Ma. 44	Annual
K 1 2 3	2 4 3	2					1410. 1	1410. 0	<u>INO. 9</u>	<u>INO. 10</u>	<u>Mo. 11</u>	Avg
1 2 3	4 3			0	0	0	0	0	0	0	0	0
23	3	4	2	2	0	0	0	0	0	0	0	2
3		2	4 2	2	0 0	0 0	0 0	0 0	0 0	0 0	0	4
		1	1	1	Ŏ	<u>o</u>	Ŏ	Q	<u>0</u>	<u>0</u>		<u><u>1</u></u>
Total	10	9	9	9	Ō	ō	ō	ō	ō	ō	<u>0</u> 0	9
Comptche TK K	3	3	3 3	3 4	0 0	0 0	0 0	0 0	0	0	0	3
1	4	4	0	0	0	0	0	0	0 0	0 0	0	4
2	6	7	7	7	0	Ő	0	ō	ō	õ	Õ	7
3	3	3	2	2	<u>0</u>	<u>0</u>	<u>3</u>	<u>0</u>	<u>0</u>	<u>0</u>	<u>0</u> 0	<u>3</u>
Total	17	18	15	16	0	0	0	0	0	0		17
МК-8 ТК К	2 24	2 24	2 24	2 24	0 0	0	0	0	0 0	0 0	0	2 24
1	15	14	16	15	0	0	0	0	0	0	0	24 15
2	19	17	18	18	Ō	Ō	Õ	ō	0	Ō	ō	18
3	17	17	17	17	0	0	0	0	0	0	0	17
4 5	30 30	29 30	29 31	29 31	0 0	0 0	0 0	0	0	0	0	29 21
6	33	30	32	31	0	0	0	0	0	0 0	0	31 32
7	42	42	42	41	Ő	Ō	Ő	ŏ	Õ	Ő	Ő	42
8	<u>35</u>	<u>35</u>	<u>35</u>	<u>35</u>	<u>0</u>	<u>0</u>	<u>0</u>	<u>0</u>	<u>0</u>	<u>0</u>	<u>0</u> 0	<u>35</u>
Total	247	242	246	243	0	0	0	0	0	0		245
MHS 9 10	35 51	35 51	35 49	34 49	0 0	0 0	0 0	0 0	0 0	0 0	0	35 50
10	36	36	34	35	0	0	0	ő	0	0	0	35
12	43	<u>43</u>	<u>43</u>	<u>43</u>	<u>0</u>	<u>0</u>	<u>0</u>	Q	<u>0</u>	Q	<u>0</u>	<u>43</u>
Total	165	165	161	161	0	0	0	0	0	0	0	163
MAS TK	0	0	0	0	0	0	0	Ō	0	0	0	0
К 1	1   0	1 0	1 0	1 0	0 0	0 0	0 0	0	0 0	0 0	0	1
2	Ő	. 1	1	1	Ő	0 0	Ő	ŏ	Ő	0	Ő	1
3	0	0	0	0	0	0	0	0	0	0	0	0
4	3	3	3	3	0	0	0	0	0	0	0	3
6		1 1	1	1	0	0	0	0	0	0	0	1
7	i o	, o	O	1	Ő	Ő	Ő	ŏ	ŏ	Ő	Ő	0 0
8	0	0	0	0	0	0	0	0	0	0	0	0
9		1	1	1	0	0	0	0	0	0	0	1
10 11	4	4	4 1	4 2	0 0	0 0	0 0	0	0 0	0 0	0 0	4
12		<u>1</u>	1	2 <u>1</u>	<u>0</u>	<u>0</u>	<u>0</u>	<u>o</u>	<u>0</u>	<u>0</u>		1
Total	13	14	14	16	ō	ō	Ō	ō	ō	ō	<u>0</u> 0	14
SHS 9	0	0	0	0	0	0	0	0	0	0	0	0
10	04	0 5	0 6	0	0 0	0 0	0 0	0	0 0	0 0	0 0	05
12		3	<u>3</u>		<u>0</u>	<u>0</u>	<u>0</u>	Q	<u>0</u>	<u>0</u>		5 <u>3</u>
Total	<u>3</u> 7	<u>3</u> 8	<u>9</u>	<u>3</u> 9	Ō	Ō	ō	ō	0	ō	<u>0</u> 0	8
TOTAL Enroll	459	456	454	454	0	0	0	0	0	0	0	456

#### MENDOCINO GRAMMAR SCHOOL STUDENT BODY ACCOUNT 2022-2023 MONTHLY SUMMARY PERIOD: DECEMBER 2022

	BALANCE	INCOME	EXPENSE	NEW BALANCE
KINDERGARTEN	0.00			0.00
1st GRADE	20.00			20.00
2nd GRADE	-72.84			-72.84
3rd GRADE	122.50			122.50
4-5 GRADES	151.34			151.34
COMPTCHE SCHOOL	0.78			0.78
GENERAL STUDENT BODY	3.55			3.55
MULTI-PURPOSE STAGE	45.07			45.07
To be Reimbursed MUSD	-225.00			-225.00
TOTAL	45.40	0.00	0.00	45.40

#### MENDOCINO HIGH SCHOOL STUDENT BODY ACCOUNT 2022-2023 MONTHLY SUMMARY PERIOD: DECEMBER 2022

DESCRIPTION	Begin Balance	Income	Expenses	Ending Balance
GENERAL FUNDS				
Athletic Travel/Requests	1199.68			1199.68
Athletics - Officials only	4292.80	150.00	150.00	4292.80
CTE Art	854.00	500.00		1354.00
CTE Media	0.00	150.00		150.00
CTE Woodshop	949.83	1350.00		2299.83
Facilities (key dep)	1908.05			1908.05
Library	96.20			96.20
MCHS General	1693.11	ŀ	575.00	1118.11
MCHS Outdoor Leadership	493.15			493.15
MCHS Yearbook	560.00			560.00
PACT Testing	525.00			525.00
PSAT/SAT workbooks	1485.00			1485.00
Request (donations/interest)	164.07	2.79		166.86
Sober Grad	2164.49			2164.49
Skate Ramp Fund	500.87	İ		500.87
SONAR	4431.34			4431.34
Store	160.33			160.33
Student Council	1776.51	124.00	1065.06	835.45
Youth Prevention	92.50			92.50
CLASSES				
Class of 16	500.00			500.00
Class of 19	306.26			306.26
Class of 21	327.48			327.48
Class of 22	990.29			990.29
Class of 23	1698.82			1698.82
Class of 24	1891.38			1891.38
Class of 25	1164.41			1164.41
FALL SPORTS				
Boys Soccer	238.76		t/:	238.76
Football	134.12			134.12
Girls Soccer	25.00			25.00
Volleyball	891.85			891.85
WINTER SPORTS				
Boys Basketball	1641.75			1641.75
Girls Basketball	3066.31		879.00	2187.31
SPRING SPORTS				
Baseball	500.00			500.00
Golf	1000.00			1000.00
Softball	367.73	· · · · · · · · · · · · · · · · · · ·		367.73
Tennis	64.97			64.97
Track	0.00			0.00
CLUB				
Amnesty	387.87			387.87

Art Club	542.85			542.85
Body Positive	0.00			0.00
Chorus	152.21			152.21
CSF	737.59			737.59
Culinary	4702.62	665.00		5367.62
Electronics	1121.69	20.00		1141.69
Horticulture/Botany Club	2129.35	128.00		2257.35
Improv club	334.07			334.07
Interact Club-Activity	4203.36			4203.36
Interact Club-Administrative	2793.10			2793.10
Leadership	56.44			56.44
Model U.N.	1457.74			1457.74
Multi-Cultural Club	305.00			305.00
Radio	2545.83	26.46	1274.30	1297.99
Science Club	126.09			126.09
S.E.A. Club	30.00			30.00
Workability/Cardinal Express	146.41			146.41
Yearbook	3180.19	· · · · · · · · · · · · · · · · · · ·		3180.19
Yoga Club	0.00			0.00
A/E WEEK			-	0.00
AE WEEK Art Center	25.00			25.00
AE WEEK Ashland	0.00			0.00
AE WEEK Biking	0.00			0.00
AE WEEK Celebration of Self	144.69			144.69
AE WEEK Coastal Adventures	15.00			15.00
AE WEEK College Tours	370.25	-		370.25
AE WEEK Creative Writing	0.00			0.00
AE WEEK Culinary	94.31			94.31
AE WEEK Drivers Ed Class	300.00			300.00
AW WEEK E-Lab	45.00			45.00
AE WEEK Engineering Extravaganza	857.30		·	857.30
AE WEEK First Responder Academy	1403.29			1403.29
AE WEEK Learning in La-La Land	237.27		<u> </u>	237.27
AE WEEK Media Film	0.00	· · · · ·		0.00
AE WEEK San Francisco	634.00			634.00
AE WEEK Sierra Adventure	0.00			0.00
AE WEEK Top Sail	0.00			0.00
AE WEEK Volunteer Crew	76.14			76.14
AE WEEK Washington DC	1392.67			1392.67
AE WEEK Wind Surfing	181.07	<b>—</b> —		181.07
AW WEEK Woodworking	0.00			0.00
AE WEEK Yosemite Institute	-5048.75			-5048.75
AE WEEK Reserve	99.84			99.84
TO BE REFUNDED	0.00			0.00
TOTAL	63935.55	3116.25	3943.36	63108.44

#### California State University East Bay Memorandum of Understanding and Agreement to Provide Student Teacher Placements to University Students

This agreement is between the <u>Mendocino Unified School District</u> ("District") and the <u>California State University</u>, <u>East Bay</u> ("University"), who may be referred to collectively as the parties. This Agreement describes and confirms the expectations and responsibilities of the Parties regarding the Student Teacher Program through which University students enrolled in a credentialing program ("Student Teachers") will gain experience in the public school setting.

#### **TERM OF THE AGREEMENT**

This Agreement shall remain in effect for a term of 5 years beginning <u>December 8, 2022</u> and ending <u>June 30, 2027</u>, unless terminated sooner. Either party may terminate this Agreement on 30 days' written notice to the other party; provided, however, that credential candidates shall be allowed to conclude any ongoing assignments. Performance under this Agreement shall be reviewed annually, and the parties may agree to annual extensions after expiration of the initial term.

#### DISTRICT AND SCHOOL ADMINISTRATOR RESPONSIBILITIES

- 1. The District will provide the Student Teachers with supervised experience. The District's Designated Supervisor(s) will hold an appropriate degree, credential or license in the specified field, if any is required for that field, and at least five years' experience in that field. The Supervisor will provide the Student Teacher with at least two hours of face-to-face supervision per week for the duration of the Student Placement. Supervision may be shared among more than one qualified District staff member.
- 2. The District will designate a member of its staff to participate with the University's designee in planning, implementing, and coordinating the Student Teacher Program.
- 3. The District will maintain complete records and reports on each Student Teacher's performance and provide an evaluation to the University on forms the University shall provide.
- 4. The District may, in its sole discretion, refuse to accept as a participant in the Student Teacher Program any University student assigned to participate, and, upon request of the District, University shall withdraw the assignment of any University student participant.
- 5. After the District accepts the assignment of a Student Teacher, the District may terminate the Student Teacher for "good cause." "Good cause" may include, but is not limited to failure to perform satisfactorily, refusal to follow District administrative policies, procedures, rules and regulations, or violation of any federal or state law. The District will immediately notify University in writing if it terminates an assignment. The District reserves the right to ban anyone from District facilities when the District finds, in its sole discretion that the presence of the person poses a threat or disrupts operations. University is responsible for informing its student participants of the provisions of this Section. District will immediately notify University, if District knows or suspects any professional or ethical or legal violations. University will cooperate with District in any investigation concerning the reported violation.
- 6. District shall, on any day when a Student Teacher is receiving training at its facilities, arrange for the Student Teacher to receive any necessary emergency health care or first

aid for accidents occurring in its facilities. Except as provided in this paragraph, District shall have no obligation to furnish medical care, surgical care or other health care to any Student Teacher.

#### **UNIVERSITY RESPONSIBILITIES**

- 1. University will work collaboratively with the District's HR department, school site administration, and staff in the assignment of the Student Teacher.
- 2. University will confer regularly with District and site administration and district-employed mentor/liaison through meetings, telephone calls, and/or e-mail.
- 3. University will immediately notify appropriate District and site administration if University administration has knowledge of or suspects any professional or ethical violations by a Student Teacher in the school. University and District agree they will cooperate in any investigation concerning the reported violation.
- 4. University will guarantee that Student Teachers and university supervisors have appropriate tuberculosis and fingerprinting clearance, including subsequent arrest notification service.
- 5. University will instruct Student Teachers in state laws regarding child abuse reporting, sexual harassment and professional conduct.
- 6. University supervisors will conduct systematic and regular observations of Student Teachers' performances in the District's classrooms.
- 7. University will be responsible for ensuring that Student Teachers have appropriate insurance coverage.
- 8. The UNIVERSITY will assure that the student shall have completed the necessary educational prerequisites, to be eligible for supervised fieldwork including proof of negative TB test current within one year of supervised fieldwork and issuance of finger print clearance.

#### STUDENT TEACHER RESPONSIBILITIES

- 1. Provide the District with the following documentation:
  - a. a copy of the letter from the University assigning the student to the District.
  - b. a background check fingerprint clearance report.
  - c. a negative tuberculosis test result, and
- 2. Comply with all applicable terms and provisions of this Agreement while serving as a Student Teacher.
- 3. Comply with the District's policies and procedures, and applicable state and federal laws and regulations while serving as a Student Teacher.
- 4. Provide services to District pupils only under the direct supervision of District staff.
- 5. Maintain the confidentiality of pupil information. No Student Teacher will have access to or have the right to receive any District pupil records, except to the extent necessary in the regular course of assisting in providing services to pupils as part of the Student Teacher program. The discussion, transmission, or narration in any form by Student Teachers of any individually identifiable pupil information, educational, medical or otherwise, which is obtained in the course of the Student Teacher program is forbidden except as a necessary part of the practical Student Teacher experience. Otherwise, Student Teachers shall use de-identified information only (and not personally identifiable)

pupil information) in any discussions about the Student Teacher experience with University, its employees, agents or others.

#### STATUS OF DISTRICT AND UNIVERSITY STUDENTS

The parties expressly understand and agree that all University students serving as Student Teachers in District schools pursuant to this Agreement are doing so for educational purposes only, and Student Teachers are not considered employees of the District for any purpose, including, but not limited to, compensation for services, welfare and pension benefits, or workers' compensation insurance. It is the responsibility of University to provide notice to its student participants of the provisions of this Section. The provisions of this Section shall survive the termination or expiration of this Agreement.

#### LIABILITY INSURANCE & WORKERS' COMPENSATION

The University shall take out and maintain a "claims-made" policy of general liability and professional liability insurance (including personal injury with limits not less than \$1 million per loss and damage to property of others up to \$5,000 per incident), with extended reporting period of three (3) years, covering Student Teachers, and naming District as an additional named insured under such insurance policy or policies. Further, University agrees to maintain professional and comprehensive general liability insurance, with no exclusion for molestation or abuse, at a minimum of Five Million Dollars (\$5,000,000) per occurrence and Twenty-Five Million Dollars (\$25,000,000) in aggregate throughout the course of this Agreement.

Further, University shall provide written notice that should any of the above described policies be cancelled before the expiration thereof, notice will be delivered in accordance with the policy provisions. University also agrees to maintain statutory Workers' Compensation coverage on Student Teachers, any individuals characterized as employees of University and instructors working at District pursuant to this Agreement at all times during the course of this Agreement.

University shall provide certificates evidencing all coverage referred to in this Section within thirty (30) days of execution of this Agreement and thereafter, on an annual basis. If the coverage is on a claims-made basis, University hereby agrees that not less than thirty (30) days prior to the effective date of termination of University's current insurance coverage or termination of this Agreement, University shall either purchase three (3) year tail coverage per claim or provide proof of continuous coverage in the above stated amounts for all claims arising out of incidents occurring prior to termination of University's current coverage or prior to termination of this Agreement, as applicable, and provide District a certificate of insurance evidencing such coverage.

The University is permissibly self-insured through the State of California for automobile liability.

The District shall be named as an additional insured or covered party on the liability coverages maintained by the University set forth above, and such coverages shall be primary to any coverages maintained by the District. Limits of liability for each type of liability coverage shall be at least \$5 million per claim per occurrence/ \$25 million aggregate.

#### NO WORKERS' COMPENSATION LIABILITY

The Parties agree that the District is not to assume, nor shall it assume by this Agreement any liability under the California Workers' Compensation Insurance and Safety Act for, by or on behalf of any Student Teacher or University employees while they are on the premises of the District or while performing any duty whatsoever under the terms of the Agreement or while going to or from any of the Student Teacher placement sites. University shall provide written notice to each Student Teacher regarding the lack of coverage of Workers' Compensation insurance by the District.

#### **INDEMNIFICATION**

University shall defend, indemnify and hold District and its officials, employees and agents, harmless from and against any and all liability, loss, expense, attorneys' fees, or claims for injury or damages arising out of the performance of this Agreement, but only in proportion to and to the extent such liability, loss, expense, attorneys' fees, or claims for injury or damages are caused by or result from the negligent or intentional acts or omissions of University, its officials, agents, or employees.

District shall defend, indemnify and hold University, its officials, employees and agents, harmless from and against any and all liability, loss, expense, attorneys' fees, or claims for injury or damage arising out of the performance of this Agreement but only in proportion to and to the extent such liability, loss, expense, attorneys' fees, or claims for injury or damages are caused by or result from the negligent or intentional acts or omissions of District, its officials, agents, or employees.

#### **ADDITIONAL PROVISIONS**

- 1. Nothing contained in this Agreement shall be deemed or construed to create a joint venture, partnership, principal-agent or employment relationship between the parties and neither party shall have the authority to bind the other party for any purpose.
- 2. This Agreement and the rights and obligations of the parties shall be governed and construed by the laws of the State of California. Any lawsuit concerning or arising out of this Agreement shall be venued in the county in which the District is located.
- 3. This Agreement supersedes all prior and contemporaneous agreements and understandings between the parties, both oral and written, with respect to its subject matter and constitutes the complete agreement and understanding between the parties, unless modified in a writing executed by both parties.
- 4. In the event of a dispute between the parties arising from this Agreement, the parties agree to mediate the dispute before initiating litigation. The Parties agree that with regard to any dispute or claim related to this Agreement, prior to the initiation of a lawsuit or other legal action, they shall and must, in good faith, submit the claim or dispute to mediation with any mutually agreeable neutral. The costs of the neutral will be split equally between the Parties. The prevailing party shall be entitled to recovery from the losing party the prevailing party's reasonable expenses (fees and costs) incurred in the lawsuit or legal action as allowed by law.
- 5. If any provision of this Agreement is determined to be invalid or unenforceable, that provision shall be amended to achieve as nearly as possible the same effect as the original provision, and the remainder of this Agreement shall remain in full force and effect.
- 6. No delay or failure by either party to act in the event of a breach or default hereunder shall be construed as a waiver of that or any succeeding breach or a waiver of the provision itself.

- 7. This Agreement may be executed in any number of counterparts, each of which shall be an original as against any party whose signature appears and all of which together shall constitute one and the same instrument.
- 8. The District is aware of and informed about the hazards currently known to be associated with the novel coronavirus referred to as "COVID-19". The District is familiar with and informed about the Centers for Disease Control and Prevention (CDC) current guidelines regarding COVID-19 as well as applicable federal, state and local governmental directives regarding COVID-19. The District, to the best of its knowledge and belief, is in compliance with those current CDC guidelines and applicable governmental directives. If the current CDC guidelines or applicable government directives are modified, changed or updated, the District will take steps tocomply with the modified, changed or updated guidelines or directives. If at any time the District becomes aware that it is not in compliance with CDC guidelines or an applicable governmental directive, it will notify the University of that fact.

Signed by DISTRICT:	Signed by UNIVERSITY:
Ву:	Ву:
Name:	Name:Robert Williams
Title:	Title:Dean, CEAS
Date:	Date:
By:	Ву:
Name:	Name:Chris Chamberlain
Title:	Title:Interim Associate Dean
Date:	Date:

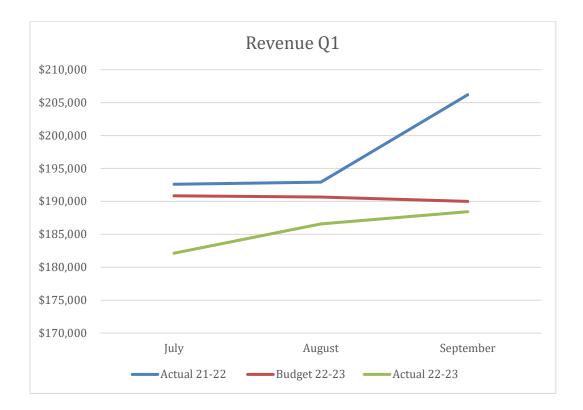


#### MCN Manager's First Quarter 2022-2023 Report MUSD Board of Directors January 6<sup>th</sup>, 2023

#### **First Quarter**

- Revenue
- a. Revenue for Q1 22-23 was \$557,142 compared to \$591,711 for Q1 21-22 and a budgeted amount of \$571,503.

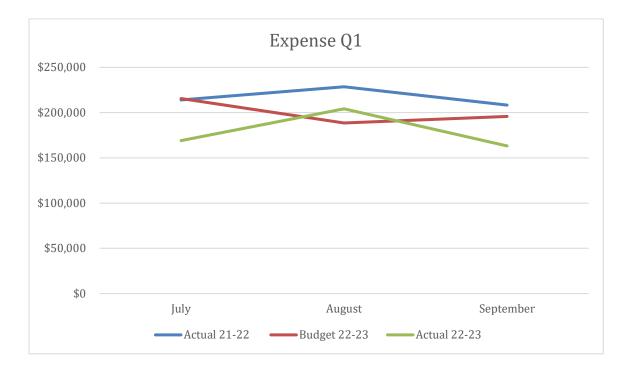
	Actual 21-22	Budget 22-23	Actual 22-23
July	\$192,601	\$190,845	\$182,131
August	\$192,918	\$190,659	\$186,577
September	\$206,192	\$189,999	\$188,434
Total	\$591,711	\$571,503	\$557,142





- Expense
- a. Expense for Q1 22-23 was \$536,600 compared to \$650,970 for Q1 21-22 and a budgeted amount of \$599,878.

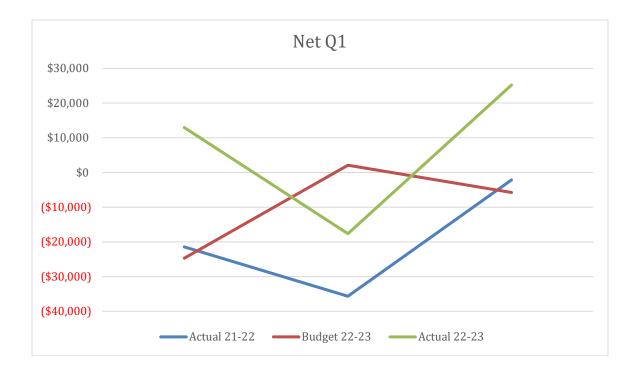
	Actual 21-22	Budget 22-23	Actual 22-23
July	\$214,044	\$215,562	\$169,163
August	\$228,589	\$188,567	\$204,218
September	\$208,337	\$195,749	\$163,219
Total	\$650,970	\$599,878	\$536,600





- Net
- a. Profit for Q1 22-23 was \$20,542 compared to loss of (\$59,259) for Q1 21-22 and a budgeted amount of (\$28,375).

	Actual 21-22	Budget 22-23	Actual 22-23
July	(\$21,443)	(\$24,717)	\$12,968
August	(\$35,671)	\$2,092	(\$17,641)
September	(\$2,145)	(\$5,750)	\$25,215
Total	(\$59,259)	(\$28,375)	\$20,542





**10700 Ford Street P.O. Box 2445** Mendocino, CA 95460 (707) 937-1444 • (800) 796-3896 www.mcn.org • manager@mcn.org

#### 1. Quarter 1 Analysis

- There was a difference in July revenue of over \$10,000. Most of the difference can be accounted for, due to the fact we were unable to bill for extra email storage. Extra email storage accounts for roughly \$6500 a month in revenue.
- Expenses for July were down. This is due in part to lower payroll costs, advertising costs, postage, utilities, legal fees, and telecom services. The loss of 39 Fusion customers also reduced our operating expenses.
- The expenses for August increased slightly due to a renewal of liability insurance, server leases, and DSL modem purchases.
- Fusion customer losses are now within the range predicted. We think that this is mostly due to customers switching to Open Air. Monthly numbers have been volatile and difficult to predict because of changes to our services, as well as competition moving into the area.
- Legacy DSL service was officially discontinued by AT&T in October of 2020. Legacy DSL was discontinued by Sonic as of June 30<sup>th</sup>, 2022. Ikano was able to pick up some of these customers as Sonic extended the deadline to July 15<sup>th</sup>, 2022. However, only ten of 46 customers were able to be converted.
- In Q1 22-23, MCN was able to increase its reserves despite the inability to accept new orders, due to short staffing (operations and management positions). It is still unclear yet if there will be deficit spending in the remainder of the current fiscal year.

#### 2. Connectivity

- Net loss of Fusion customers was 39 in Q1 22-23 compared to a net loss of 47 in Q1 21-22 and a budgeted loss of 45 customers for Q1 22-23. About 1/3 of these, are losses that have switched to Open Air.
- Net gain of 3 Open Air Customers this quarter.
- Net gain of 19 customers in this quarter across all platforms. (~Three months of no new orders)
- Net customer loss was 52 in Q1 22-23 compared to a net customer loss of 21 in Q1 21-22. This is mostly due to the discontinuation of Legacy DSL.

#### 3. Digital Voice

- Net Digital Voice extensions is 42 Q1 22-23 compared to 37 in Q1 21-22.
- Net Digital Voice customer loss was 10 this quarter.

#### 4. Open Air Access Points

- No new access points were added in this quarter. However, infrastructure has been placed at Bald Hill for the Seakay Wireless acquisition which we are planning to switchover on January 1<sup>st</sup>.
- We have renewed our efforts in contracting new access point locations for Open Air going forward.



### TARBELL FAMILY FOUNDATION

December 27, 2022

Mendocino K-8 PO Box 226 Mendocino, CA 95460-0226

#### **Re: General and Unrestricted**

Dear Sir or Madam:

Tarbell Family Foundation is pleased to enclose a check in the amount of \$500 as a grant to your organization for the above purpose. This grant is made per the request of Lucille Lawrence. This grant is subject to the terms set forth in the attached Grant Terms and, by cashing the grant check, you are indicating that you agree to its terms.

Please send receipts, grant confirmations, or other correspondence regarding this contribution to the address listed below.

Tarbell Family Foundation wishes you and your organization every success in your important work. If you have any questions concerning this grant agreement, please contact Foundation Source, the administrator for Tarbell Family Foundation, at (855) 376-3207.

Sincerely,

Foundation Source Administrator, Tarbell Family Foundation

Address for Grant Acknowledgements	
James Tarbell	
15168 Caspar Road, Box 14	
Caspar, CA 95420	

#### **GRANT TERMS**

Grantor: Tarbell Family Foundation (the "Grantor")

Grant Recipient: Mendocino K-8 (the "Grantee")

Grant Amount: \$500

Grant Purpose: General and Unrestricted (the "Purpose")

- a. <u>Tax Status</u>: The Grantee represents and warrants that it is an exempt governmental unit treated as a public organization under Internal Revenue Code Section 509(a)(1).
- b. Expenditure of Funds: This is an unrestricted grant to the Grantee. The Grantee will utilize the grant funds only for educational, scientific, literary or other charitable purposes. This grant is not earmarked to support or carry on any voter registration drive, or to influence legislation or the outcome of any election. Thus, any use of grant funds by the Grantee for such activities constitutes a decision of the Grantee that is wholly independent of the Grantor. The rules governing private foundations require that the Grantee not use any of the grant funds to satisfy a charitable pledge or obligation of any person or organization other than the Grantor, or to provide any tangible economic benefit to any of the Grantor's officers, directors, trustees, substantial contributors, or the family members of the foregoing individuals (collectively, the "Insiders").
- c. <u>Return of Grant Funds</u>: The Grantee agrees to return the enclosed grant if the Grantee is no longer recognized by the IRS as having the above tax-exempt status or if the grant funds are not expended for the purposes described above. If required, grant funds should be returned to the Grantor c/o Foundation Source at 55 Walls Drive, 3rd Floor, Fairfield, CT 06824-5163.
- d. <u>Control:</u> If the Grantor or its Insiders, acting separately or together, "controls" the Grantee (or any of its supported organizations), additional terms apply. Here, "control" means the ability to require the Grantee (or any of its supported organizations) to make or refrain from making an expenditure, or to perform or prevent it from performing any act which significantly affects its operations. If the Grantee believes that such control exists, the Grantee agrees to notify the Grantor immediately and may need to return the grant funds unless mutually agreed upon terms are reached. Any notification required under this paragraph shall be sent to the Grantor at the address listed in Paragraph c.
- e. <u>Other Terms</u>: These Grant Terms encompass the entire agreement between the parties and supersede all previous understandings and agreements between the parties, whether oral or written. This grant is subject to these Grant Terms; by cashing the grant check, the Grantee indicates its agreement to these terms. If check is not cashed within 180 days, it will be voided.

Surplus/(Deficit)	Total Expenditures	Total Revenue Expenditures	Lu Misc to Balance Chg in student acct bal 1x COVID \$0.75 Reimb Unpaid Meal writeoff fr gen fd	Federal Reimb. PBR \$0.08 Lunch Reimb. State Reimb. (est)	Cash Sales	Total Meals Served Avg Meals/Day	Free Lunch Reduced Lunch Paid Breakfast Free Breakfast Reduced Breakfast	Mendocino Unified School District Cafeteria Financial Report 2022-23 <u>Jul/Aug</u> Days/month 8
Surplus(Deficit) 21-22 Surplus(Deficit) 20-21 Surplus(Deficit) 19-20 Surplus(Deficit) 19-19 Surplus(Deficit) 17-18	Benefits Supplies Non-Cap Equipment Food Travel & oper, exp. Indirect costs	Salaries	Lunch Breakfast In fd	Lunch Breakfast	Lunch Snack Breakfast	AugMealsDay 21-22 AugMealsDay 20-21 Aug MealsDay 19-20 Aug MealsDay 18-19 AugMealsDay 17-18	Subtotal Lunch Subtotal Breakfast	chool District Cafete
-\$1,735,43 -\$6,758,75 -8234,28 -18423,93 -11141,79 -\$14,488,70		\$ <u>9,864.94</u> \$5,692.67	\$ 2,552.54 \$ 1,078.98	\$3,998,47 \$1,334,53 \$99,92	\$ 572 47			ria Financ <u>Jul</u>
	•••••••		ର ର	<del>69 69 69</del>	174,00 \$ 579,50 \$ 47,00 \$	<b>1.926</b> <b>241</b> 204 252 195 187.2 152	1,249 1,249 677 677	ancial Repo <u>Jul/Aug</u> 8
\$16,394.34 -\$11,443.15 -12520.33 -22437.07 -10555.11 -\$7,029.93	~~~~~~~~	\$ 25,601.83 \$ \$ 10,424.71 \$	6.257.80 \$ 3,139.83 \$	9,823.38 3.886,79 245.28 \$	443.50 \$ 1,587.00 \$ 218.25 \$	5,037 240 194 272 272 223 201.2 187	3,066 3,066 1,971 1,971	
-\$7,158,74 -\$8,100,17 -13786.05 -26472,71 -13561.6 -\$80,998.41		\$ 23,025.30 \$ 10,504.26	5,025,70 3,329,69		348.00 1,891.50 205.25	4,556 217 191 285 172 191.5 191.5	2,465 2,465 2,091 2,091	21 21
-\$7,792.49 -\$9,542.63 -12936.49 -25599.66 -71396.13 -\$9,103.49	\$ 6,249,25 \$ 608,23 \$ 8,915,37 \$ 8,915,37 \$ 26,197,56	\$ 18,405.07 \$ 10,424.71	\$ 4,426.14 \$ 2,312.94	\$6,950.27 \$2,863.45 \$173.52	\$ 302.50 \$ 1,230.00 \$ 146.25	3,621 226 233 274 234 234 234 244.4 197	2,169 2,169 1,452 1,452	16
-\$13,708.20 -\$13,819,53 -\$7904.93 -20919.79 -\$287.5 -\$6,637.84		\$ 13,567.95 \$ 10,783.65	\$ 3,239.53 \$ 1,738.12	\$5,084.29 \$2,151.30 \$126.96	\$ 250.00 \$ 853.50 \$ 124.25	2,678 223 247 247 247 247 247 247 247 247 247 247	1,587 1,587 1,091 1,091	<u>Dec</u> 12
\$0.00 -\$6,558.58 -1356-3.3 -1356-3.3 -25723.6 -11960.89 -\$10,697.73		69 69	64 64	\$\$ \$\$ \$\$	<del>69 69 69</del>			
Ē		69 69	о с <u>а</u>	64 64 64	чч 9 9 9 9 9 9	0 206 228 228 246 198.3 203	0 0 0 0	18
\$0.00 -\$7,352,19 -12655.06 -21533.53 -5332,7 -\$8,541.40		· ·	، ، دە دە	 Са са са	а. С	0 233 243 230 242.5 242.5 242.5	0 0 0 0	15
<b>\$0.00</b> -\$6,123,42 -10140,17 -29480,17 -11979,63 -\$8,950,69	1		- 0		• • •	0 0 233 226 226 226 226 226 216.5 216.5	0 0 0 0	<u>Mar</u> 23
\$0.00 -\$4,450,75 -12551,31 -24556,05 -7784,73 -\$8,619,08		ମ ' '	69 69 1 1	· · ·	, , , , , ,	0 262 206 297 298,4	0 0 0 0	<u>Apr</u> 15
\$0.00 -\$2,477,38 -12869,95 -26481,6 -6305,44 -\$6,880,76		<b>୬</b> ୬	ю ю 	<b>60 69 69</b>	69 69 69 1 1 1	28		<u>May</u> 22
	69 69 69 69 69 69 69 69	69 69	<del>ന</del> ന	ର ର ର	<del>(A (A (A</del>	0 237 224 284 284 285 285	0 0 0 0	¥ S
\$0.00 -\$14,476.42 -11326.42 -22875.75 -8609.77 -\$14,832.55	The state of the state of the state	, , ,	• <del>•</del> • • • •	••••	1 1 1	0 202 209 207 207 1 770	0 0 0 0	0 UDL
-\$46,789,20 -\$91,102,97 -138489,32 -264503,91 -107917,29 -\$104,780.58		90,465.09 90,465.09 47,830.00	5 21.501.71 5 11,599.56 5 -		5 1,518.00 5 6,141.50 5 741.00	17,818 99 221 242 233 218.1 193	10,536 7,282	<u>Totai</u> 180

MyDocs/Cafe/22-23/Profit Loss 1/12/23 ms

## Callan

September 30, 2022 Mendocino County Employees' Retirement Association

Investment Measurement Service Quarterly Review

## Table of ContentsSeptember 30, 2022

Active Management Overview	
Foreword	2
Domestic Equity Overview	3
International Equity Overview	4
Domestic Fixed-Income Overview	5

#### **Asset Allocation and Performance**

Foreword	7
Actual vs. Target Asset Allocation	8
Investment Manager Returns	10
Quarterly Total Fund Attribution	16
Total Fund Ranking	21
Total Fund vs. Callan Public Fund Sponsor Database	22

#### **Domestic Equity**

Domestic Equity Composite	26
Vanguard S&P 500 Index	30
Fidelity Low Priced Stock	33
Janus Enterprise	36
Prudential Small Cap Value	39
AB US Small Growth	42

#### **International Equity**

International Equity Composite	46
EuroPacific	51
Harbor International	55
Oakmark International	59
Mondrian International	63
T. Rowe Price Intl Small Cap	67
NinetyOne	71

# Domestic Fixed Income76Dodge & Cox Income79PIMCO82

## Infrastructure 86 JP Morgan Infrastructure 87

## Table of ContentsSeptember 30, 2022

Real Estate	
Real Estate Composite	89
RREEF Private	90
Barings Core Property Fund	91
Capital Markets Review	92
Callan Research/Education	108
Definitions	
General definitions	112
Disclosures	118

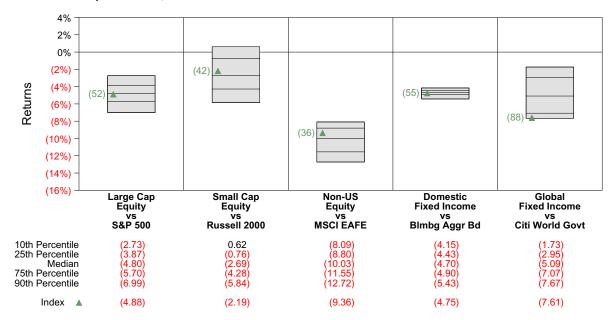
Active Management Overview

#### Market Overview Active Management vs Index Returns

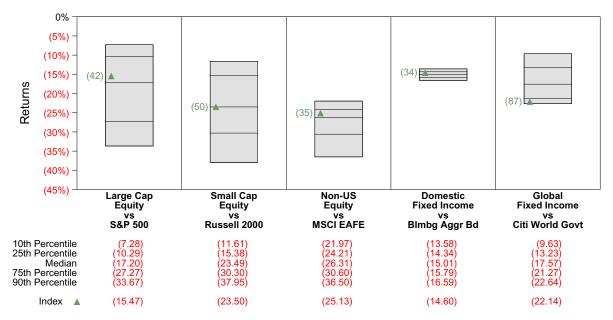
#### Market Overview

The charts below illustrate the range of returns across managers in Callan's Mutual Fund database over the most recent one quarter and one year time periods. The database is broken down by asset class to illustrate the difference in returns across those asset classes. An appropriate index is also shown for each asset class for comparison purposes. As an example, the first bar in the upper chart illustrates the range of returns for domestic equity managers over the last quarter. The triangle represents the S&P 500 return. The number next to the triangle represents the ranking of the S&P 500 in the Large Cap Equity manager database.

#### Range of Mutual Fund Returns by Asset Class One Quarter Ended September 30, 2022

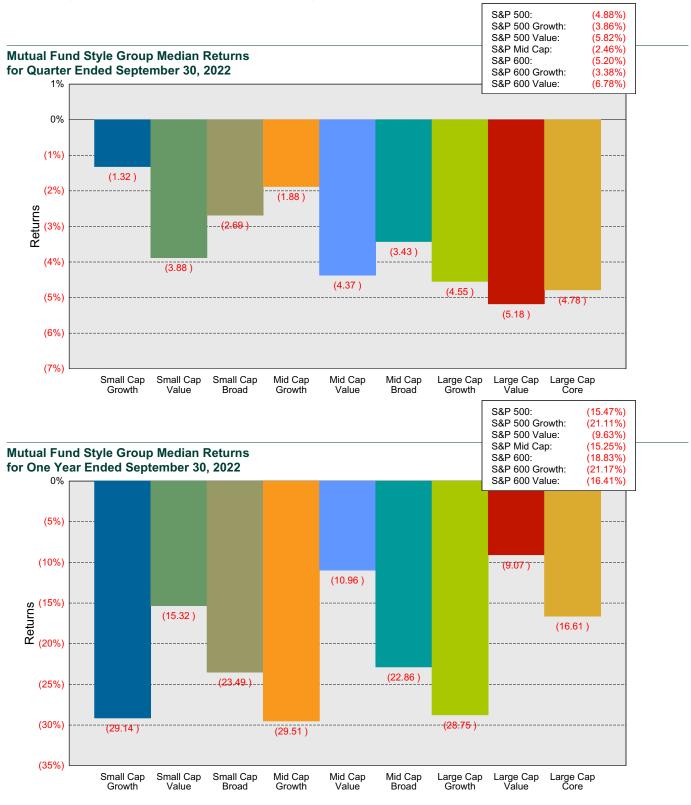


#### Range of Mutual Fund Returns by Asset Class One Year Ended September 30, 2022



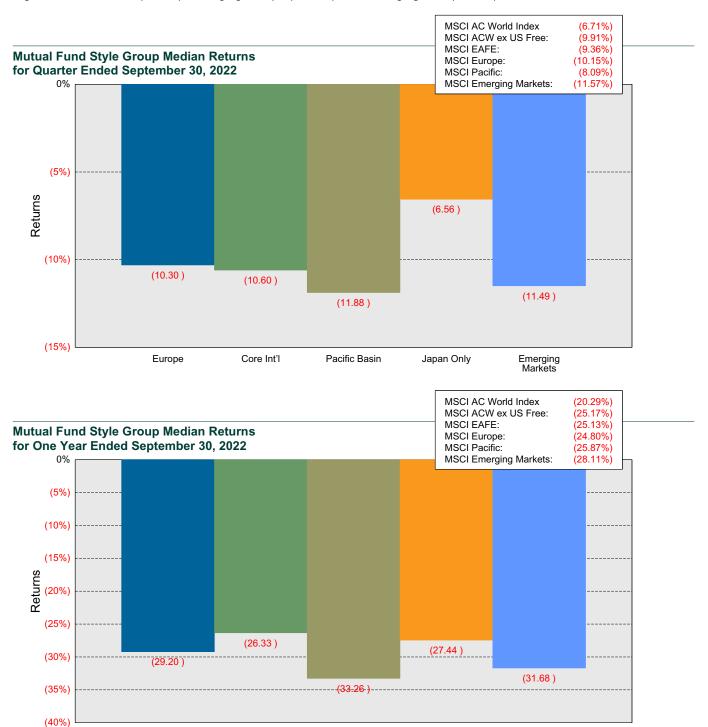
#### Domestic Equity Active Management Overview

The S&P 500 Index sank 4.9% in 3Q and is down 23.9% year-to-date (YTD). Returns were quite mixed across sectors with Energy (+2.3%) and Consumer Discretionary (+4.4%) posting positive results and Communication Services (-12.7%) and Real Estate (-11.0%) delivering the lowest returns. Somewhat counterintuitively, value underperformed growth (Russell 1000 Value:-5.6%; Russell 1000 Growth: -3.6%), but value remains ahead on a YTD basis (Russell 1000 Value:-17.8%; Russell 1000 Growth: -30.7%). Small caps outperformed large (Russell 2000: -2.2%; Russell 1000: -4.6%), narrowing the YTD differential (Russell 2000: -25.1%; Russell 1000: -24.6%).



#### International Equity Active Management Overview

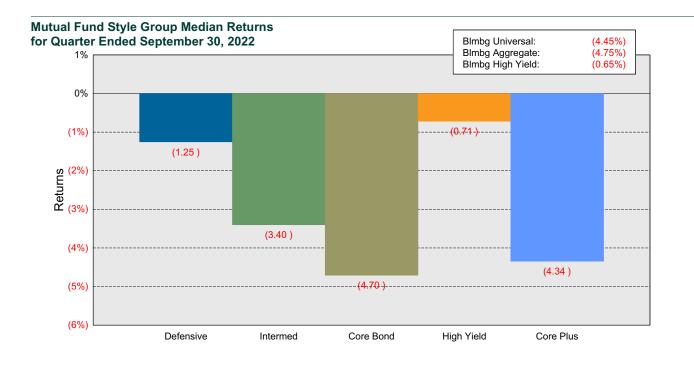
The MSCI ACWI ex USA Index fell 9.9% (Local: -4.9%), bringing its YTD loss to 26.5% (Local: -16.2%). The U.S. dollar continued to strengthen, benefiting from its safe haven status as well as attractive interest rates relative to other developed markets. The yen and euro lost 6% versus the greenback and the British pound fell 8%. Across developed market countries, losses were broad-based with several posting double-digit declines. As in the U.S., value (MSCI ACWI ex USA Value: -10.4%) underperformed growth (MSCI ACWI ex USA Growth: -9.4%). Unlike the U.S., no sectors delivered a positive return in 3Q. Emerging markets (MSCI Emerging Markets: -11.6%; Local: -8.2%) underperformed developed markets for the quarter but returns were mixed across countries. China (MSCI China: -22.5%) was one of the worst performers while several countries posted positive returns; two of the best were India (+6.5%) and Brazil (+8.5%). Returns were also mixed across regions: Latin America (+3.6%), Emerging Europe (-12.4%), and Emerging Asia (-14.0%).

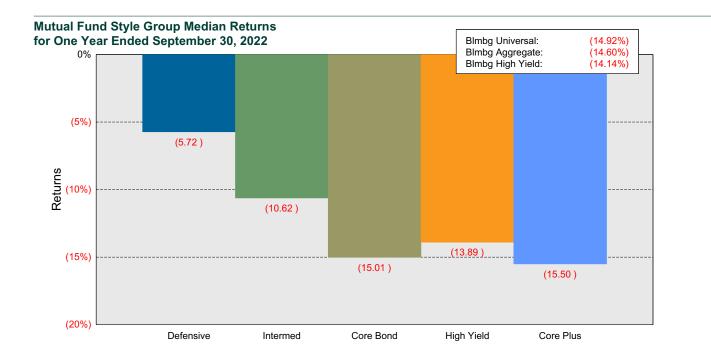


Europe Core Int'l Pacific Basin Japan Only Emerging Markets

#### Domestic Fixed Income Active Management Overview

The 10-year U.S. Treasury briefly touched an intra-quarter high of 4.0% in late September, the highest since 2008, before closing the quarter at 3.83%. At quarter-end, the yield curve was inverted by about 40 bps. with the 10-year at 3.8% and the 2-year at 4.2%. The Bloomberg US Aggregate Bond Index fell 4.8% in 3Q, bringing its YTD loss to 14.6%, a historical worst for the first nine months of a year. Mortgages and corporates underperformed U.S. Treasuries, with mortgage-backed securities doing especially poorly, underperforming like-duration U.S. Treasuries by 160 bps on poor technicals and rising rates. The yield-to-worst of the Aggregate Index climbed to 4.75%, up sharply from 1.75% at the beginning of the year. TIPS (Bloomberg TIPS: -5.1%; -13.6% YTD) were not immune from the sell-off. High yield corporates (Bloomberg High Yield: -0.6%) fared better, but the Index is down a similar 14.7% YTD.





Asset Allocation and Performance

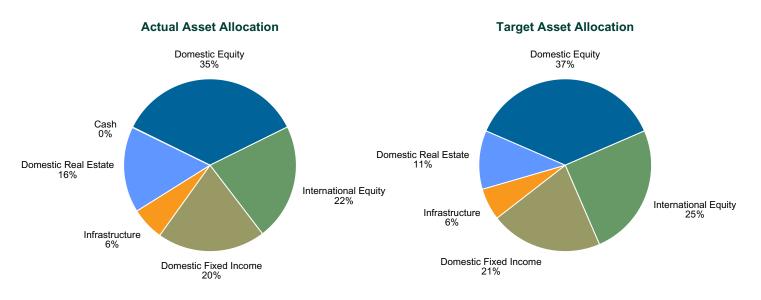
# ASSET ALLOCATION AND PERFORMANCE

## Asset Allocation and Performance

This section begins with an overview of the fund's asset allocation at the broad asset class level. This is followed by a top down performance attribution analysis which analyzes the fund's performance relative to the performance of the fund's policy target asset allocation. The fund's historical performance is then examined relative to funds with similar objectives. Performance of each asset class is then shown relative to the asset class performance of other funds. Finally, a summary is presented of the holdings of the fund's investment managers, and the returns of those managers over various recent periods.

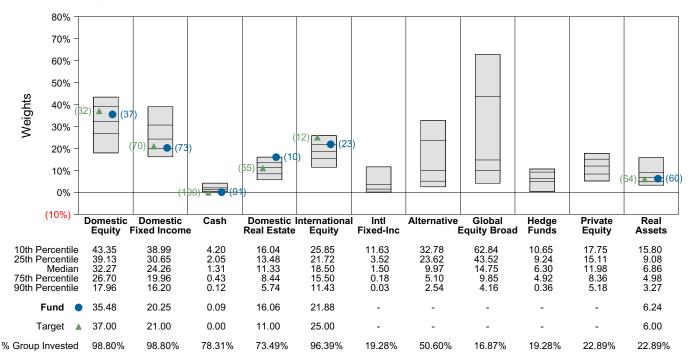
# Actual vs Target Asset Allocation As of September 30, 2022

The top left chart shows the Fund's asset allocation as of September 30, 2022. The top right chart shows the Fund's target asset allocation as outlined in the investment policy statement. The bottom chart ranks the fund's asset allocation and the target allocation versus the Callan Public Fund Sponsor Database.



Asset Class	\$000s Actual	Weight Actual	Target	Percent Difference	\$000s Difference
Domestic Equity	205,272	35.5%	37.0%	(1.5%)	(8,777)
International Equity	126,570	21.9%	25.0%	(3.1%)	(18,058)
Domestic Fixed Income	117,158	20.3%	21.0%	(0.7%)	(4,329)
Infrastructure	36,100	6.2%	6.0%	0.2%	( <mark>4,329</mark> ) 1,389
Domestic Real Estate	92,898	16.1%	11.0%	5.1%	29.261
Cash	513	0.1%	0.0%	0.1%	513
Total	578,511	100.0%	100.0%		

Asset Class Weights vs Callan Public Fund Sponsor Database



# **Investment Manager Asset Allocation**

The table below contrasts the distribution of assets across the Fund's investment managers as of September 30, 2022, with the distribution as of June 30, 2022. The change in asset distribution is broken down into the dollar change due to Net New Investment and the dollar change due to Investment Return.

	September 3	0, 2022			June 30, 2	2022
	Market Value	Weight	Net New Inv.	Inv. Return	Market Value	Weight
Domestic Equities	\$205,271,900	35.48%	\$(1,425,000)	\$(10,353,077)	\$217,049,977	34.89%
Large Cap Equities	\$145,221,387	25.10%	\$(1,425,000)	\$(7,371,156)	\$154,017,543	24.76%
Vanguard S&P 500 Index	145,221,387	25.10%	(1,425,000)	(7,371,156)	154,017,543	24.76%
Mid Cap Equities	\$31,487,836	5.44%	\$0	\$(1,409,865)	\$32,897,702	5.29%
Fidelity Low Price Stocks	16,104,775	2.78%	0	(766,601)	16,871,376	2.71%
Janus Enterprise	15,383,061	2.66%	0	(643,264)	16,026,326	2.58%
Small Cap Equities	\$28,562,676	4.94%	\$0	\$(1,572,056)	\$30,134,733	4.84%
Prudential Small Cap Value	14,710,269	2.54%	0	(1,129,656)	15,839,925	2.55%
AB Small Cap Growth	13,852,407	2.39%	0	(442,400)	14,294,807	2.30%
International Equities	\$126,569,960	21.88%	\$(4,000,000)	\$(16,673,755)	\$147,243,715	23.67%
Europacific	24,531,217	4.24%	1,000,000	(2,418,471)	25,949,689	4.17%
Harbor International	27,551,432	4.76%	1,000,000	(3,073,855)	29,625,287	4.76%
Oakmark International	24,208,368	4.18%	0	(3,986,777)	28,195,145	4.53%
Mondrian International	20,029,709	3.46%	(6,000,000)	(3,296,083)	29,325,792	4.71%
T. Rowe Price Intl Small Cap	17,768,216	3.07%	Ó	(2,116,409)	19,884,625	3.20%
NinetyOne	12,481,018	2.16%	0	(1,782,160)	14,263,178	2.29%
Domestic Fixed Income	\$117,157,820	20.25%	\$(3,000,000)	\$(5,534,656)	\$125,692,476	20.21%
Dodge & Cox Income	58,965,564	10.19%	(1,000,000)	(2,493,782)	62,459,347	10.04%
PIMČO	58,192,256	10.06%	(2,000,000)	(3,040,873)	63,233,129	10.17%
Infrastructure	\$36,100,059	6.24%	\$0	\$74,876	\$36,025,184	5.79%
IFM Global Infrastructure	18,029,962	3.12%	0	74,876	17,955,086	2.89%
JP Morgan Infrastructure	18,070,098	3.12%	0	0	18,070,098	2.90%
Real Estate	\$92,897,689	16.06%	\$450,000	\$(1,978,508)	\$94,426,197	15.18%
RREEF Private Fund	47,694,385	8.24%	450,000	(382,321)	47,626,706	7.66%
Barings Core Property Fund	43,453,304	7.51%	0	(1,596,187)	45,049,491	7.24%
625 Kings Court	1,750,000	0.30%	0	0	1,750,000	0.28%
Cash	\$513,392	0.09%	\$(1,072,892)	\$(28,428)	\$1,614,712	0.26%
Total Fund	\$578,510,821	100.0%	\$(9,047,892)	\$(34,493,549)	\$622,052,262	100.0%

#### **Asset Distribution Across Investment Managers**

The table below details the rates of return for the Fund's investment managers over various time periods ended September 30, 2022. Negative returns are shown in red, positive returns in black. Returns for one year or greater are annualized. The first set of returns for each asset class represents the composite returns for all the fund's accounts for that asset class.

Re	turns for Period	s Ended Septer	nber 30, 2022		
	Last Quarter	Last Year	Last 3 Years	Last 5 Years	Last 7 Years
Domestic Equties Russell 3000 Index	<b>(4.84%)</b> (4.46%)	<b>(17.23%)</b> (17.63%)	<b>8.52%</b> 7.70%	<b>8.69%</b> 8.62%	<b>10.82%</b> 10.90%
Large Cap Equities Vanguard S&P 500 Index S&P 500 Index	(4.89%) (4.88%)	(15.49%) (15.47%)	8.14% 8.16%	9.21% 9.24%	11.38% 11.40%
Mid Cap Equities Fidelity Low Priced Stock Russell MidCap Value Idx	(4.54%) (4.93%)	(12.49%) (13.56%)	8.12% 4.50%	6.09% 4.76%	7.71% 7.66%
Janus Enterprise (1) Russell MidCap Growth Idx	(4.01%) (0.65%)	(18.70%) (29.50%)	4.79% 4.26%	9.01% 7.62%	11.72% 9.54%
Small Cap Equities Prudential Small Cap Value (2) MSCI US Small Cap Value Idx Russell 2000 Value Index	(7.13%) (4.79%) (4.61%)	(15.13%) (13.34%) (17.69%)	5.99% 5.17% 4.72%	1.99% 3.51% 2.87%	6.70% 7.52% 7.42%
AB US Small Growth (3) Russell 2000 Growth Index	<mark>(3.09%)</mark> 0.24%	(39.61%) (29.27%)	4.14% 2.94%	7.89% 3.60%	10.93% 7.12%

## (1) Switched share class in July 2016.

(2) Switched share class in September 2015.

(3) Switched to a mutual fund in September 2015.



The table below details the rates of return for the Fund's investment managers over various time periods ended September 30, 2022. Negative returns are shown in red, positive returns in black. Returns for one year or greater are annualized. The first set of returns for each asset class represents the composite returns for all the fund's accounts for that asset class.

Return	Returns for Periods Ended September 30, 2022								
	Last 10 Years	Last 15 Years							
Domestic Equties Russell 3000 Index	<b>11.59%</b> 11.39%	<b>8.16%</b> 7.92%							
Mid Cap Equities Fidelity Low Priced Stock Russell MidCap Value Idx Janus Enterprise (1) Russell MidCap Growth Idx	9.40% 9.44% 12.71% 10.85%	7.43% 6.81% 9.33% 8.01%							
Small Cap Equities	10.00 /	0.0170							
AB US Small Growth (2) Russell 2000 Growth Index	10.77% 8.81%	9.18% 6.82%							

(1) Switched share class in July 2016.

(2) Switched to a mutual fund in September 2015.



The table below details the rates of return for the Fund's investment managers over various time periods ended September 30, 2022. Negative returns are shown in red, positive returns in black. Returns for one year or greater are annualized. The first set of returns for each asset class represents the composite returns for all the fund's accounts for that asset class.

	Last	1	Last	Last	Last
	Last Quarter	Last Year	3 Years	5 Years	7 Years
International Equities	(11.97%)	(29.93%)	(1.58%)	(1.85%)	2.55%
MSCI ACWI ex-US Index	(9.80%)	(24.79%)	(1.07%)	(0.34%)	3.78%
EuroPacific	(9.33%)	(32.85%)	(1.24%)	(0.23%)	3.75%
Harbor International (1)	(10.40%)	(27.27%)	(1.18%)	(1.96%)	1.69%
Oakmark International (2)	(14.14%)	(30.30%)	(3.60%)	(4.75%)	1.83%
Mondrian International	(14.45%)	(24.63%)	(3.81%)	(2.86%)	1.19%
MSCI EAFE Index	(9.36%)	(25.13%)	(1.83%)	(0.84%)	2.84%
MSCI ACWI ex-US Index	(9.80%)	(24.79%)	(1.07%)	(0.34%)	3.78%
T. Rowe Price Intl Small Cap	(10.64%)	(37.18%)	1.65%	0.81%	-
MSCI ACWI ex US Small Cap	(8.37%)	(28.93%)	0.38%	(0.56%)	3.98%
NinetyOne	(12.68%)	(28.18%)	(1.94%)	(2.00%)	-
MSCI Emerging Markets Index	(11.57%)	(28.11%)	(2.07%)	(1.80%)	3.88%
Domestic Fixed Income	(4.41%)	(14.65%)	(2.42%)	0.20%	1.39%
Blmbg Aggregate Index	(4.75%)	(14.60%)	(3.26%)	(0.27%)	0.54%
Dodge & Cox Income	(3.99%)	(13.63%)	(1.74%)	0.67%	1.84%
PIMČO	(4.82%)	(15.65%)	(3.14%)	(0.30%)	0.92%
BImbg Aggregate Index	(4.75%)	(14.60%)	(3.26%)	(0.27%)	0.54%
Infrastructure	0.21%	7.31%	-	-	-
IFM Global Infrastructure	0.42%	-	-	-	-
JP Morgan Infrastructure	0.00%	6.86%	-	-	-
NFI-ODCE Equal Weight Net	0.79%	21.70%	12.13%	9.87%	9.42%
	(2.00%)	40.070/	10.58%	0.06%	0.020/
Real Estate Real Estate Custom Benchmark (3	<mark>(2.09%)</mark> )(4) 0.79%	<b>18.37%</b>	10.58% 12.13%	<b>9.06%</b> 9.87%	<b>8.83%</b> 9.58%
RREEF Private	(0.80%)	21.70% 23.72%	12.13%	9.87% 10.28%	9.56%
Barings Core Property Fund	(3.54%)	13.49%	8.31%	7.47%	7.75%
NFI-ODCE Equal Weight Net	0.79%	21.70%	12.13%	9.87%	9.42%
625 Kings Court	0.00%	4.08%	16.89%	15.39%	16.24%
Total Fund	(5.68%)	(14.71%)	4.97%	4.75%	6.84%
Total Fund Benchmark*	(4.97%)	(12.88%)	4.82%	5.26%	7.15%

\* Current Quarter Target = 37.0% Russell 3000 Index, 25.0% MSCI ACWI xUS GD, 21.0% Blmbg Aggregate, 11.0% NCREIF NFI-ODCE Eq Wt Net and 6.0% NCREIF NFI-ODCE Eq Wt Net.

(1) Switched share class in June 2016.

(2) Switched to CIT in November 2015.

(3) Real Estate Custom Benchmark is 50% NAREIT Composite Index and 50% NFI-ODCE Equal Wt Net through 12/31/2011;
20% NAREIT Composite Index and 80% NFI-ODCE Equal Wt Net through 12/31/2016 and NFI-ODCE Equal Wt Net thereafter.
(4) 3Q benchmark performance has been carried over from 2Q 2020.

The table below details the rates of return for the Fund's investment managers over various time periods ended September 30, 2022. Negative returns are shown in red, positive returns in black. Returns for one year or greater are annualized. The first set of returns for each asset class represents the composite returns for all the fund's accounts for that asset class.

	Last	Last	
	10	15	
	Years	Years	
International Equities	2.89%	1.08%	
MSCI ACWI ex-US Index	3.48%	0.44%	
EuroPacific	4.53%	2.34%	
Harbor International (1)	2.12%	0.67%	
Oakmark International (2)	3.75%	2.45%	
Mondrian International	1.70%	-	
MSCI EAFE Index	3.67%	0.61%	
MSCI ACWI ex-US Index	3.48%	1.04%	
Domestic Fixed Income	1.49%	3.43%	
Blmbg Aggregate Index	0.89%	2.74%	
Dodge & Cox Income	1.91%	3.83%	
PIMCO	1.05%	-	
BImbg Aggregate Index	0.89%	2.74%	
Real Estate	9.67%	5.83%	
Real Estate Custom Benchmark (3)(4)	10.17%	6.94%	
RREEF Private	10.85%	6.23%	
Barings Core Property Fund	8.41%	-	
NFI-ODCE Equal Weight Net	10.26%	5.89%	
625 Kings Court	16.69%	10.33%	
Total Fund	7.09%	5.52%	
Total Fund Benchmark*	7.13%	5.42%	

\* Current Quarter Target = 37.0% Russell 3000 Index, 25.0% MSCI ACWI xUS GD, 21.0% Blmbg Aggregate, 11.0% NCREIF NFI-ODCE Eq Wt Net and 6.0% NCREIF NFI-ODCE Eq Wt Net.

(1) Switched share class in June 2016.

(2) Switched to CIT in November 2015.

(3) Real Estate Custom Benchmark is 50% NAREIT Composite Index and 50% NFI-ODCE Equal Wt Net through 12/31/2011; 20% NAREIT Composite Index and 80% NFI-ODCE Equal Wt Net through 12/31/2016 and NFI-ODCE Equal Wt Net thereafter. (4) 3Q benchmark performance has been carried over from 2Q 2020.

The table below details the rates of return for the Fund's investment managers over various time periods. Negative returns are shown in red, positive returns in black. Returns for one year or greater are annualized. The first set of returns for each asset class represents the composite returns for all the fund's accounts for that asset class.

	12/2021-				
	9/2022	2021	2020	2019	2018
Domestic Equties	(24.20%)	27.45%	20.87%	29.71%	(6.04%)
Russell 3000 Index	(24.62%)	25.66%	20.89%	31.02%	(5.24%)
Large Cap Equities					
Vanguard S&P 500 Index	(23.88%)	28.69%	18.39%	31.46%	(4.42%)
S&P 500 Index	(23.87%)	28.71%	18.40%	31.49%	(4.38%)
Mid Cap Equities					
Fidelity Low Priced Stock	(17.44%)	24.52%	9.32%	25.66%	(10.75%)
Russell MidCap Value Idx	(20.36%)	28.34%	4.96%	27.06%	(12.29%)
Janus Enterprise (1)	(23.26%)	17.50%	20.44%	35.40%	(0.81%)
Russell MidCap Growth Idx	(31.45%)	12.73%	35.59%	35.47%	(4.75%)
Small Cap Equities					
Prudential Small Cap Value (2)	(19.89%)	41.79%	(2.96%)	19.09%	(18.82%)
MSCI US Small Cap Value Idx	(18.68%)	30.61%	2.04%	22.29%	(12.94%)
Russell 2000 Value Index	(21.12%)	28.27%	4.63%	22.39%	(12.86%)
AB US Small Growth (3)	(40.68%)	9.72%	54.10%	36.26%	(0.60%)
Russell 2000 Growth Index	(29.28%)	2.83%	34.63%	28.48%	(9.31%)

(1) Switched share class in July 2016.

(2) Switched share class in September 2015.

(3) Switched to a mutual fund in September 2015.



The table below details the rates of return for the Fund's investment managers over various time periods. Negative returns are shown in red, positive returns in black. Returns for one year or greater are annualized. The first set of returns for each asset class represents the composite returns for all the fund's accounts for that asset class.

	12/2021- 9/2022	2021	2020	2019	2018
International Equities		6.37%	15.49%	23.32%	(17.36%)
International Equities MSCI ACWI ex-US Index	<b>(29.93%)</b>	<b>6.37%</b> 8.29%	1 <b>5.49%</b> 11.13%	<b>23.32%</b> 22.13%	• • • •
MSCI ACVVI ex-US IIIdex	(26.18%)	0.29%	11.13%	22.13%	(13.77%)
EuroPacific	(32.09%)	2.84%	25.27%	27.40%	(14.91%)
Harbor International (1)	(27.74%)	9.60%	11.17%	22.63%	(17.89%)
Oakmark International (2)	(30.50%)	8.38%	7.03%	24.23%	(23.51%)
Mondrian International	(24.66%)	6.51%	0.36%	18.48%	(12.71%)
MSCI EAFE Index	(27.09%)	11.26%	7.82%	22.01%	(13.79%)
MSCI ACWI ex-US Index	(26.18%)	8.29%	11.13%	22.13%	(13.77%)
	(/				(1211177)
T. Rowe Price Intl Small Cap	(37.24%)	8.25%	38.67%	25.96%	(17.63%)
MSCI ACWI ex US Small Cap	(29.37%)	12.93%	14.24%	22.42%	(18.20%)
Nin et .On e		(0.00%)	40 449/	00.04%	
NinetyOne	(28.03%)	(0.28%)	16.41%	20.91%	(15.80%)
MSCI Emerging Markets Index	(27.16%)	(2.54%)	18.31%	18.44%	(14.57%)
Domestic Fixed Income	(14.44%)	(0.88%)	9.27%	9.00%	(0.28%)
Blmbg Aggregate Index	(14.61%)	(1.54%)	7.51%	8.72%	0.01%
Dodge & Cox Income	(13.26%)	(0.91%)	9.45%	9.73%	(0.31%)
PIMCO	(15.59%)	(0.84%)	8.88%	8.26%	(0.26%)
Blmbg Aggregate Index	(14.61%)	(1.54%)	7.51%	8.72%	0.01%
1	4 4 5 0/				
Infrastructure	4.15%	-	-	-	-
IFM Global Infrastructure	4.22%	-	-	-	-
JP Morgan Infrastructure	4.08%	-	-	-	-
Real Estate	8.69%	22.04%	0.54%	6.42%	6.90%
Real Estate Custom Benchmark (3		21.88%	0.75%	5.18%	7.30%
RREEF Private	11.83%	23.88%	1.12%	6.26%	7.41%
Barings Core Property Fund	5.70%	18.98%	(0.32%)	6.02%	6.34%
NFI-ODCE Equal Weight Net	13.34%	21.88%	0.75%	5.18%	7.30%
625 Kings Court	2.70%	44.26%	5.27%	20.04%	7.51%
Total Fund	(18.35%)	14.54%	15.70%	20.48%	(6.87%)
Total Fund Benchmark*	(17.04%)	14.32%	14.31%	20.50%	(5.07%)
TOLAI FUNU DENCHMARK	(17.04%)	14.32%	14.31%	20.30%	(3.07%)

\* Current Quarter Target = 37.0% Russell 3000 Index, 25.0% MSCI ACWI xUS GD, 21.0% Blmbg Aggregate, 11.0% NCREIF NFI-ODCE Eq Wt Net and 6.0% NCREIF NFI-ODCE Eq Wt Net.

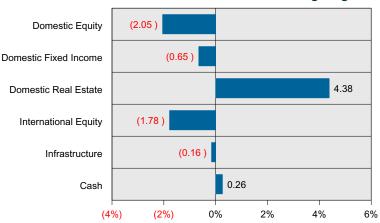
(1) Switched share class in June 2016.

(2) Switched to CIT in November 2015.

(3) Real Estate Custom Benchmark is 50% NAREIT Composite Index and 50% NFI-ODCE Equal Wt Net through 12/31/2011;
20% NAREIT Composite Index and 80% NFI-ODCE Equal Wt Net through 12/31/2016 and NFI-ODCE Equal Wt Net thereafter.
(4) 3Q benchmark performance has been carried over from 2Q 2020.

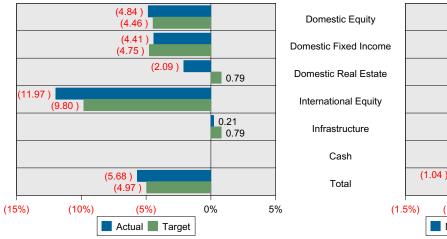
# **Quarterly Total Fund Relative Attribution - September 30, 2022**

The following analysis approaches Total Fund Attribution from the perspective of relative return. Relative return attribution separates and quantifies the sources of total fund excess return relative to its target. This excess return is separated into two relative attribution effects: Asset Allocation Effect and Manager Selection Effect. The Asset Allocation Effect represents the excess return due to the actual total fund asset allocation differing from the target asset allocation. Manager Selection Effect represents the total fund impact of the individual managers excess returns relative to their benchmarks.



Asset Class Under or Overweighting

## Actual vs Target Returns







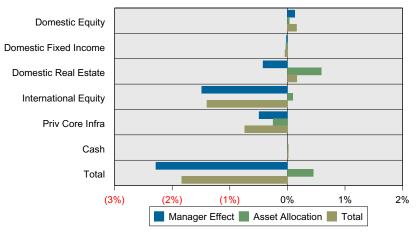
#### **Relative Attribution Effects for Quarter ended September 30, 2022**

Asset Class	Effective Actual Weight	Effective Target Weight	Actual Return	Target Return	Manager Effect	Asset Allocation	Total Relative Return
Domestic Equity	35%	37%	(4.84%)	(4.46%)	(0.13%)	(0.01%)	(0.14%)
Domestic Fixed Income		21%	(4.41%)	(4.75%)	0.07%	(0.00%)	<mark>(0.14%)</mark> 0.07%
Domestic Real Estate	15%	11%	(2.09%)	`0.79%´	(0.44%)	0.25%	(0.19%)
International Equity	23%	25%	(11.97%)	(9.80%)	(0.50%)	0.09%	(0.42%)
Infrastructure	6%	6%	0.21%	0.79%	(0.03%)	(0.01%)	(0.04%)
Cash	0%	0%	0.00%	0.00%	0.00%	0.01%	0.01%
Total			(5.68%) =	(4.97%) +	(1.04%) +	0.33%	(0.71%)

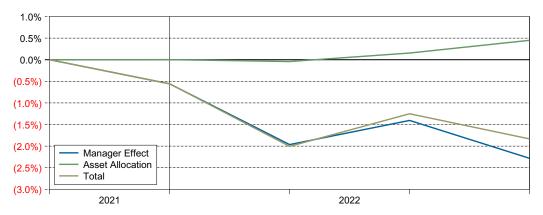
# Cumulative Total Fund Relative Attribution - September 30, 2022

The charts below accumulate the Total Fund Attribution Analysis (shown earlier) over multiple periods to examine the cumulative sources of excess total fund performance relative to target. These cumulative results quantify the longer-term sources of total fund excess return relative to target by asset class. These relative attribution effects separate the cumulative sources of total fund excess return into Asset Allocation Effect and Manager Selection Effect.

#### **One Year Relative Attribution Effects**



#### **Cumulative Relative Attribution Effects**



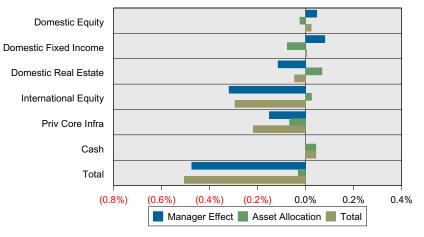
## **One Year Relative Attribution Effects**

Asset Class	Effective Actual Weight	Effective Target Weight	Actual Return	Target Return	Manager Effect	Asset Allocation	Total Relative Return
Domestic Equity	37%	37%	(17.25%)	(17.63%)	0.13%	0.03%	0.16%
Domestic Fixed Income	e 21%	21%	(14.66%)	(14.60%)	(0.02%)	(0.03%)	(0.04%)
Domestic Real Estate	13%	11%	`18.37%´	21.70%	(0.42%)	0.59%	<b>`</b> 0.16%´
International Equity	25%	25%	(29.93%)	(24.79%)	(1.49%)	0.09%	(1.40%)
Priv Core Infra	5%	5%	`7.31%´	21.70%	(0.49%)	(0.25%)	(0.74%)
Cash	0%	0%	0.00%	0.00%	0.00%	0.01%	0.01%
Total			(14.71%) =	(12.88%) +	(2.28%) +	0.45%	(1.83%)

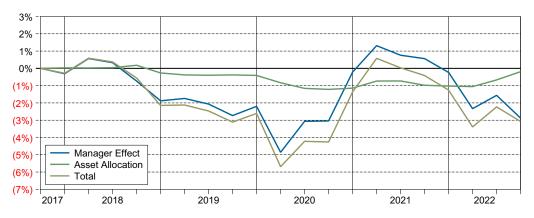
# Cumulative Total Fund Relative Attribution - September 30, 2022

The charts below accumulate the Total Fund Attribution Analysis (shown earlier) over multiple periods to examine the cumulative sources of excess total fund performance relative to target. These cumulative results quantify the longer-term sources of total fund excess return relative to target by asset class. These relative attribution effects separate the cumulative sources of total fund excess return into Asset Allocation Effect and Manager Selection Effect.

#### **Five Year Annualized Relative Attribution Effects**



#### **Cumulative Relative Attribution Effects**



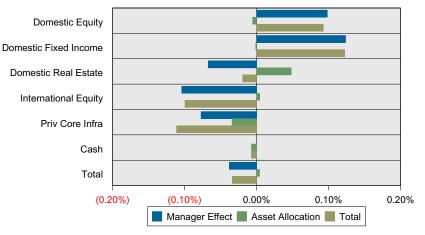
## **Five Year Annualized Relative Attribution Effects**

Asset Class	Effective Actual Weight	Effective Target Weight	Actual Return	Target Return	Manager Effect	Asset Allocation	Total Relative Return
Domestic Equity	39%	38%	8.69%	8.62%	0.05%	(0.02%)	0.02%
Domestic Fixed Incom		22%	0.20%	(0.27%)	0.08%	(0.08%)	0.00%
Domestic Real Estate	11%	11%	9.06%	<b>`</b> 9.87%´	(0.11%)	0.07%	(0.05%)
International Equity	28%	28%	(1.85%)	(0.34%)	(0.32%)	0.02%	(0.29%)
Priv Core Infra	1%	1%	-	-	(0.15%)	(0.07%)	(0.22%)
Cash	0%	0%	(0.00%)	(0.00%)	0.00%	0.04%	0.04%
Total			4.75% =	5.26% ·	+ (0.47%) +	(0.03%)	(0.51%)

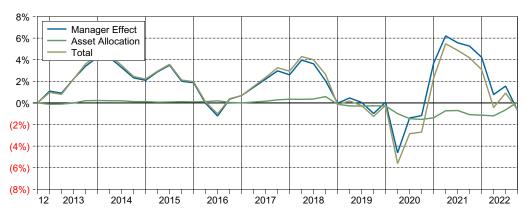
# Cumulative Total Fund Relative Attribution - September 30, 2022

The charts below accumulate the Total Fund Attribution Analysis (shown earlier) over multiple periods to examine the cumulative sources of excess total fund performance relative to target. These cumulative results quantify the longer-term sources of total fund excess return relative to target by asset class. These relative attribution effects separate the cumulative sources of total fund excess return into Asset Allocation Effect and Manager Selection Effect.

#### **Ten Year Annualized Relative Attribution Effects**



#### **Cumulative Relative Attribution Effects**

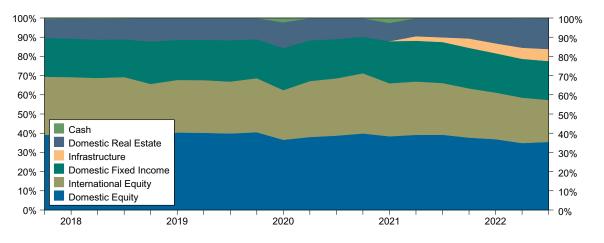


## **Ten Year Annualized Relative Attribution Effects**

Asset Class	Effective Actual Weight	Effective Target Weight	Actual Return	Target Return	Manager Effect	Asset Allocation	Total Relative Return
Domestic Equity	39%	38%	11.58%	11.39%	0.10%	(0.01%)	0.09%
Domestic Fixed Income	e 23%	24%	1.49%	0.89%	0.12%	(0.00%)	0.12%
Domestic Real Estate	10%	10%	9.67%	10.17%	(0.07%)	0.05%	(0.02%)
International Equity	27%	27%	2.89%	3.48%	(0.10%)	0.00%	(0.10%)
Priv Core Infra	1%	1%	-	-	(0.08%)	(0.03%)	(0.11%)
Cash	0%	0%	0.00%	0.00%	0.00%	(0.01%)	(0.01%)
Total			7.09% =	7.13%	+ (0.04%) +	0.00%	(0.03%)

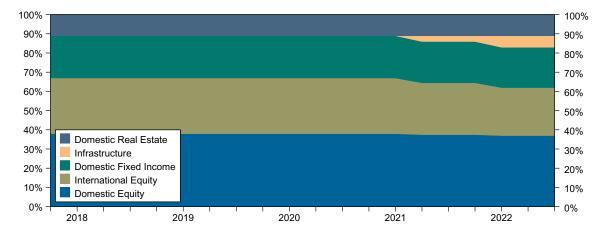
# **Actual vs Target Historical Asset Allocation**

The Historical asset allocation for a fund is by far the largest factor explaining its performance. The charts below show the fund's historical actual asset allocation, the fund's historical target asset allocation, and the historical asset allocation of the average fund in the Callan Public Fund Sponsor Database.

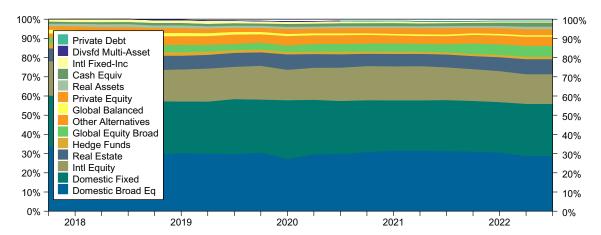


## **Actual Historical Asset Allocation**

## **Target Historical Asset Allocation**



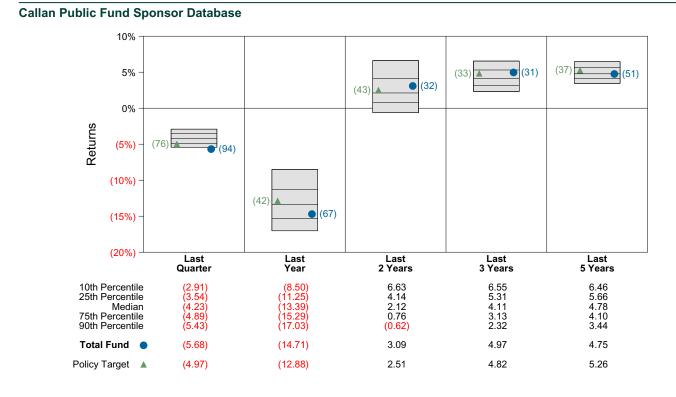
#### Average Callan Public Fund Sponsor Database Historical Asset Allocation



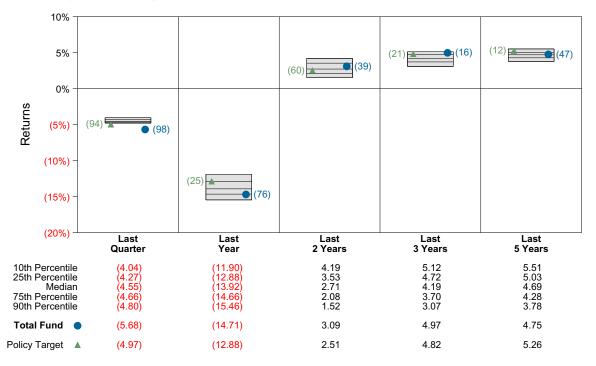


# **Total Fund Ranking**

The first two charts show the ranking of the Total Fund's performance relative to that of the Callan Public Fund Sponsor Database for periods ended September 30, 2022. The first chart is a standard unadjusted ranking. In the second chart each fund in the database is adjusted to have the same historical asset allocation as that of the Total Fund.



#### Asset Allocation Adjusted Ranking



## Total Fund Period Ended September 30, 2022

## **Investment Philosophy**

The Public Fund Sponsor Database consists of public employee pension total funds including both Callan LLC client and surveyed non-client funds.

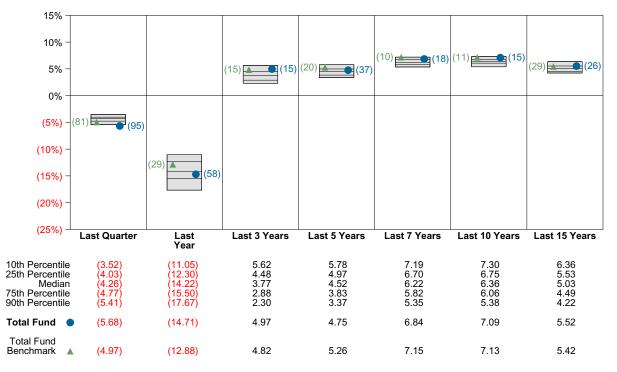
## **Quarterly Summary and Highlights**

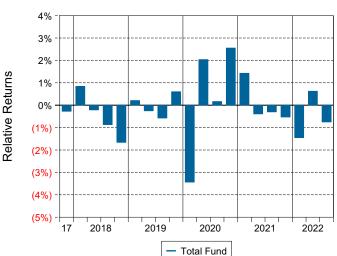
• Total Fund's portfolio posted a (5.68)% return for the quarter placing it in the 95 percentile of the Callan Public Fund Sponsor Database group for the quarter and in the 58 percentile for the last year.

•	Total Fund's portfolio underperformed the Total Fund			
	Benchmark by 0.71% for the quarter and underperformed			
the Total Fund Benchmark for the year by 1.83%.				

Quarterly Asset Growth			
Beginning Market Value	\$622,052,262		
Net New Investment	\$-9,047,892		
Investment Gains/(Losses)	\$-34,493,549		
Ending Market Value	\$578,510,821		

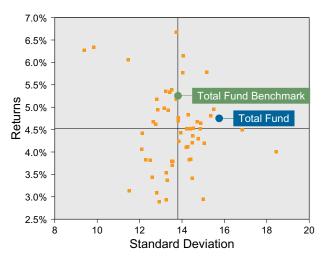
## Performance vs Callan Public Fund Sponsor Database (Net)





## **Relative Return vs Total Fund Benchmark**

#### Callan Public Fund Sponsor Database (Net) Annualized Five Year Risk vs Return

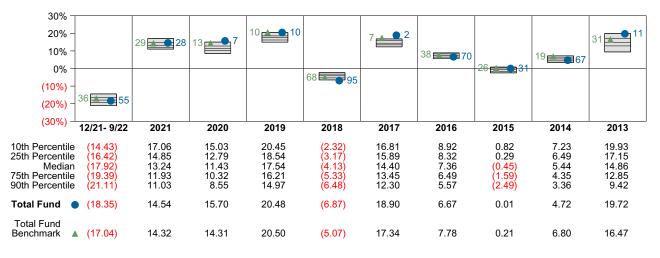


# Total Fund Return Analysis Summary

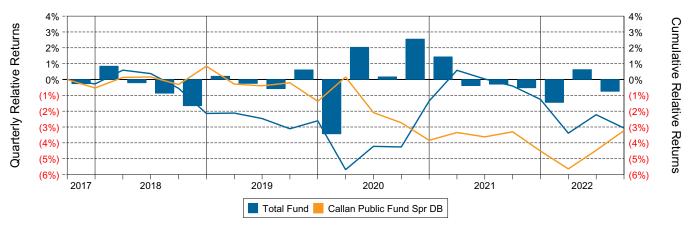
## **Return Analysis**

The graphs below analyze the manager's return on both a risk-adjusted and unadjusted basis. The first chart illustrates the manager's ranking over different periods versus the appropriate style group. The second chart shows the historical quarterly and cumulative manager returns versus the appropriate market benchmark. The last chart illustrates the manager's ranking relative to their style using various risk-adjusted return measures.

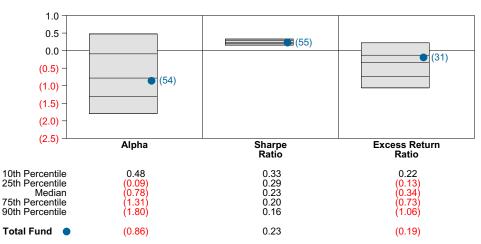




**Cumulative and Quarterly Relative Returns vs Total Fund Benchmark** 



Risk Adjusted Return Measures vs Total Fund Benchmark Rankings Against Callan Public Fund Sponsor Database (Net) Five Years Ended September 30, 2022





## Mendocino County Employees' Retirement Association Performance vs Callan Public Fund Sponsor Database Periods Ended September 30, 2022

## **Return Ranking**

The chart below illustrates fund rankings over various periods versus the Callan Public Fund Sponsor Database. The bars represent the range of returns from the 10th percentile to the 90th percentile for each period for all funds in the Callan Public Fund Sponsor Database. The numbers to the right of the bar represent the percentile rankings of the fund being analyzed. The table below the chart details the rates of return plotted in the graph above.





Domestic Equity

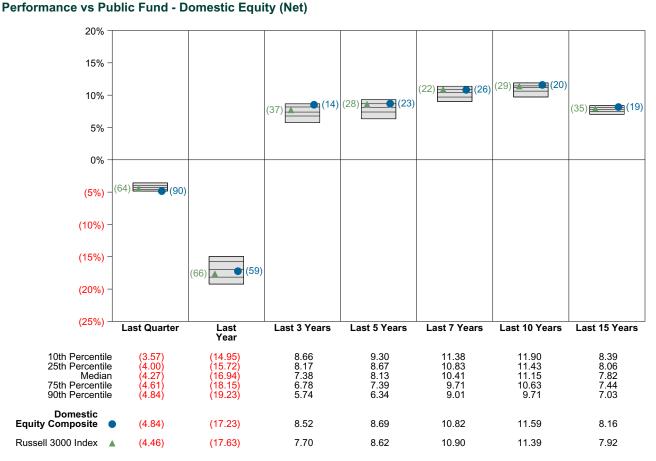
# Domestic Equity Composite Period Ended September 30, 2022

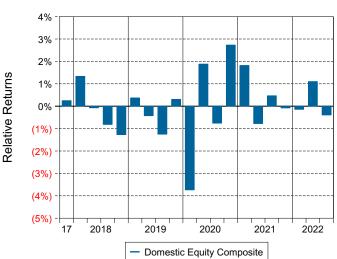
## **Quarterly Summary and Highlights**

- Domestic Equity Composite's portfolio posted a (4.84)% return for the quarter placing it in the 90 percentile of the Public Fund - Domestic Equity group for the quarter and in the 59 percentile for the last year.
- Domestic Equity Composite's portfolio underperformed the Russell 3000 Index by 0.38% for the quarter and outperformed the Russell 3000 Index for the year by 0.39%.

## **Quarterly Asset Growth**

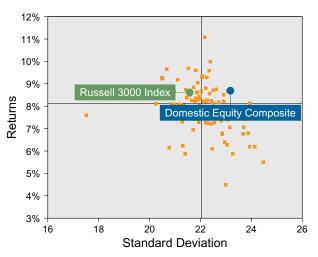
Beginning Market Value	\$217,049,977
Net New Investment	\$-1,425,000
Investment Gains/(Losses)	\$-10,353,077
Ending Market Value	\$205,271,900





#### **Relative Return vs Russell 3000 Index**

## Public Fund - Domestic Equity (Net) Annualized Five Year Risk vs Return

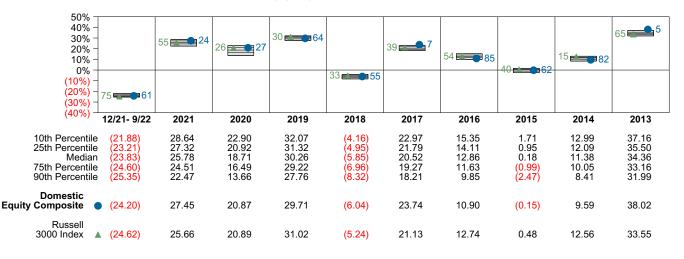


# Domestic Equity Composite Return Analysis Summary

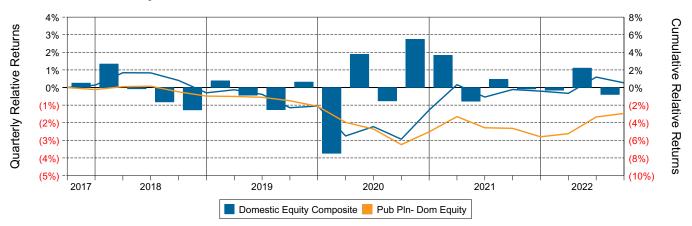
## **Return Analysis**

The graphs below analyze the manager's return on both a risk-adjusted and unadjusted basis. The first chart illustrates the manager's ranking over different periods versus the appropriate style group. The second chart shows the historical quarterly and cumulative manager returns versus the appropriate market benchmark. The last chart illustrates the manager's ranking relative to their style using various risk-adjusted return measures.

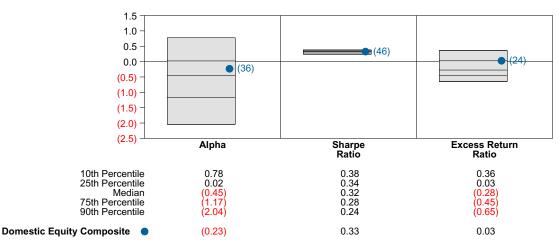
#### Performance vs Public Fund - Domestic Equity (Net)



**Cumulative and Quarterly Relative Returns vs Russell 3000 Index** 



## Risk Adjusted Return Measures vs Russell 3000 Index Rankings Against Public Fund - Domestic Equity (Net) Five Years Ended September 30, 2022



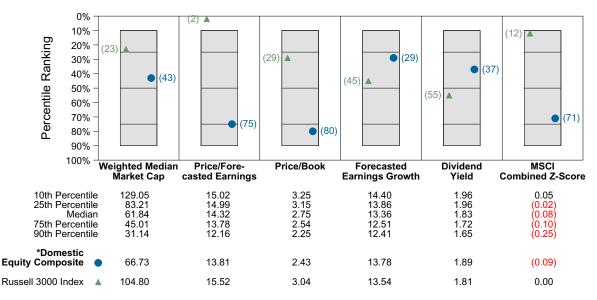


# Domestic Equity Composite Equity Characteristics Analysis Summary

## **Portfolio Characteristics**

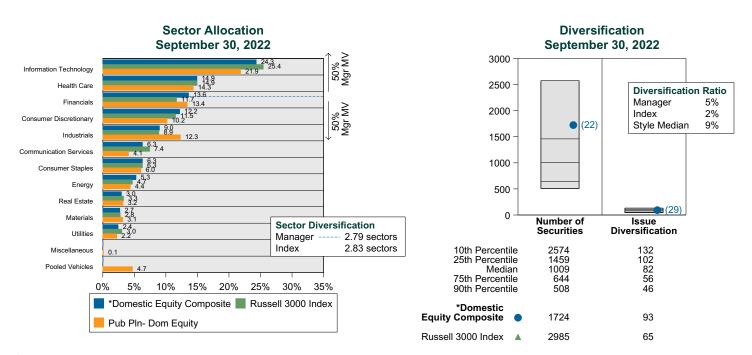
This graph compares the manager's portfolio characteristics with the range of characteristics for the portfolios which make up the manager's style group. This analysis illustrates whether the manager's current holdings are consistent with other managers employing the same style.

## Portfolio Characteristics Percentile Rankings Rankings Against Public Fund - Domestic Equity as of September 30, 2022



## **Sector Weights**

The graph below contrasts the manager's sector weights with those of the benchmark and median sector weights across the members of the peer group. The magnitude of sector weight differences from the index and the manager's sector diversification are also shown. Diversification by number and concentration of holdings are also compared to the benchmark and peer group. Issue Diversification represents by count, and Diversification Ratio by percent, the number of holdings that account for half of the portfolio's market value.



\*9/30/22 portfolio characteristics generated using most recently available holdings (6/30/22) modified based on a "buy-and-hold" assumption (repriced and adjusted for corporate actions). Analysis is then done using current market and company financial data.

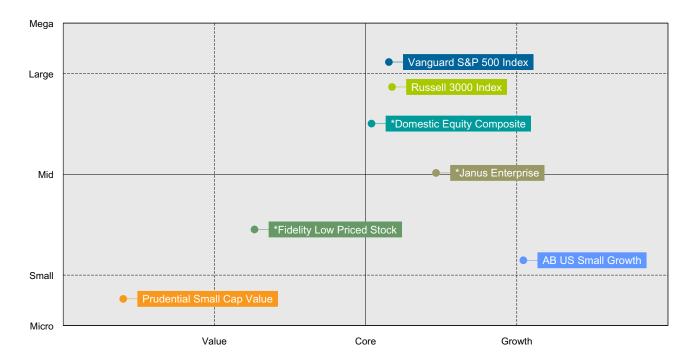


# Holdings Based Style Analysis For One Quarter Ended September 30, 2022

This page analyzes and compares the investment styles of multiple portfolios using a detailed holdings-based style analysis methodology. The size component of style is measured by the weighted median market capitalization of the holdings. The value/core/growth style dimension is captured by the "Combined Z-Score" of the portfolio. This score is based on eight fundamental factors used in the MSCI stock style scoring system. The table below gives a more detailed breakdown of several relevant style metrics on the portfolios.

## Style Map

#### Holdings for One Quarter Ended September 30, 2022



	Weight %	Wtd Median Mkt Cap	Combined Z-Score	Growth Z-Score	Value Z-Score	Number of Securities D	Security Diversification
Vanguard S&P 500 Index	70.75%	142.53	(0.01)	(0.02)	(0.01)	505	41.81
*Fidelity Low Priced Stock	7.85%	7.51	(0.66)	(0.16)	0.51	908	28.45
*Janus Enterprise	7.49%	15.44	0.22	(0.01)	(0.23)	77	19.13
Prudential Small Cap Value	7.17%	1.38	(1.31)	(0.28)	1.02	321	84.21
AB US Small Growth	6.75%	3.90	0.64	0.16	(0.48)	90	31.74
*Domestic Equity Composite	100.00%	66.73	(0.09)	(0.04)	0.05	1724	92.88
Russell 3000 Index	-	104.80	0.00	(0.02)	(0.03)	2985	65.38

\*9/30/22 portfolio characteristics generated using most recently available holdings (6/30/22) modified based on a "buy-and-hold" assumption (repriced and adjusted for corporate actions). Analysis is then done using current market and company financial data.



## Vanguard S&P 500 Index Period Ended September 30, 2022

#### **Investment Philosophy**

Vanguard's Institutional Index Fund is passively administered using a "full replication" approach. Under this method, the fund holds all of the 500 underlying securities in proportion to their weighting in the index. The fund remains fully invested in equities at all times and does not make judgement calls on the direction of the S&P 500 Index. Portfolio was funded September 2013. Historical returns are that of the manager's composite.

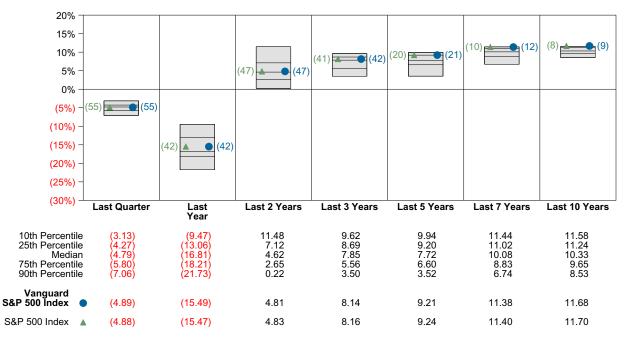
## **Quarterly Summary and Highlights**

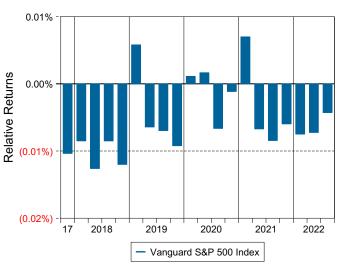
- Vanguard S&P 500 Index's portfolio posted a (4.89)% return for the quarter placing it in the 55 percentile of the Callan Large Cap Core Mutual Funds group for the quarter and in the 42 percentile for the last year.
- Vanguard S&P 500 Index's portfolio underperformed the S&P 500 Index by 0.00% for the quarter and underperformed the S&P 500 Index for the year by 0.02%.

#### **Quarterly Asset Growth**

Beginning Market Value	\$154,017,543
Net New Investment	\$-1,425,000
Investment Gains/(Losses)	\$-7,371,156
Ending Market Value	\$145,221,387

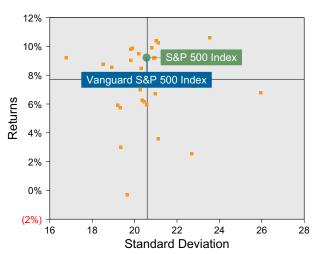






Relative Return vs S&P 500 Index

#### Callan Large Cap Core Mutual Funds (Net) Annualized Five Year Risk vs Return

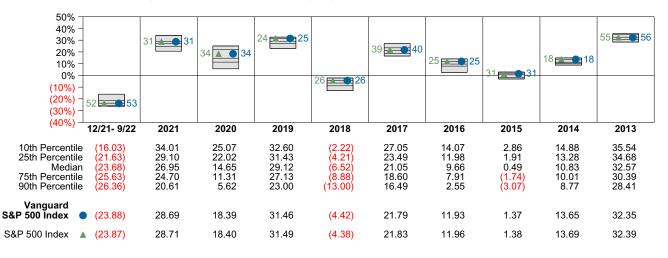


# Vanguard S&P 500 Index Return Analysis Summary

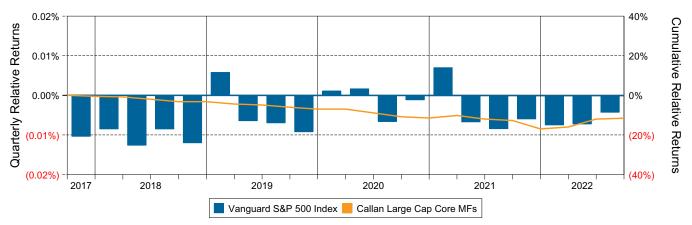
## **Return Analysis**

The graphs below analyze the manager's return on both a risk-adjusted and unadjusted basis. The first chart illustrates the manager's ranking over different periods versus the appropriate style group. The second chart shows the historical quarterly and cumulative manager returns versus the appropriate market benchmark. The last chart illustrates the manager's ranking relative to their style using various risk-adjusted return measures.

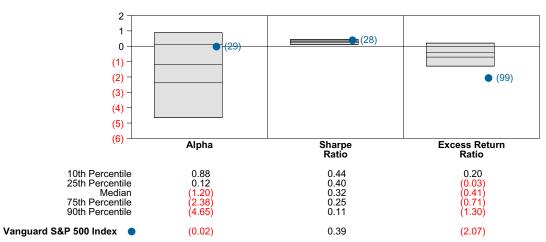
## Performance vs Callan Large Cap Core Mutual Funds (Net)



Cumulative and Quarterly Relative Returns vs S&P 500 Index



Risk Adjusted Return Measures vs S&P 500 Index Rankings Against Callan Large Cap Core Mutual Funds (Net) Five Years Ended September 30, 2022

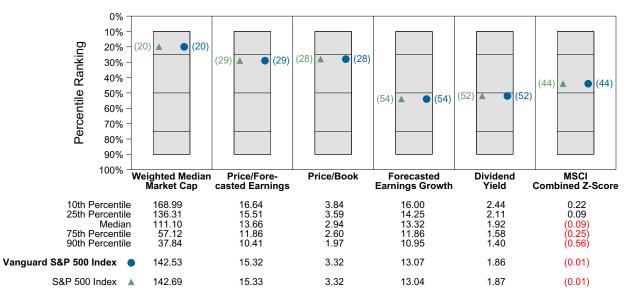


# Vanguard S&P 500 Index Equity Characteristics Analysis Summary

## **Portfolio Characteristics**

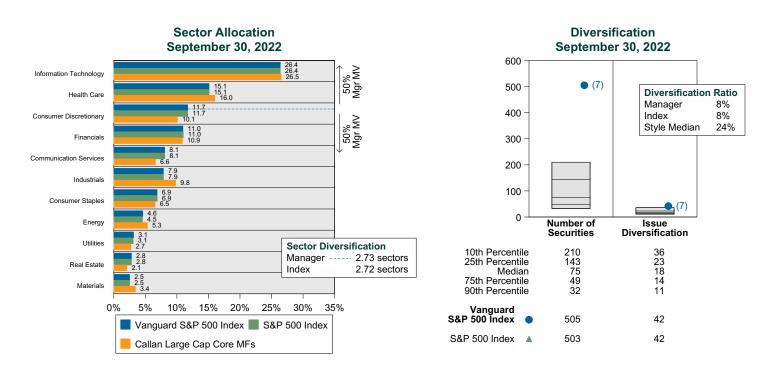
This graph compares the manager's portfolio characteristics with the range of characteristics for the portfolios which make up the manager's style group. This analysis illustrates whether the manager's current holdings are consistent with other managers employing the same style.

## Portfolio Characteristics Percentile Rankings Rankings Against Callan Large Cap Core Mutual Funds as of September 30, 2022



## **Sector Weights**

The graph below contrasts the manager's sector weights with those of the benchmark and median sector weights across the members of the peer group. The magnitude of sector weight differences from the index and the manager's sector diversification are also shown. Diversification by number and concentration of holdings are also compared to the benchmark and peer group. Issue Diversification represents by count, and Diversification Ratio by percent, the number of holdings that account for half of the portfolio's market value.



## Fidelity Low Priced Stock Period Ended September 30, 2022

#### **Investment Philosophy**

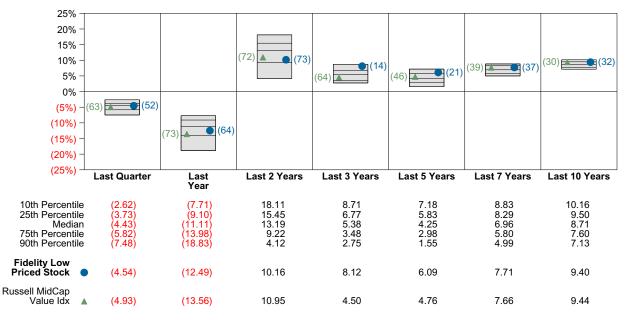
Longtime portfolio manager Joel Tillinghast and a dedicated small cap team at Fidelity utilize a fundamental, bottom-up investment process to identify stocks priced at \$35 or less or with an earnings yield in excess of the Russell 2000 index at time of purchase. Candidates must also exhibit modest valuations, good return on capital, strong or improving cash flows, and improving business environments. The portfolio is well diversified and may invest in up to 35% outside the U.S. and is well diversified with between 600 and 1000 holdings.

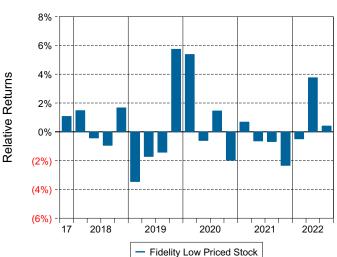
#### **Quarterly Summary and Highlights**

- Fidelity Low Priced Stock's portfolio posted a (4.54)% return for the quarter placing it in the 52 percentile of the Callan Mid Cap Value Mutual Funds group for the quarter and in the 64 percentile for the last year.
- Fidelity Low Priced Stock's portfolio outperformed the Russell MidCap Value Idx by 0.38% for the quarter and outperformed the Russell MidCap Value Idx for the year by 1.07%.

#### Performance vs Callan Mid Cap Value Mutual Funds (Net)

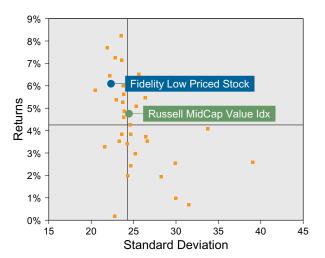
Quarterly Asset Growth			
Beginning Market Value	\$16,871,376		
Net New Investment	\$0		
Investment Gains/(Losses)	\$-766,601		
Ending Market Value	\$16,104,775		





## Relative Return vs Russell MidCap Value Idx

#### Callan Mid Cap Value Mutual Funds (Net) Annualized Five Year Risk vs Return

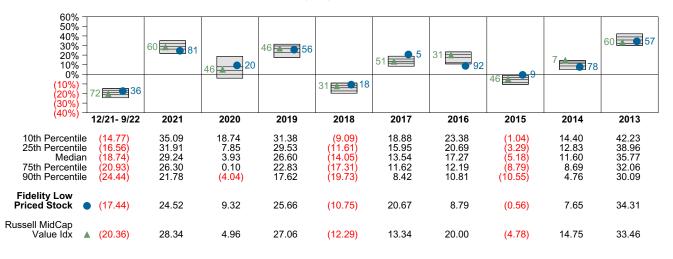


# Fidelity Low Priced Stock Return Analysis Summary

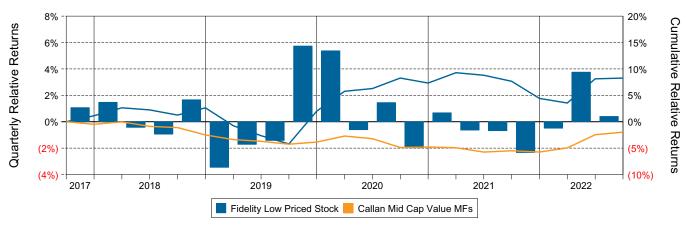
## **Return Analysis**

The graphs below analyze the manager's return on both a risk-adjusted and unadjusted basis. The first chart illustrates the manager's ranking over different periods versus the appropriate style group. The second chart shows the historical quarterly and cumulative manager returns versus the appropriate market benchmark. The last chart illustrates the manager's ranking relative to their style using various risk-adjusted return measures.

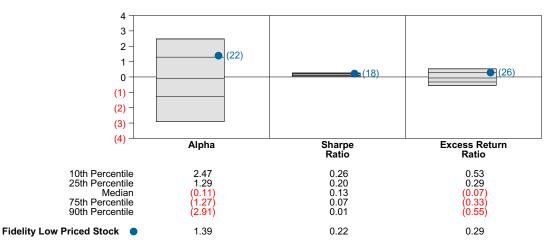
## Performance vs Callan Mid Cap Value Mutual Funds (Net)



Cumulative and Quarterly Relative Returns vs Russell MidCap Value Idx



Risk Adjusted Return Measures vs Russell MidCap Value Idx Rankings Against Callan Mid Cap Value Mutual Funds (Net) Five Years Ended September 30, 2022



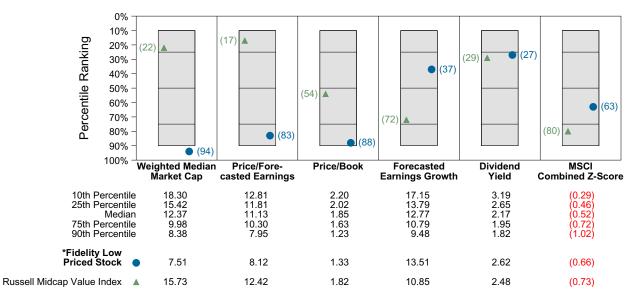


# Fidelity Low Priced Stock Equity Characteristics Analysis Summary

## **Portfolio Characteristics**

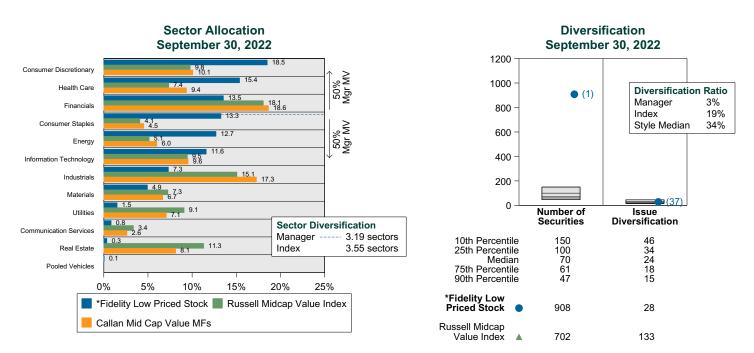
This graph compares the manager's portfolio characteristics with the range of characteristics for the portfolios which make up the manager's style group. This analysis illustrates whether the manager's current holdings are consistent with other managers employing the same style.

## Portfolio Characteristics Percentile Rankings Rankings Against Callan Mid Cap Value Mutual Funds as of September 30, 2022



## **Sector Weights**

The graph below contrasts the manager's sector weights with those of the benchmark and median sector weights across the members of the peer group. The magnitude of sector weight differences from the index and the manager's sector diversification are also shown. Diversification by number and concentration of holdings are also compared to the benchmark and peer group. Issue Diversification represents by count, and Diversification Ratio by percent, the number of holdings that account for half of the portfolio's market value.



\*9/30/22 portfolio characteristics generated using most recently available holdings (7/31/22) modified based on a "buy-and-hold" assumption (repriced and adjusted for corporate actions). Analysis is then done using current market and company financial data.

## Janus Enterprise Period Ended September 30, 2022

#### **Investment Philosophy**

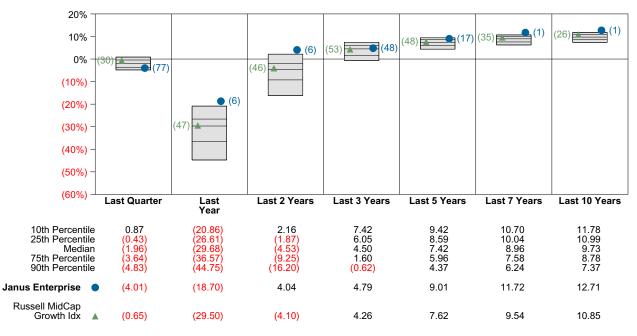
Janus believes that investing in companies with sustainable growth and high return on invested capital can drive consistent returns with moderate risk. The team seeks to identify mid cap companies with high quality management teams that wisely allocate capital to drive growth over time. Switched from Class T Shares to Class I Shares in December 2009 and Class N Shares in July 2016.

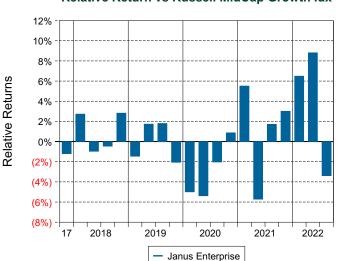
### **Quarterly Summary and Highlights**

- Janus Enterprise's portfolio posted a (4.01)% return for the quarter placing it in the 77 percentile of the Callan Mid Cap Growth Mutual Funds group for the quarter and in the 6 percentile for the last year.
- Janus Enterprise's portfolio underperformed the Russell MidCap Growth Idx by 3.36% for the quarter and outperformed the Russell MidCap Growth Idx for the year by 10.80%.

Quarterly Asset Growth			
Beginning Market Value	\$16,026,326		
Net New Investment	\$0		
Investment Gains/(Losses)	\$-643,264		
Ending Market Value	\$15,383,061		

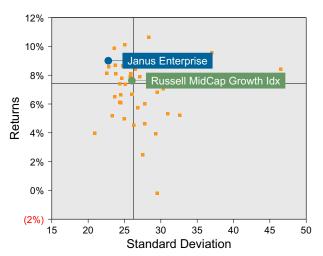






Relative Return vs Russell MidCap Growth Idx

Callan Mid Cap Growth Mutual Funds (Net) Annualized Five Year Risk vs Return

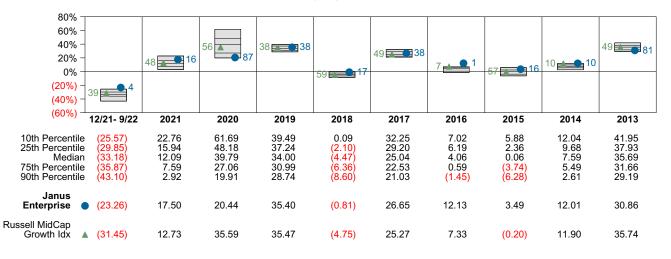


## Janus Enterprise Return Analysis Summary

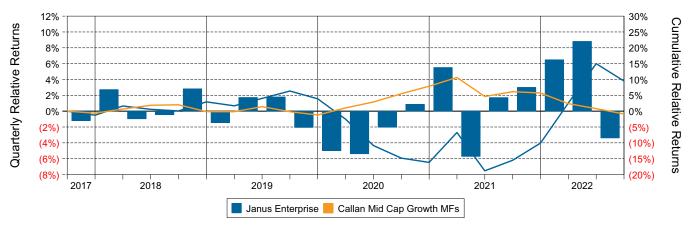
## **Return Analysis**

The graphs below analyze the manager's return on both a risk-adjusted and unadjusted basis. The first chart illustrates the manager's ranking over different periods versus the appropriate style group. The second chart shows the historical quarterly and cumulative manager returns versus the appropriate market benchmark. The last chart illustrates the manager's ranking relative to their style using various risk-adjusted return measures.

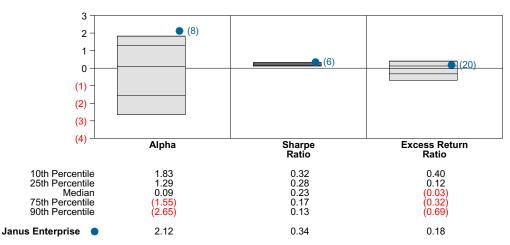
## Performance vs Callan Mid Cap Growth Mutual Funds (Net)



Cumulative and Quarterly Relative Returns vs Russell MidCap Growth Idx



Risk Adjusted Return Measures vs Russell MidCap Growth Idx Rankings Against Callan Mid Cap Growth Mutual Funds (Net) Five Years Ended September 30, 2022

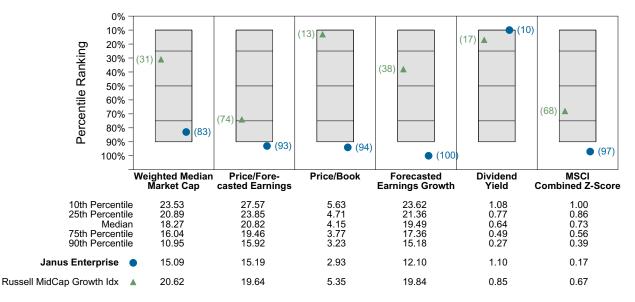


# Janus Enterprise Equity Characteristics Analysis Summary

## **Portfolio Characteristics**

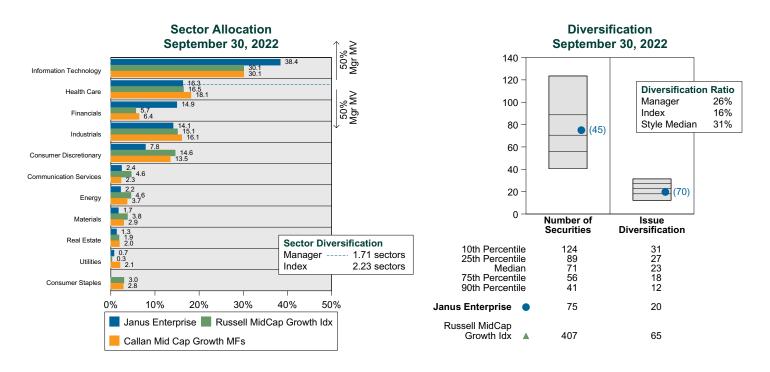
This graph compares the manager's portfolio characteristics with the range of characteristics for the portfolios which make up the manager's style group. This analysis illustrates whether the manager's current holdings are consistent with other managers employing the same style.

## Portfolio Characteristics Percentile Rankings Rankings Against Callan Mid Cap Growth Mutual Funds as of September 30, 2022



## **Sector Weights**

The graph below contrasts the manager's sector weights with those of the benchmark and median sector weights across the members of the peer group. The magnitude of sector weight differences from the index and the manager's sector diversification are also shown. Diversification by number and concentration of holdings are also compared to the benchmark and peer group. Issue Diversification represents by count, and Diversification Ratio by percent, the number of holdings that account for half of the portfolio's market value.



## Prudential Small Cap Value Period Ended September 30, 2022

#### **Investment Philosophy**

Quantitative Management Associates LLC (QMA) is an SEC-registered investment adviser and a limited liability company. QMA operated for many years as a unit within Prudential Financial's asset management business, known as Prudential Investment Management, Inc. (PIM). In July 2004, the quantitative management business of PIM was transferred to QMA. The QMA Small Cap Value strategy is a quantitatively based investment approach. The team believes a systematic approach that focuses on stocks with low valuations and confirming signals of attractiveness can outperform a small cap value benchmark. Its research shows that adapting to changing market conditions by dynamically shifting the weight on specific factors, while simultaneously maintaining a focus on value stocks, leads to better performance than using static factor exposures. It is a diversified portfolio typically holding between 250 to 350 securities with the Russell 2000 Value Index as the appropriate benchmark. Switched share class in Septemeber 2015.

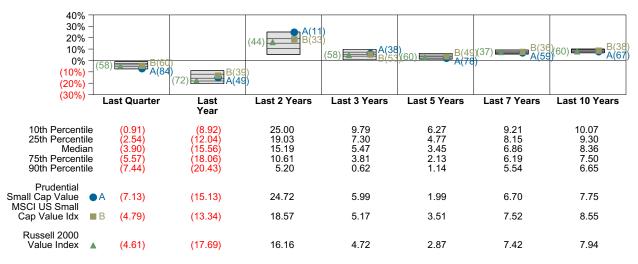
#### **Quarterly Summary and Highlights**

- Prudential Small Cap Value's portfolio posted a (7.13)% return for the quarter placing it in the 84 percentile of the Callan Small Cap Value Mutual Funds group for the quarter and in the 49 percentile for the last year.
- Prudential Small Cap Value's portfolio underperformed the Russell 2000 Value Index by 2.52% for the quarter and outperformed the Russell 2000 Value Index for the year by 2.56%.

## Quarterly Asset Growth

Beginning Market Value	\$15,839,925
Net New Investment	\$0
Investment Gains/(Losses)	\$-1,129,656
Ending Market Value	\$14,710,269

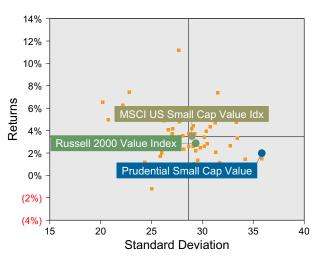
#### Performance vs Callan Small Cap Value Mutual Funds (Net)





## **Relative Return vs Russell 2000 Value Index**

#### Callan Small Cap Value Mutual Funds (Net) Annualized Five Year Risk vs Return

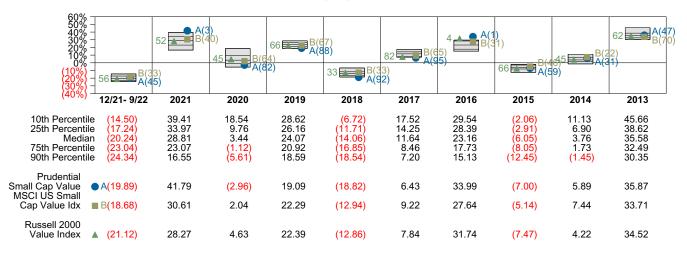


# Prudential Small Cap Value Return Analysis Summary

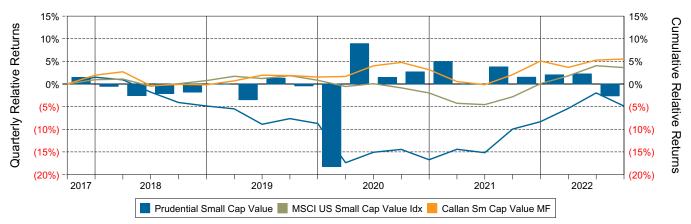
## **Return Analysis**

The graphs below analyze the manager's return on both a risk-adjusted and unadjusted basis. The first chart illustrates the manager's ranking over different periods versus the appropriate style group. The second chart shows the historical quarterly and cumulative manager returns versus the appropriate market benchmark. The last chart illustrates the manager's ranking relative to their style using various risk-adjusted return measures.

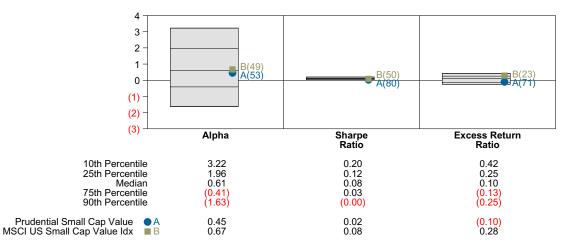
## Performance vs Callan Small Cap Value Mutual Funds (Net)



Cumulative and Quarterly Relative Returns vs Russell 2000 Value Index



## Risk Adjusted Return Measures vs Russell 2000 Value Index Rankings Against Callan Small Cap Value Mutual Funds (Net) Five Years Ended September 30, 2022

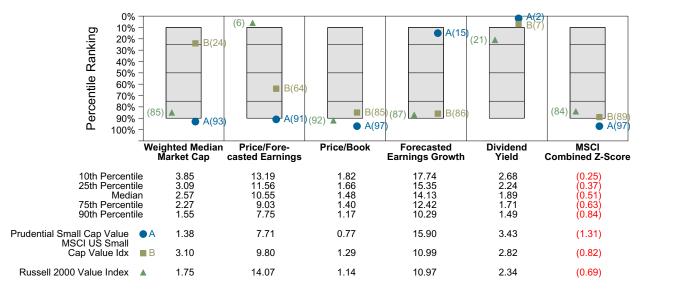


# Prudential Small Cap Value Equity Characteristics Analysis Summary

## **Portfolio Characteristics**

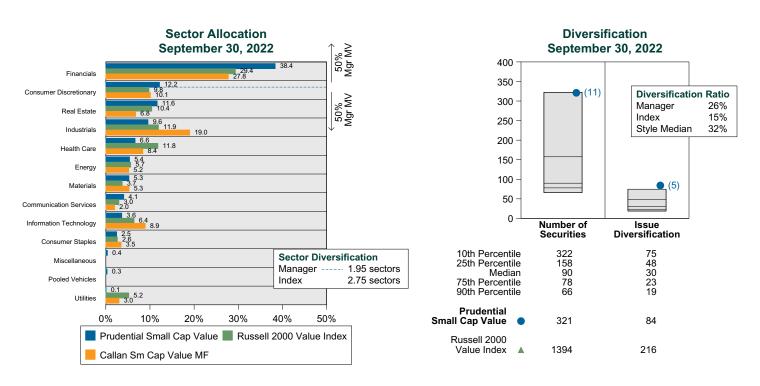
This graph compares the manager's portfolio characteristics with the range of characteristics for the portfolios which make up the manager's style group. This analysis illustrates whether the manager's current holdings are consistent with other managers employing the same style.

## Portfolio Characteristics Percentile Rankings Rankings Against Callan Small Cap Value Mutual Funds as of September 30, 2022



## **Sector Weights**

The graph below contrasts the manager's sector weights with those of the benchmark and median sector weights across the members of the peer group. The magnitude of sector weight differences from the index and the manager's sector diversification are also shown. Diversification by number and concentration of holdings are also compared to the benchmark and peer group. Issue Diversification represents by count, and Diversification Ratio by percent, the number of holdings that account for half of the portfolio's market value.



## AB US Small Growth Period Ended September 30, 2022

#### **Investment Philosophy**

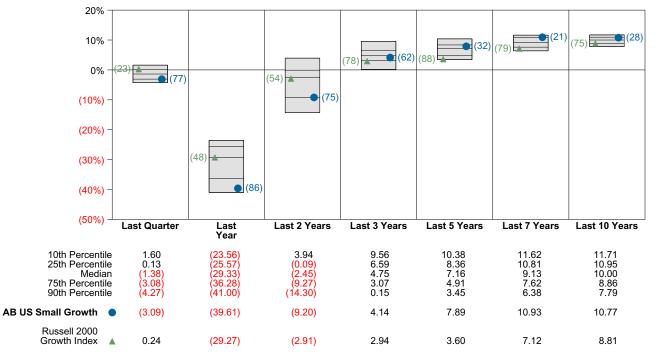
AB's small cap growth investment process emphasizes in-house fundamental research and direct management contact in order to identify rapidly growing companies with accelerating earnings power and reasonable valuations.

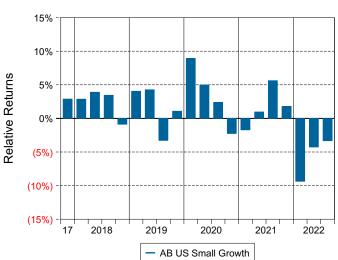
## **Quarterly Summary and Highlights**

- AB US Small Growth's portfolio posted a (3.09)% return for the quarter placing it in the 77 percentile of the Callan Small Cap Growth Mutual Funds group for the quarter and in the 86 percentile for the last year.
- AB US Small Growth's portfolio underperformed the Russell 2000 Growth Index by 3.34% for the quarter and underperformed the Russell 2000 Growth Index for the year by 10.34%.

Quarterly Asset Growth			
Beginning Market Value	\$14,294,807		
Net New Investment	\$0		
Investment Gains/(Losses)	\$-442,400		
Ending Market Value	\$13,852,407		

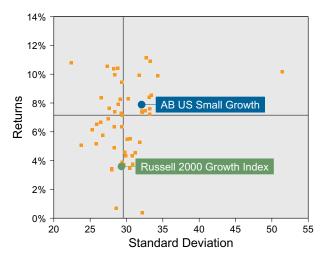
## Performance vs Callan Small Cap Growth Mutual Funds (Net)





**Relative Return vs Russell 2000 Growth Index** 

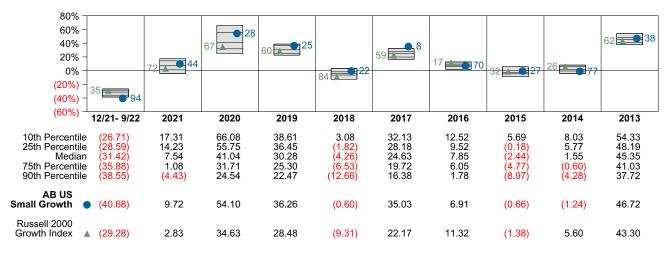
Callan Small Cap Growth Mutual Funds (Net) Annualized Five Year Risk vs Return



## AB US Small Growth Return Analysis Summary

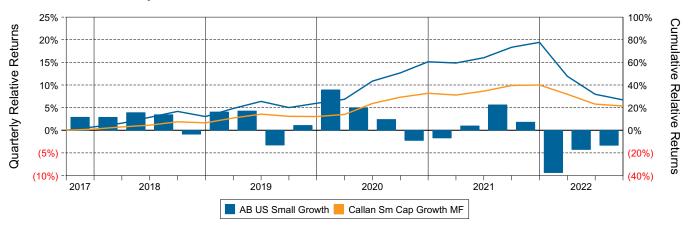
## **Return Analysis**

The graphs below analyze the manager's return on both a risk-adjusted and unadjusted basis. The first chart illustrates the manager's ranking over different periods versus the appropriate style group. The second chart shows the historical quarterly and cumulative manager returns versus the appropriate market benchmark. The last chart illustrates the manager's ranking relative to their style using various risk-adjusted return measures.

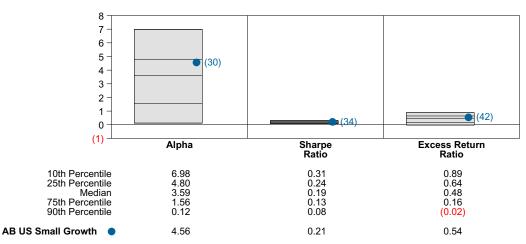


Performance vs Callan Small Cap Growth Mutual Funds (Net)

Cumulative and Quarterly Relative Returns vs Russell 2000 Growth Index



Risk Adjusted Return Measures vs Russell 2000 Growth Index Rankings Against Callan Small Cap Growth Mutual Funds (Net) Five Years Ended September 30, 2022

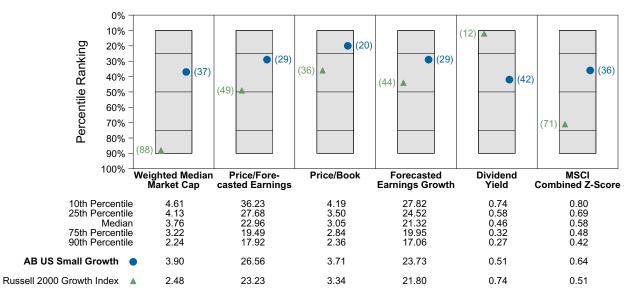


## AB US Small Growth Equity Characteristics Analysis Summary

## **Portfolio Characteristics**

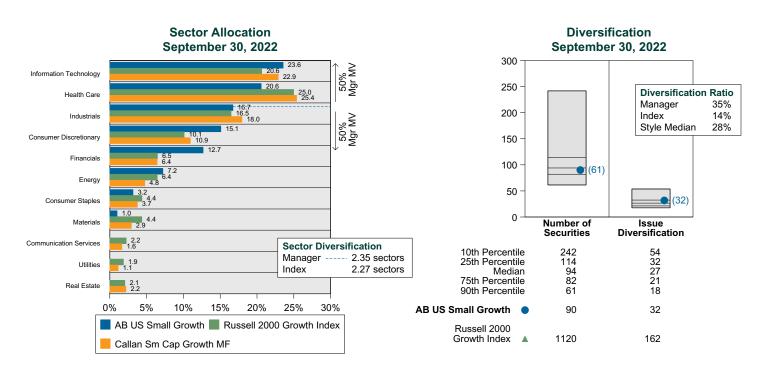
This graph compares the manager's portfolio characteristics with the range of characteristics for the portfolios which make up the manager's style group. This analysis illustrates whether the manager's current holdings are consistent with other managers employing the same style.

## Portfolio Characteristics Percentile Rankings Rankings Against Callan Small Cap Growth Mutual Funds as of September 30, 2022



## **Sector Weights**

The graph below contrasts the manager's sector weights with those of the benchmark and median sector weights across the members of the peer group. The magnitude of sector weight differences from the index and the manager's sector diversification are also shown. Diversification by number and concentration of holdings are also compared to the benchmark and peer group. Issue Diversification represents by count, and Diversification Ratio by percent, the number of holdings that account for half of the portfolio's market value.



International Equity

## International Equity Composite Period Ended September 30, 2022

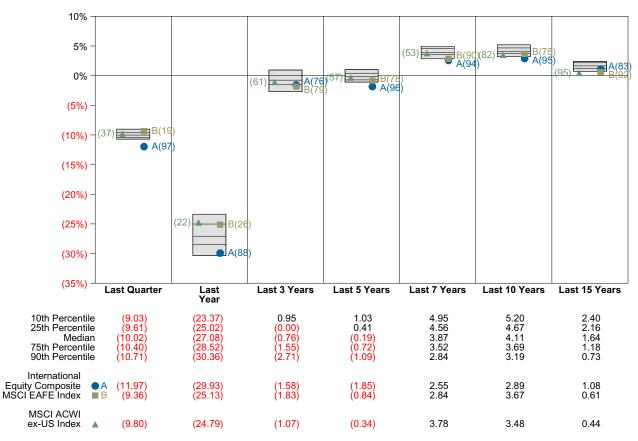
## **Quarterly Summary and Highlights**

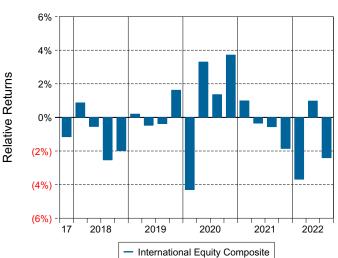
- International Equity Composite's portfolio posted a (11.97)% return for the quarter placing it in the 97 percentile of the Public Fund - International Equity group for the quarter and in the 88 percentile for the last year.
- International Equity Composite's portfolio underperformed the MSCI ACWI ex-US Index by 2.17% for the quarter and underperformed the MSCI ACWI ex-US Index for the year by 5.14%.

## Performance vs Public Fund - International Equity (Net)

## Quarterly Asset Growth

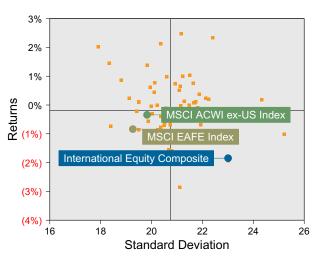
Beginning Market Value	\$147,243,715
Net New Investment	\$-4,000,000
Investment Gains/(Losses)	\$-16,673,755
Ending Market Value	\$126,569,960





## Relative Return vs MSCI ACWI ex-US Index

## Public Fund - International Equity (Net) Annualized Five Year Risk vs Return

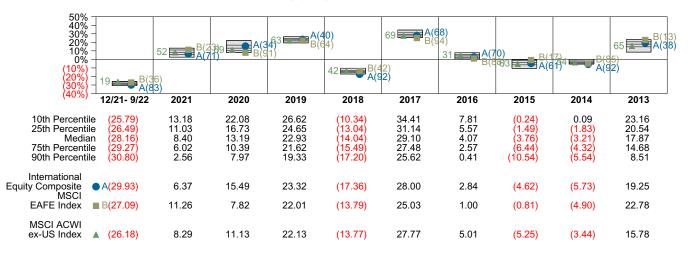


## International Equity Composite Return Analysis Summary

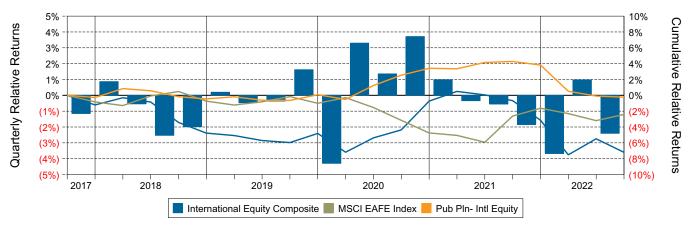
## **Return Analysis**

The graphs below analyze the manager's return on both a risk-adjusted and unadjusted basis. The first chart illustrates the manager's ranking over different periods versus the appropriate style group. The second chart shows the historical quarterly and cumulative manager returns versus the appropriate market benchmark. The last chart illustrates the manager's ranking relative to their style using various risk-adjusted return measures.

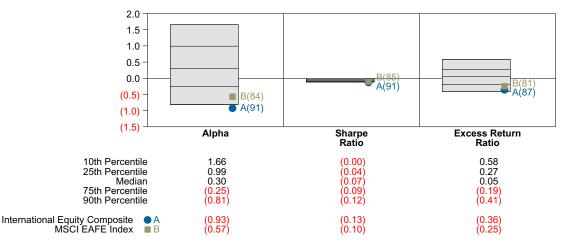
## Performance vs Public Fund - International Equity (Net)



Cumulative and Quarterly Relative Returns vs MSCI ACWI ex-US Index





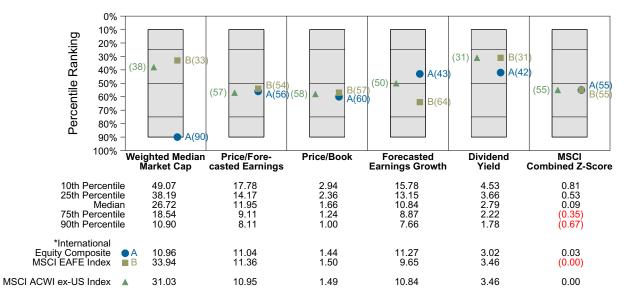


## International Equity Composite Equity Characteristics Analysis Summary

## **Portfolio Characteristics**

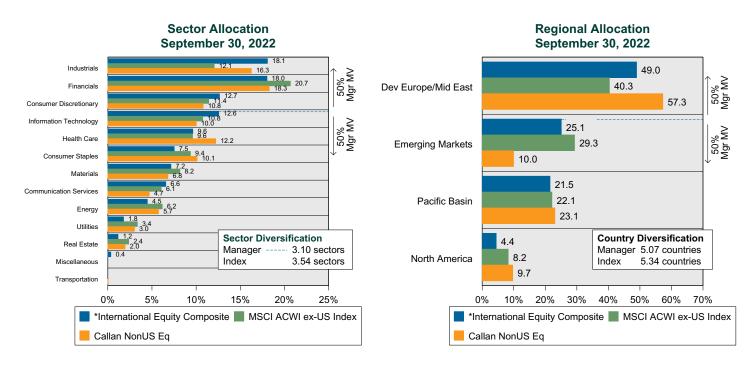
This graph compares the manager's portfolio characteristics with the range of characteristics for the portfolios which make up the manager's style group. This analysis illustrates whether the manager's current holdings are consistent with other managers employing the same style.

## Portfolio Characteristics Percentile Rankings Rankings Against Callan Non-US Equity as of September 30, 2022



## **Sector Weights**

The graph below contrasts the manager's sector weights with those of the benchmark and median sector weights across the members of the peer group. The magnitude of sector weight differences from the index and the manager's sector diversification are also shown. The regional allocation chart compares the manager's geographical region weights with those of the benchmark as well as the median region weights of the peer group.



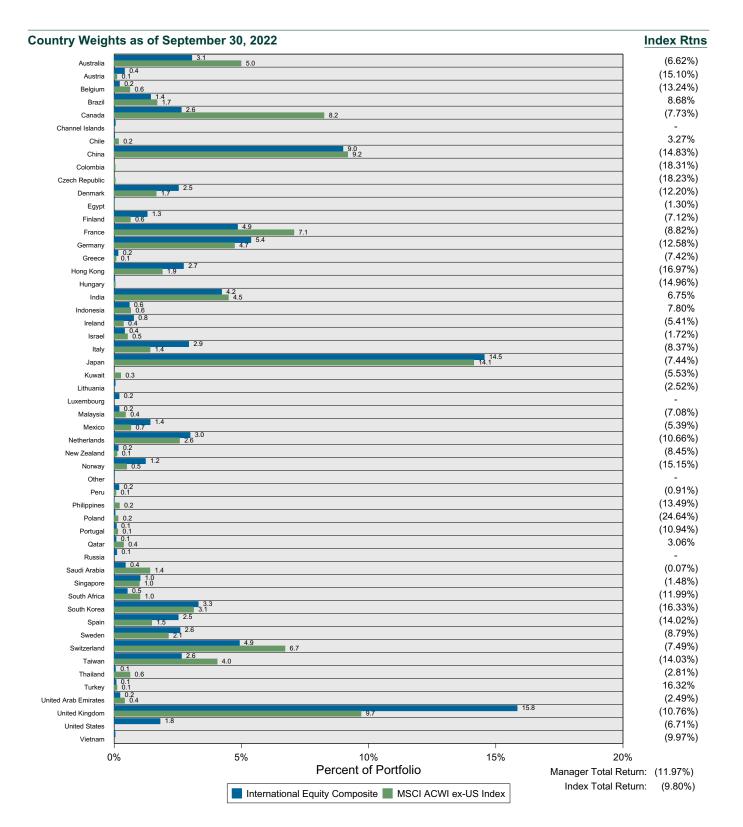
\*9/30/22 portfolio characteristics generated using most recently available holdings (6/30/22) modified based on a "buy-and-hold" assumption (repriced and adjusted for corporate actions). Analysis is then done using current market and company financial data.



## Country Allocation International Equity Composite VS MSCI ACWI ex-US Index

## **Country Allocation**

The chart below contrasts the portfolio's country allocation with that of the index as of September 30, 2022. This chart is useful because large deviations in country allocation relative to the index are often good predictors of tracking error in the subsequent quarter. To the extent that the portfolio allocation is similar to the index, the portfolio should experience more "index-like" performance. In order to illustrate the performance effect on the portfolio and index of these country allocations, the individual index country returns are also shown.



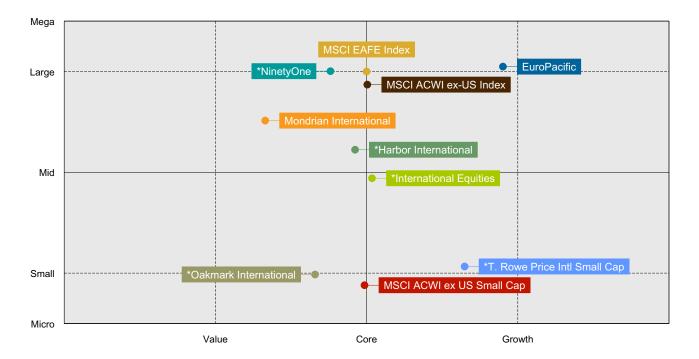


## International Holdings Based Style Analysis For One Quarter Ended September 30, 2022

This page analyzes and compares the investment styles of multiple portfolios using a detailed holdings-based style analysis methodology. The size component of style is measured by the weighted median market capitalization of the holdings. The value/core/growth style dimension is captured by the "Combined Z-Score" of the portfolio. This score is based on eight fundamental factors used in the MSCI stock style scoring system. The table below gives a more detailed breakdown of several relevant style metrics on the portfolios.

## Style Map

#### Holdings for One Quarter Ended September 30, 2022



	Weight %	Wtd Median Mkt Cap	Combined Z-Score	Growth Z-Score	Value Z-Score	Number of Securities [	Security Diversification
EuroPacific	19.38%	44.53	0.75	0.29	(0.45)	360	34.90
*Harbor International	21.77%	16.55	(0.07)	(0.05)	0.02	343	59.06
*Oakmark International	19.13%	1.89	(0.30)	(0.17)	0.14	60	17.94
Mondrian International	15.83%	23.02	(0.60)	(0.18)	0.42	95	25.08
*T. Rowe Price Intl Small Cap	14.04%	2.55	0.54	0.16	(0.38)	221	57.37
*NinetyOne	9.86%	34.72	(0.21)	(0.11)	0.10	77	19.75
*International Equities	100.00%	10.96	0.03	(0.01)	(0.03)	957	128.48
MSCI ACWI ex US Small Cap	-	1.69	(0.02)	(0.02)	(0.01)	4382	820.23
MSCI EAFE Index	-	33.94	(0.00)	(0.04)	(0.04)	799	94.84
MSCI ACWI ex-US Index	-	31.03	0.00	(0.04)	(0.04)	2272	170.19

\*9/30/22 portfolio characteristics generated using most recently available holdings (6/30/22) modified based on a "buy-and-hold" assumption (repriced and adjusted for corporate actions). Analysis is then done using current market and company financial data.



## EuroPacific Period Ended September 30, 2022

#### **Investment Philosophy**

The Fund is highly diversified and includes multiple autonomous investment sleeves. In eleven of the sleeves, the portfolio managers have full autonomy in selecting securities. In the two remaining sleeves, a group of senior research analysts are directly responsible for stock selection. While the sleeves range in style from value to growth, in aggregate the Fund has a significant growth bias. Over the last ten years, this bias has slowly become more pronounced but should not be considered a permanent attribute. Although we consider this Fund to be a core option, it is not benchmark-aware. It may have significant deviations from the benchmark from both a country and sector perspective and will typically have a significant exposure to emerging markets. Although this Fund could serve as a standalone option for smaller accounts, we would recommend clients utilize this Fund in a multi-manager non-US structure with diversifying strategies. Switched from Class R-5 Shares to Class R-6 Shares in December 2009.

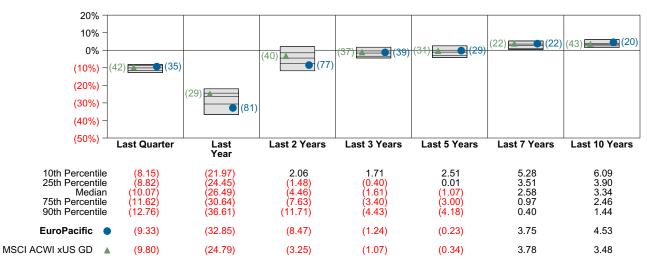
#### **Quarterly Summary and Highlights**

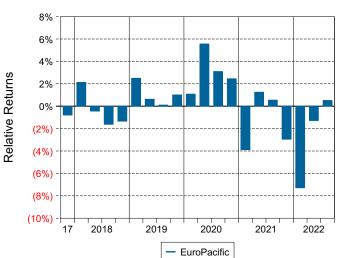
- EuroPacific's portfolio posted a (9.33)% return for the quarter placing it in the 35 percentile of the Callan Non US Equity Mutual Funds group for the quarter and in the 81 percentile for the last year.
- EuroPacific's portfolio outperformed the MSCI ACWI xUS GD by 0.47% for the quarter and underperformed the MSCI ACWI xUS GD for the year by 8.07%.

Quarterly Asset G	rowth
nning Market Value	\$25,949,

Beginning Market Value	\$25,949,689
Net New Investment	\$1,000,000
Investment Gains/(Losses)	\$-2,418,471
Ending Market Value	\$24,531,217

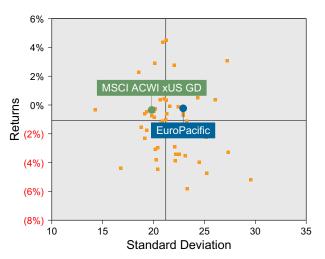






Relative Return vs MSCI ACWI xUS GD

#### Callan Non US Equity Mutual Funds (Net) Annualized Five Year Risk vs Return

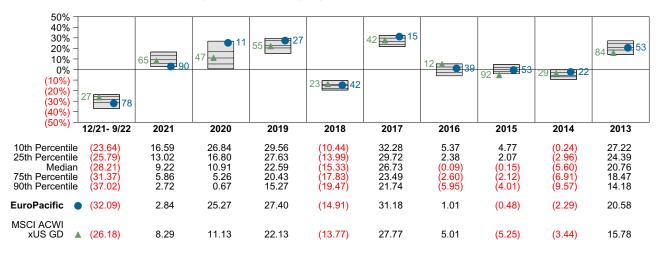


## EuroPacific Return Analysis Summary

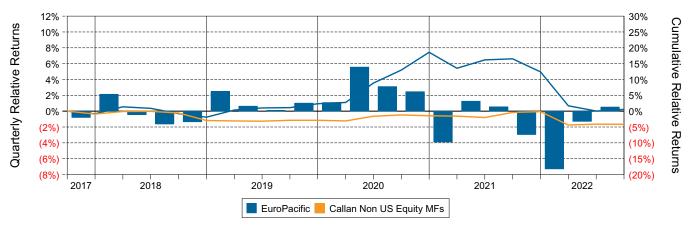
## **Return Analysis**

The graphs below analyze the manager's return on both a risk-adjusted and unadjusted basis. The first chart illustrates the manager's ranking over different periods versus the appropriate style group. The second chart shows the historical quarterly and cumulative manager returns versus the appropriate market benchmark. The last chart illustrates the manager's ranking relative to their style using various risk-adjusted return measures.

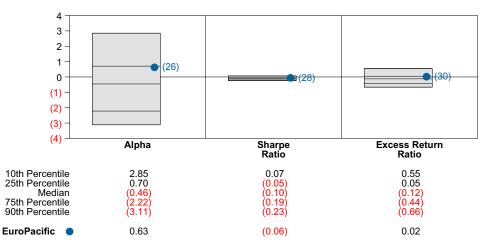
## Performance vs Callan Non US Equity Mutual Funds (Net)



Cumulative and Quarterly Relative Returns vs MSCI ACWI xUS GD



Risk Adjusted Return Measures vs MSCI ACWI xUS GD Rankings Against Callan Non US Equity Mutual Funds (Net) Five Years Ended September 30, 2022



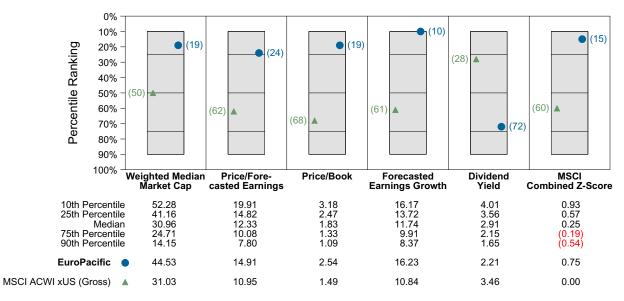


## EuroPacific Equity Characteristics Analysis Summary

## **Portfolio Characteristics**

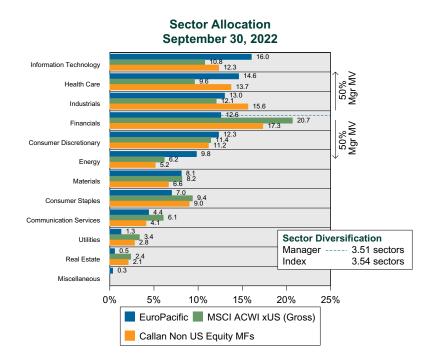
This graph compares the manager's portfolio characteristics with the range of characteristics for the portfolios which make up the manager's style group. This analysis illustrates whether the manager's current holdings are consistent with other managers employing the same style.

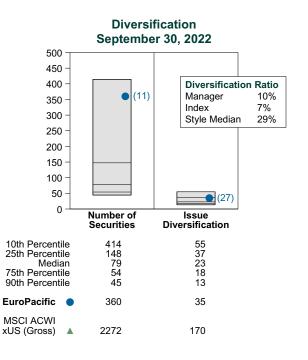
## Portfolio Characteristics Percentile Rankings Rankings Against Callan Non US Equity Mutual Funds as of September 30, 2022



## **Sector Weights**

The graph below contrasts the manager's sector weights with those of the benchmark and median sector weights across the members of the peer group. The magnitude of sector weight differences from the index and the manager's sector diversification are also shown. Diversification by number and concentration of holdings are also compared to the benchmark and peer group. Issue Diversification represents by count, and Diversification Ratio by percent, the number of holdings that account for half of the portfolio's market value.



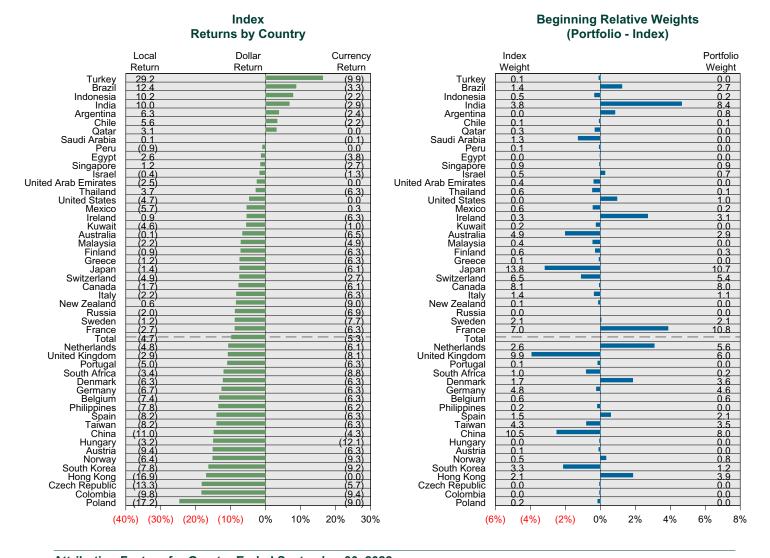


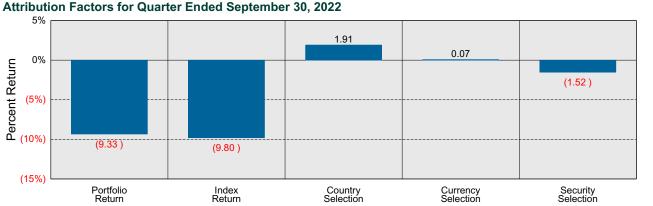


## EuroPacific vs MSCI ACWI xUS GD Attribution for Quarter Ended September 30, 2022

#### **International Attribution**

The first chart below illustrates the return for each country in the index sorted from high to low. The total return for the index is highlighted with a dotted line. The second chart (countries presented in the same order) illustrates the manager's country allocation decisions relative to the index. To the extent that the manager over-weighted a country that had a higher return than the total return for the index (above the dotted line) it contributes positively to the manager's country (or currency) selection effect. The last chart details the manager return, the index return, and the attribution factors for the quarter.





## Harbor International Period Ended September 30, 2022

#### **Investment Philosophy**

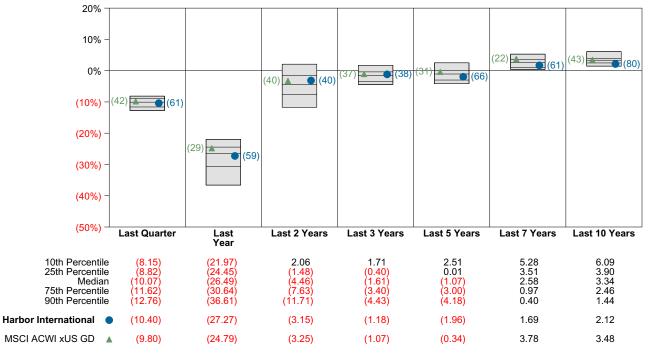
On August 22, 2018, Harbor Funds Board of Trustees appointed Marathon Asset Management LLP (Marathon London) to serve as sub-advisor to the Harbor International Fund, replacing Northern Cross, LLC, effective immediately.

## **Quarterly Summary and Highlights**

- Harbor International's portfolio posted a (10.40)% return for the quarter placing it in the 61 percentile of the Callan Non US Equity Mutual Funds group for the quarter and in the 59 percentile for the last year.
- Harbor International's portfolio underperformed the MSCI ACWI xUS GD by 0.59% for the quarter and underperformed the MSCI ACWI xUS GD for the year by 2.49%.

Quarterly Asset Growth			
Beginning Market Value	\$29,625,287		
Net New Investment	\$1,000,000		
Investment Gains/(Losses)	\$-3,073,855		
Ending Market Value	\$27,551,432		

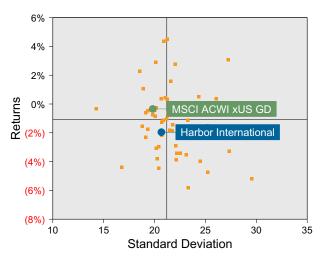
## Performance vs Callan Non US Equity Mutual Funds (Net)



4% 3% 2% **Relative Returns** 1% 0% (1%) (2%) (3%) (4%) (5%) (6%) 17 2018 2019 2020 2021 2022 Harbor International

Relative Return vs MSCI ACWI xUS GD

#### Callan Non US Equity Mutual Funds (Net) Annualized Five Year Risk vs Return

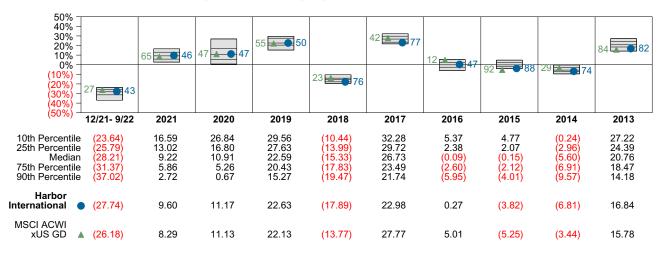


## Harbor International Return Analysis Summary

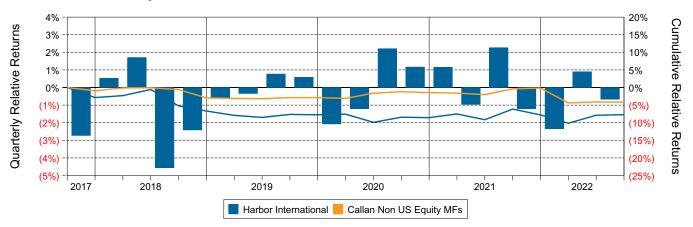
## **Return Analysis**

The graphs below analyze the manager's return on both a risk-adjusted and unadjusted basis. The first chart illustrates the manager's ranking over different periods versus the appropriate style group. The second chart shows the historical quarterly and cumulative manager returns versus the appropriate market benchmark. The last chart illustrates the manager's ranking relative to their style using various risk-adjusted return measures.

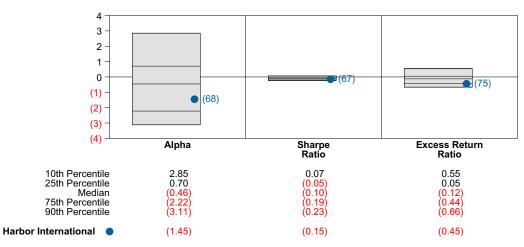
## Performance vs Callan Non US Equity Mutual Funds (Net)



Cumulative and Quarterly Relative Returns vs MSCI ACWI xUS GD



Risk Adjusted Return Measures vs MSCI ACWI xUS GD Rankings Against Callan Non US Equity Mutual Funds (Net) Five Years Ended September 30, 2022



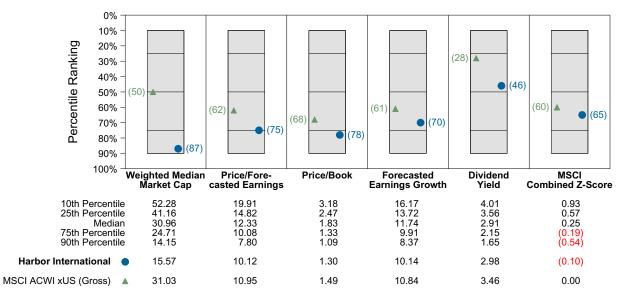


## Harbor International Equity Characteristics Analysis Summary

## **Portfolio Characteristics**

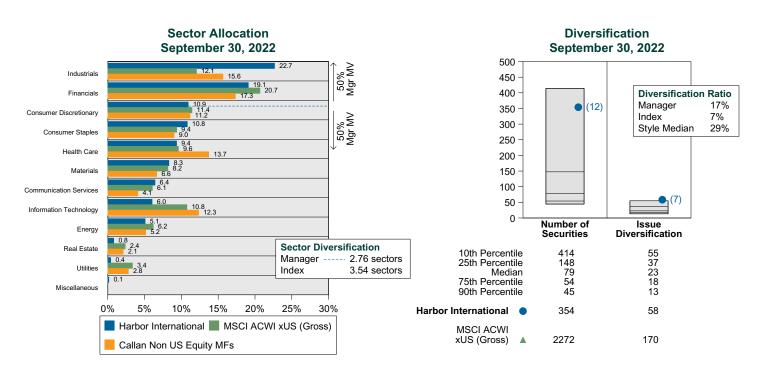
This graph compares the manager's portfolio characteristics with the range of characteristics for the portfolios which make up the manager's style group. This analysis illustrates whether the manager's current holdings are consistent with other managers employing the same style.

## Portfolio Characteristics Percentile Rankings Rankings Against Callan Non US Equity Mutual Funds as of September 30, 2022



## **Sector Weights**

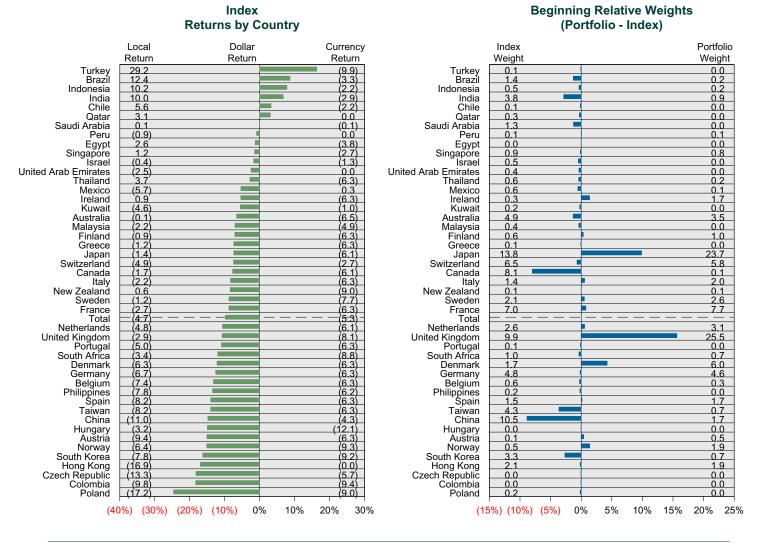
The graph below contrasts the manager's sector weights with those of the benchmark and median sector weights across the members of the peer group. The magnitude of sector weight differences from the index and the manager's sector diversification are also shown. Diversification by number and concentration of holdings are also compared to the benchmark and peer group. Issue Diversification represents by count, and Diversification Ratio by percent, the number of holdings that account for half of the portfolio's market value.

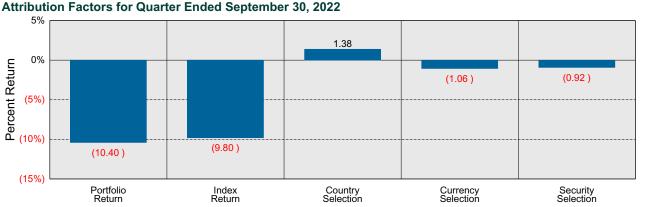


## Harbor International vs MSCI ACWI xUS GD Attribution for Quarter Ended September 30, 2022

#### **International Attribution**

The first chart below illustrates the return for each country in the index sorted from high to low. The total return for the index is highlighted with a dotted line. The second chart (countries presented in the same order) illustrates the manager's country allocation decisions relative to the index. To the extent that the manager over-weighted a country that had a higher return than the total return for the index (above the dotted line) it contributes positively to the manager's country (or currency) selection effect. The last chart details the manager return, the index return, and the attribution factors for the quarter.





## **Oakmark International** Period Ended September 30, 2022

#### **Investment Philosophy**

Harris International Equity is sub-advised by Oakmark. Oakmark employs a value approach to investing and relies on its in-house research capabilities to build focused portfolios. The investment team purchases international stocks in both established and emerging markets that are selling at a substantial discount to intrinsic value. Unlike some value managers, Oakmark places particular emphasis on a company's ability to generate free cash flow as well as the strength of company management. Stocks are also analyzed in terms of financial strength, the position of the company in its industry, and the attractiveness of the industry. The resulting portfolio is relatively concentrated with between 35-65 holdings (although typical number of holdings has been in the 50-55 range). The portfolio is highly benchmark agnostic and the portfolios risk guidelines are broad. The strategy's exposure to emerging markets varies but is limited to 20% of the portfolio. A company is typically purchased when its discount to intrinsic value is 30% or greater and sold when that discount nears 10% or less. Turnover has typically averaged less than 20% a year, reflecting the investment teams 3-5 year outlook on its holdings. \*This fund was converted into a CIT in November 2015.

В

**Ending Market Value** 

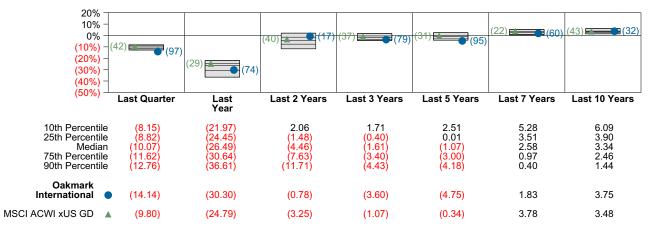
#### **Quarterly Summary and Highlights**

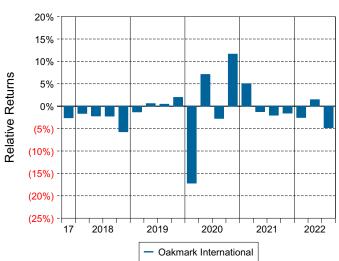
- Oakmark International's portfolio posted a (14.14)% return for the guarter placing it in the 97 percentile of the Callan Non US Equity Mutual Funds group for the guarter and in the 74 percentile for the last year.
- Oakmark International's portfolio underperformed the MSCI ACWI xUS GD by 4.34% for the quarter and underperformed the MSCI ACWI xUS GD for the year by 5.51%.

Quarterly Asset Growth			
Beginning Market Value	\$28,195,145		
Net New Investment	\$0		
Investment Gains/(Losses)	\$-3,986,777		

\$24.208.368

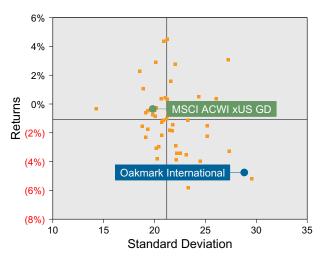
## Performance vs Callan Non US Equity Mutual Funds (Net)





Relative Return vs MSCI ACWI xUS GD

## Callan Non US Equity Mutual Funds (Net) Annualized Five Year Risk vs Return

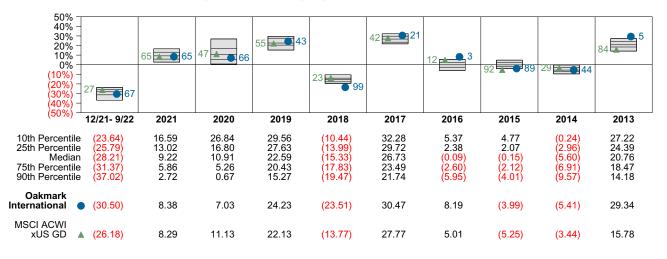


## Oakmark International Return Analysis Summary

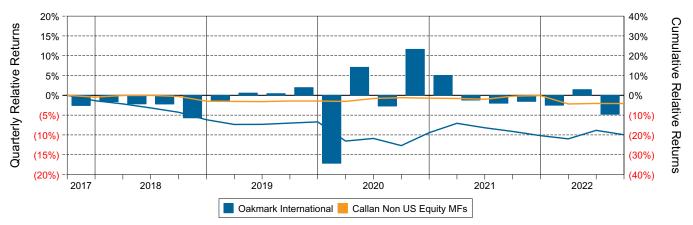
## **Return Analysis**

The graphs below analyze the manager's return on both a risk-adjusted and unadjusted basis. The first chart illustrates the manager's ranking over different periods versus the appropriate style group. The second chart shows the historical quarterly and cumulative manager returns versus the appropriate market benchmark. The last chart illustrates the manager's ranking relative to their style using various risk-adjusted return measures.

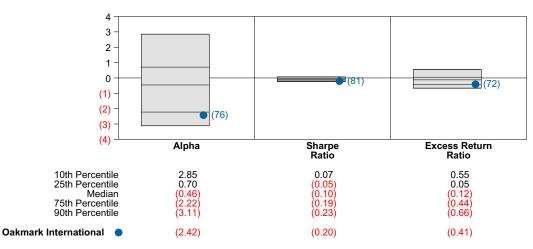
## Performance vs Callan Non US Equity Mutual Funds (Net)



Cumulative and Quarterly Relative Returns vs MSCI ACWI xUS GD



Risk Adjusted Return Measures vs MSCI ACWI xUS GD Rankings Against Callan Non US Equity Mutual Funds (Net) Five Years Ended September 30, 2022



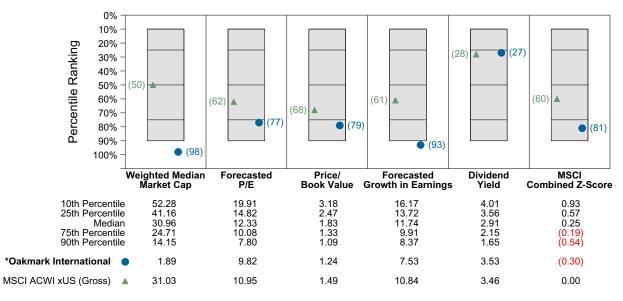


## Oakmark International Equity Characteristics Analysis Summary

## **Portfolio Characteristics**

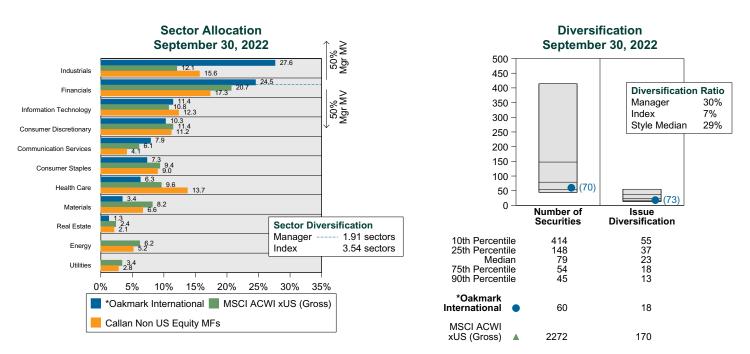
This graph compares the manager's portfolio characteristics with the range of characteristics for the portfolios which make up the manager's style group. This analysis illustrates whether the manager's current holdings are consistent with other managers employing the same style.

## Portfolio Characteristics Percentile Rankings Rankings Against Callan Non US Equity Mutual Funds as of September 30, 2022



## **Sector Weights**

The graph below contrasts the manager's sector weights with those of the benchmark and median sector weights across the members of the peer group. The magnitude of sector weight differences from the index and the manager's sector diversification are also shown. Diversification by number and concentration of holdings are also compared to the benchmark and peer group. Issue Diversification represents by count, and Diversification Ratio by percent, the number of holdings that account for half of the portfolio's market value.

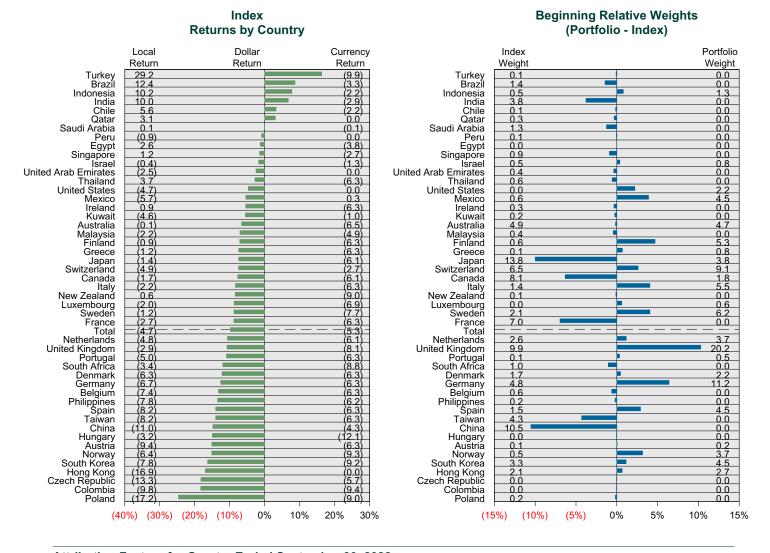


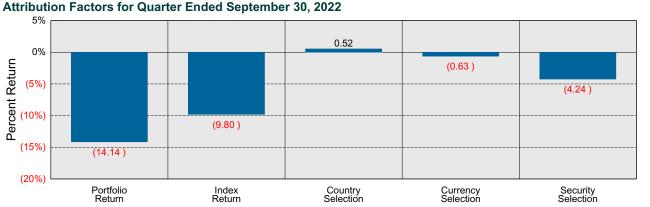
\*9/30/22 portfolio characteristics generated using most recently available holdings (6/30/22) modified based on a "buy-and-hold" assumption (repriced and adjusted for corporate actions). Analysis is then done using current market and company financial data.

## **Oakmark International vs MSCI ACWI xUS GD** Attribution for Quarter Ended September 30, 2022

#### International Attribution

The first chart below illustrates the return for each country in the index sorted from high to low. The total return for the index is highlighted with a dotted line. The second chart (countries presented in the same order) illustrates the manager's country allocation decisions relative to the index. To the extent that the manager over-weighted a country that had a higher return than the total return for the index (above the dotted line) it contributes positively to the manager's country (or currency) selection effect. The last chart details the manager return, the index return, and the attribution factors for the quarter.





## Mondrian International Period Ended September 30, 2022

#### **Investment Philosophy**

Mondrian's value driven investment philosophy is based on the belief that investments need to be evaluated in terms of their fundamental long-term value. In the management of international equity assets, they invest in securities where rigorous dividend discount analysis identifies value in terms of the long term flow of income. Mondrian's management fee is 80 bps on all assets.

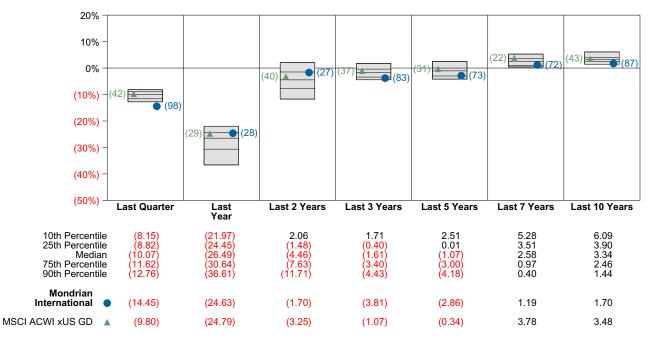
### **Quarterly Summary and Highlights**

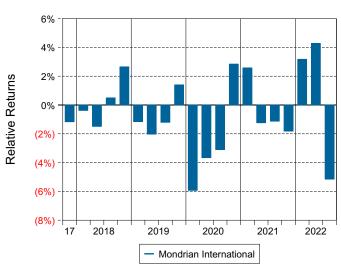
- Mondrian International's portfolio posted a (14.45)% return for the quarter placing it in the 98 percentile of the Callan Non US Equity Mutual Funds group for the quarter and in the 28 percentile for the last year.
- Mondrian International's portfolio underperformed the MSCI ACWI xUS GD by 4.65% for the quarter and outperformed the MSCI ACWI xUS GD for the year by 0.16%.

## Quarterly Asset Growth

Beginning Market Value	\$29,325,792
Net New Investment	\$-6,000,000
Investment Gains/(Losses)	\$-3,296,083
Ending Market Value	\$20,029,709

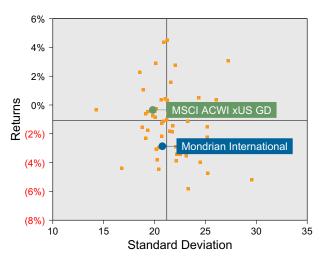






Relative Return vs MSCI ACWI xUS GD

Callan Non US Equity Mutual Funds (Net) Annualized Five Year Risk vs Return

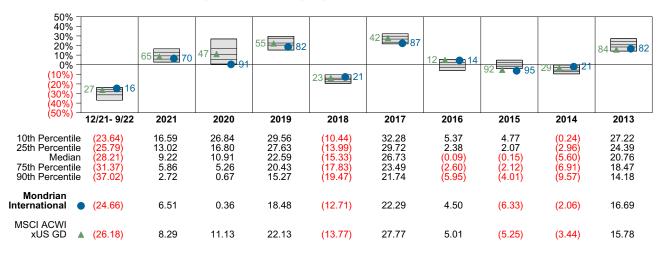


## Mondrian International Return Analysis Summary

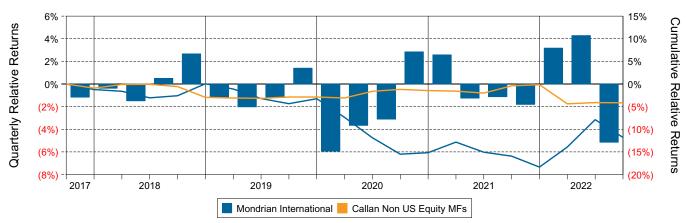
## **Return Analysis**

The graphs below analyze the manager's return on both a risk-adjusted and unadjusted basis. The first chart illustrates the manager's ranking over different periods versus the appropriate style group. The second chart shows the historical quarterly and cumulative manager returns versus the appropriate market benchmark. The last chart illustrates the manager's ranking relative to their style using various risk-adjusted return measures.

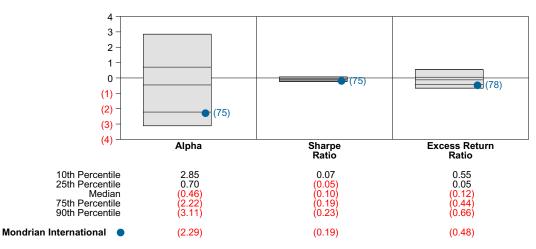
## Performance vs Callan Non US Equity Mutual Funds (Net)



Cumulative and Quarterly Relative Returns vs MSCI ACWI xUS GD



Risk Adjusted Return Measures vs MSCI ACWI xUS GD Rankings Against Callan Non US Equity Mutual Funds (Net) Five Years Ended September 30, 2022

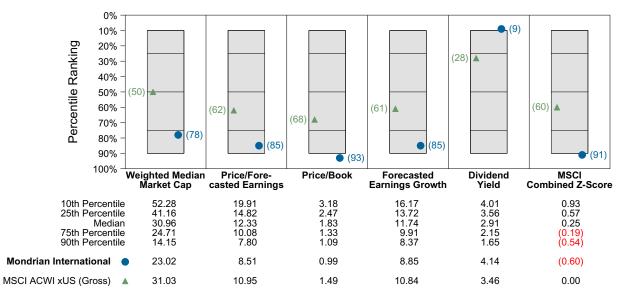


## Mondrian International Equity Characteristics Analysis Summary

## **Portfolio Characteristics**

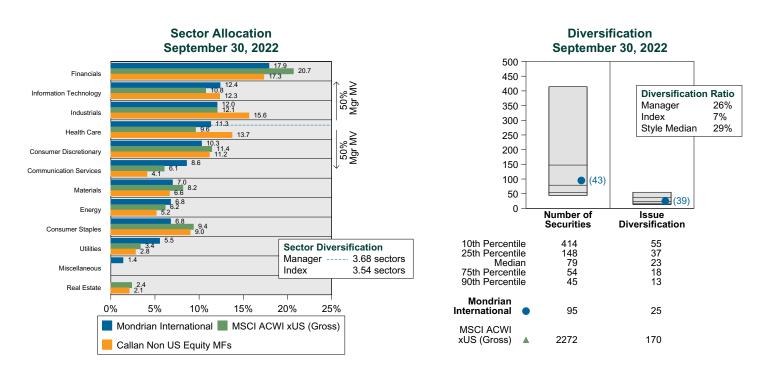
This graph compares the manager's portfolio characteristics with the range of characteristics for the portfolios which make up the manager's style group. This analysis illustrates whether the manager's current holdings are consistent with other managers employing the same style.

## Portfolio Characteristics Percentile Rankings Rankings Against Callan Non US Equity Mutual Funds as of September 30, 2022



## **Sector Weights**

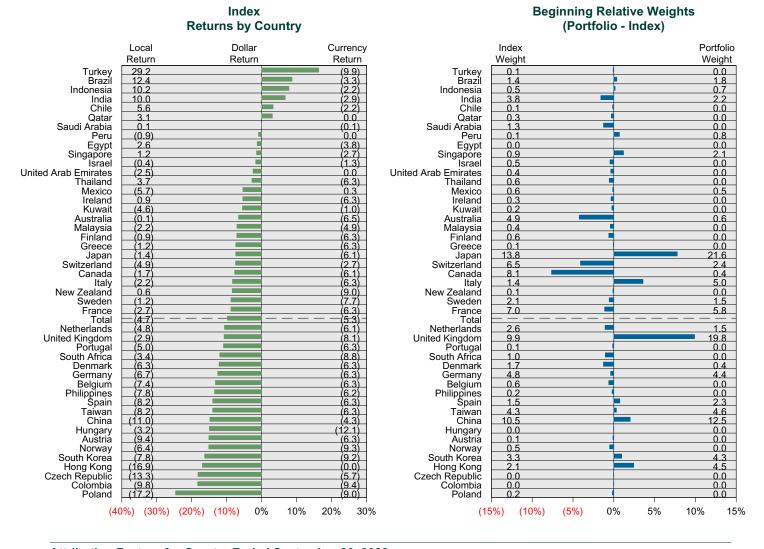
The graph below contrasts the manager's sector weights with those of the benchmark and median sector weights across the members of the peer group. The magnitude of sector weight differences from the index and the manager's sector diversification are also shown. Diversification by number and concentration of holdings are also compared to the benchmark and peer group. Issue Diversification represents by count, and Diversification Ratio by percent, the number of holdings that account for half of the portfolio's market value.

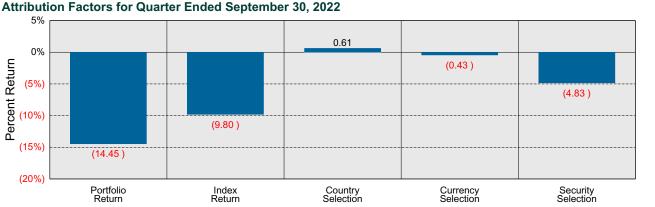


## Mondrian International vs MSCI ACWI xUS GD Attribution for Quarter Ended September 30, 2022

#### **International Attribution**

The first chart below illustrates the return for each country in the index sorted from high to low. The total return for the index is highlighted with a dotted line. The second chart (countries presented in the same order) illustrates the manager's country allocation decisions relative to the index. To the extent that the manager over-weighted a country that had a higher return than the total return for the index (above the dotted line) it contributes positively to the manager's country (or currency) selection effect. The last chart details the manager return, the index return, and the attribution factors for the quarter.





## T. Rowe Price Intl Small Cap Period Ended September 30, 2022

#### **Investment Philosophy**

T. Rowe's International Small Cap strategy has been managed within a multi-portfolio manager structure with regional responsibilities since inception. The group has been incredibly stable, however, in 2021 Ben Griffiths took on the leadership role of the team from previous portfolio manager, Justin Thomson, who was elevated to head of T. Rowe's International Equity division. Fortunately, Griffiths has been a member of the team since 2006 and well equipped to take over. The investment process focuses on finding high quality businesses that can generate performance beyond a business cycle. The team takes a long-term approach to identify 200 to 250 stocks for the portfolio, diversified across sectors and regions. Historical results are impressive as the portfolio's investments in compounding growth companies have done well, although the strategy may struggle in commodity-driven and/or cyclical regimes. Portfolio was funded September 2017. Historical returns are that of the manager's composite.

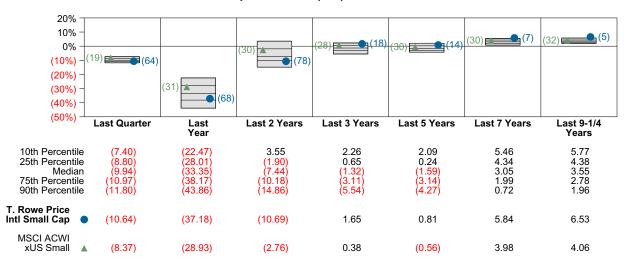
#### **Quarterly Summary and Highlights**

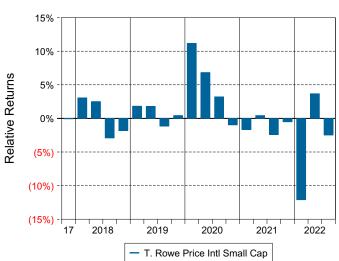
- T. Rowe Price Intl Small Cap's portfolio posted a (10.64)% return for the quarter placing it in the 64 percentile of the Callan International Small Cap Mut Funds group for the quarter and in the 68 percentile for the last year.
- T. Rowe Price Intl Small Cap's portfolio underperformed the MSCI ACWI xUS Small by 2.28% for the quarter and underperformed the MSCI ACWI xUS Small for the year by 8.24%.

## Quarterly Asset Growth

Beginning Market Value	\$19,884,625
Net New Investment	\$0
Investment Gains/(Losses)	\$-2,116,409
Ending Market Value	\$17,768,216

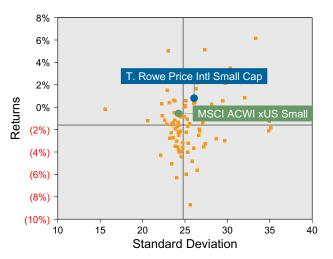
#### Performance vs Callan International Small Cap Mut Funds (Net)





Relative Return vs MSCI ACWI xUS Small

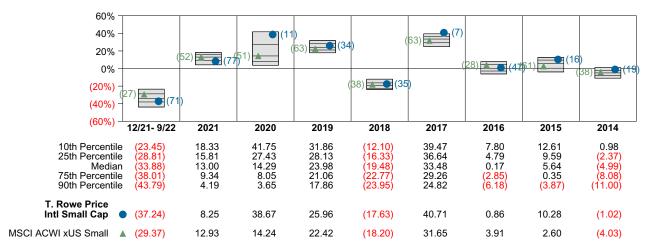
Callan International Small Cap Mut Funds (Net) Annualized Five Year Risk vs Return



## T. Rowe Price Intl Small Cap Return Analysis Summary

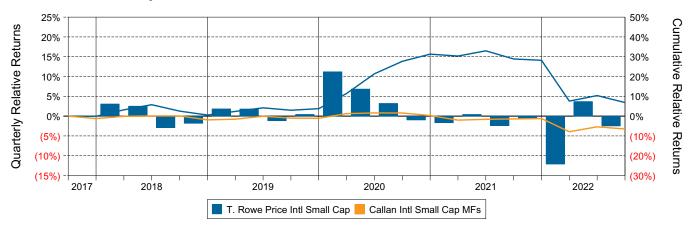
## **Return Analysis**

The graphs below analyze the manager's return on both a risk-adjusted and unadjusted basis. The first chart illustrates the manager's ranking over different periods versus the appropriate style group. The second chart shows the historical quarterly and cumulative manager returns versus the appropriate market benchmark. The last chart illustrates the manager's ranking relative to their style using various risk-adjusted return measures.

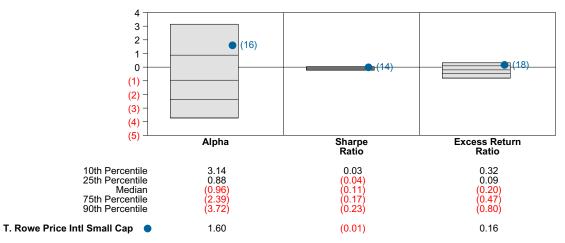




Cumulative and Quarterly Relative Returns vs MSCI ACWI xUS Small



Risk Adjusted Return Measures vs MSCI ACWI xUS Small Rankings Against Callan International Small Cap Mut Funds (Net) Five Years Ended September 30, 2022

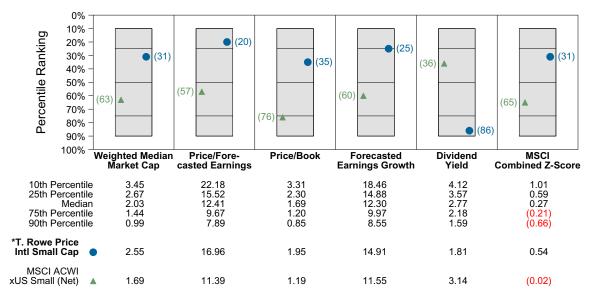


## T. Rowe Price Intl Small Cap Equity Characteristics Analysis Summary

## **Portfolio Characteristics**

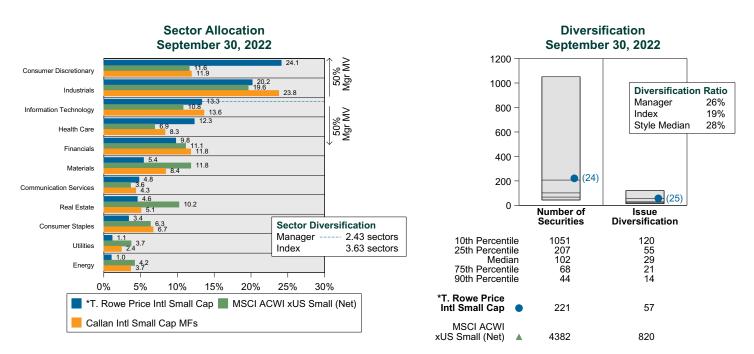
This graph compares the manager's portfolio characteristics with the range of characteristics for the portfolios which make up the manager's style group. This analysis illustrates whether the manager's current holdings are consistent with other managers employing the same style.

## Portfolio Characteristics Percentile Rankings Rankings Against Callan International Small Cap Mut Funds as of September 30, 2022



## **Sector Weights**

The graph below contrasts the manager's sector weights with those of the benchmark and median sector weights across the members of the peer group. The magnitude of sector weight differences from the index and the manager's sector diversification are also shown. Diversification by number and concentration of holdings are also compared to the benchmark and peer group. Issue Diversification represents by count, and Diversification Ratio by percent, the number of holdings that account for half of the portfolio's market value.



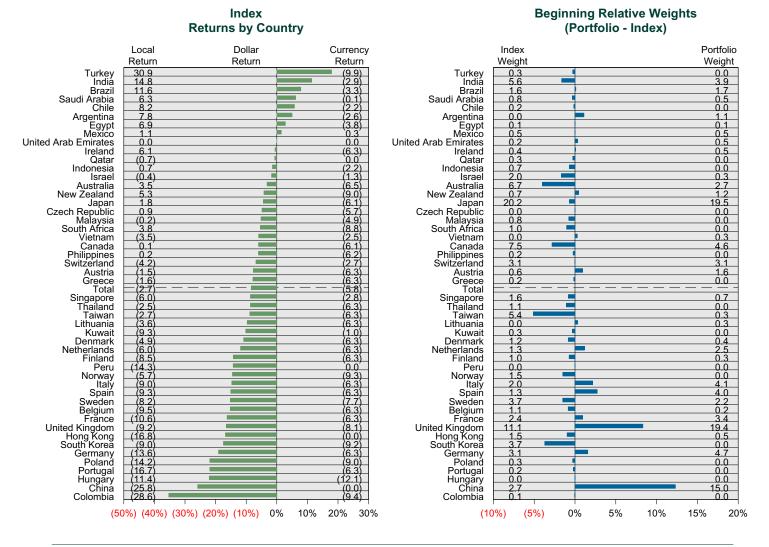
\*9/30/22 portfolio characteristics generated using most recently available holdings (6/30/22) modified based on a "buy-and-hold" assumption (repriced and adjusted for corporate actions). Analysis is then done using current market and company financial data.

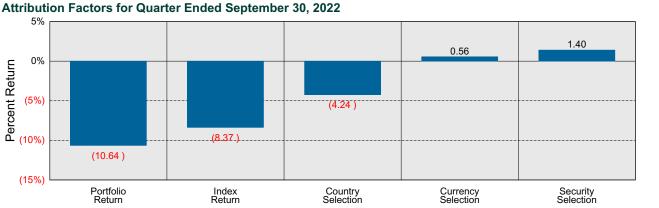


## T. Rowe Price Intl Small Cap vs MSCI ACWI xUS Small Attribution for Quarter Ended September 30, 2022

#### **International Attribution**

The first chart below illustrates the return for each country in the index sorted from high to low. The total return for the index is highlighted with a dotted line. The second chart (countries presented in the same order) illustrates the manager's country allocation decisions relative to the index. To the extent that the manager over-weighted a country that had a higher return than the total return for the index (above the dotted line) it contributes positively to the manager's country (or currency) selection effect. The last chart details the manager return, the index return, and the attribution factors for the quarter.





## NinetyOne Period Ended September 30, 2022

#### **Investment Philosophy**

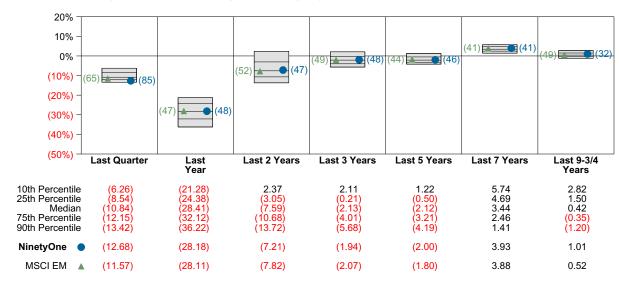
Ninety One North America's 4Factor Equity team believes that share prices are driven by four key attributes over time and investing in companies that display these characteristics will drive long-term performance. They look to invest in high quality, attractively valued companies, which are improving operating performance and receiving increasing investor attention. These four factors (i.e., Strategy, Value, Earnings, and Technicals) are confirmed as performance drivers by academic research, empirical testing and intuitive reasoning. They believe that each factor can be a source of outperformance but in combination they are intended to produce more stable returns over the market cycle. Ninety One North America's management fee is 80 bps on all assets. The portfolio was funded June 2017. Historical returns are that of the manager's composite.

#### **Quarterly Summary and Highlights**

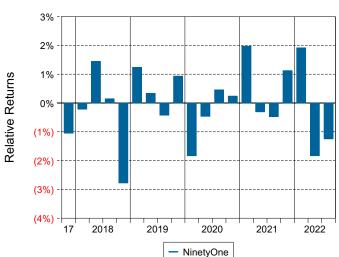
- NinetyOne's portfolio posted a (12.68)% return for the quarter placing it in the 85 percentile of the Morningstar Diversified Emg Mkts Fds group for the quarter and in the 48 percentile for the last year.
- NinetyOne's portfolio underperformed the MSCI EM by 1.10% for the quarter and underperformed the MSCI EM for the year by 0.07%.

Quarterly Asset	Growth
inning Market Value	\$14,263,178

Beginning Market Value	\$14,263,178
Net New Investment	\$0
Investment Gains/(Losses)	\$-1,782,160
Ending Market Value	\$12,481,018

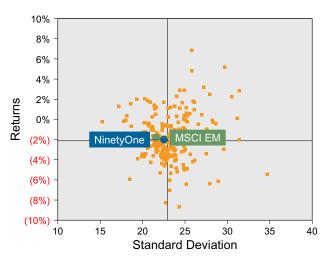


#### Performance vs Morningstar Diversified Emg Mkts Fds (Net)



**Relative Return vs MSCI EM** 

#### Morningstar Diversified Emg Mkts Fds (Net) Annualized Five Year Risk vs Return

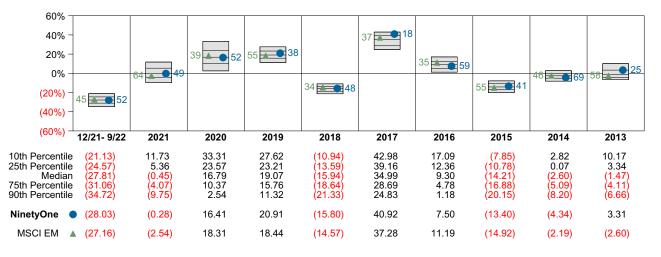


## NinetyOne Return Analysis Summary

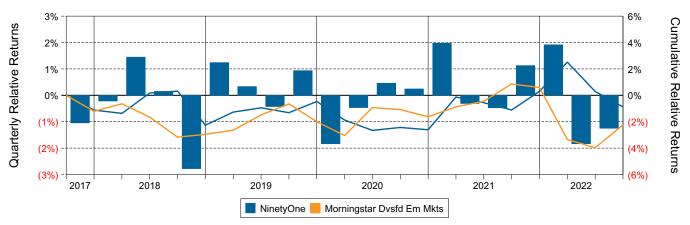
## **Return Analysis**

The graphs below analyze the manager's return on both a risk-adjusted and unadjusted basis. The first chart illustrates the manager's ranking over different periods versus the appropriate style group. The second chart shows the historical quarterly and cumulative manager returns versus the appropriate market benchmark. The last chart illustrates the manager's ranking relative to their style using various risk-adjusted return measures.

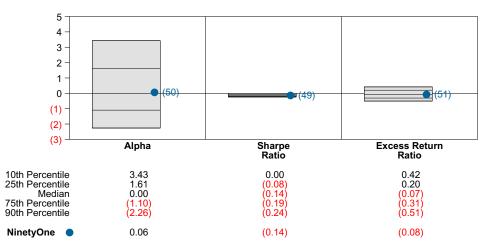




## **Cumulative and Quarterly Relative Returns vs MSCI EM**



Risk Adjusted Return Measures vs MSCI EM Rankings Against Morningstar Diversified Emg Mkts Fds (Net) Five Years Ended September 30, 2022



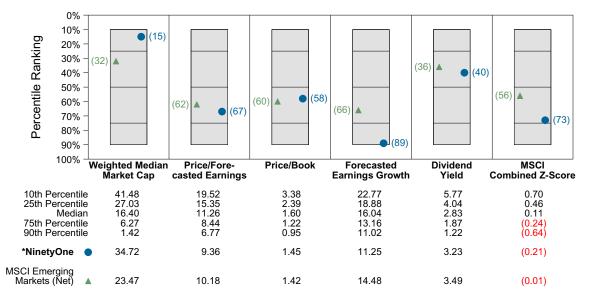


## NinetyOne Equity Characteristics Analysis Summary

## **Portfolio Characteristics**

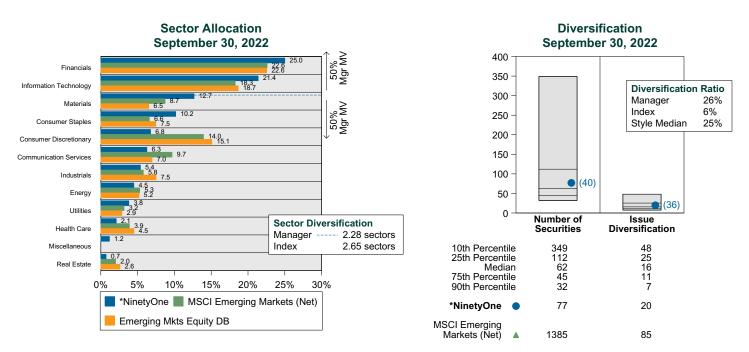
This graph compares the manager's portfolio characteristics with the range of characteristics for the portfolios which make up the manager's style group. This analysis illustrates whether the manager's current holdings are consistent with other managers employing the same style.

## Portfolio Characteristics Percentile Rankings Rankings Against Emerging Markets Equity DB as of September 30, 2022



## **Sector Weights**

The graph below contrasts the manager's sector weights with those of the benchmark and median sector weights across the members of the peer group. The magnitude of sector weight differences from the index and the manager's sector diversification are also shown. Diversification by number and concentration of holdings are also compared to the benchmark and peer group. Issue Diversification represents by count, and Diversification Ratio by percent, the number of holdings that account for half of the portfolio's market value.



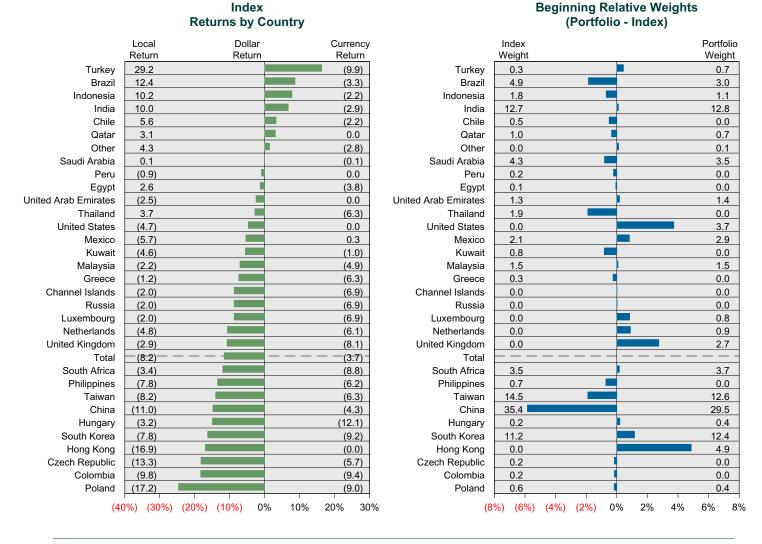
\*9/30/22 portfolio characteristics generated using most recently available holdings (6/30/22) modified based on a "buy-and-hold" assumption (repriced and adjusted for corporate actions). Analysis is then done using current market and company financial data.



## NinetyOne vs MSCI EM Attribution for Quarter Ended September 30, 2022

#### **International Attribution**

The first chart below illustrates the return for each country in the index sorted from high to low. The total return for the index is highlighted with a dotted line. The second chart (countries presented in the same order) illustrates the manager's country allocation decisions relative to the index. To the extent that the manager over-weighted a country that had a higher return than the total return for the index (above the dotted line) it contributes positively to the manager's country (or currency) selection effect. The last chart details the manager return, the index return, and the attribution factors for the quarter.





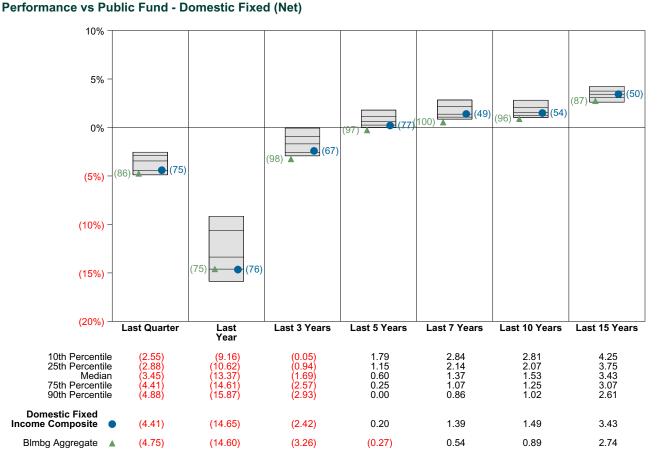
## Domestic Fixed Income Composite Period Ended September 30, 2022

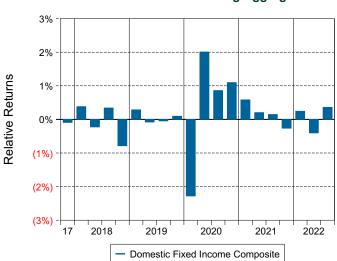
#### **Quarterly Summary and Highlights**

- Domestic Fixed Income Composite's portfolio posted a (4.41)% return for the quarter placing it in the 75 percentile of the Public Fund Domestic Fixed group for the quarter and in the 76 percentile for the last year.
- Domestic Fixed Income Composite's portfolio outperformed the Blmbg Aggregate by 0.34% for the quarter and underperformed the Blmbg Aggregate for the year by 0.06%.

#### **Quarterly Asset Growth**

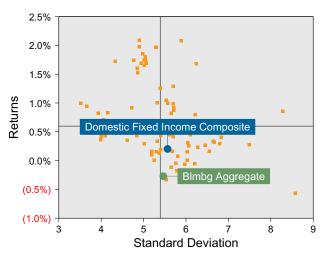
Beginning Market Value	\$125,692,476
Net New Investment	\$-3,000,000
Investment Gains/(Losses)	\$-5,534,656
Ending Market Value	\$117,157,820





#### Relative Return vs Blmbg Aggregate

## Public Fund - Domestic Fixed (Net) Annualized Five Year Risk vs Return

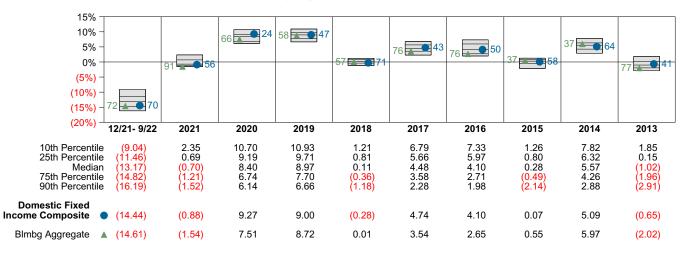


## Domestic Fixed Income Composite Return Analysis Summary

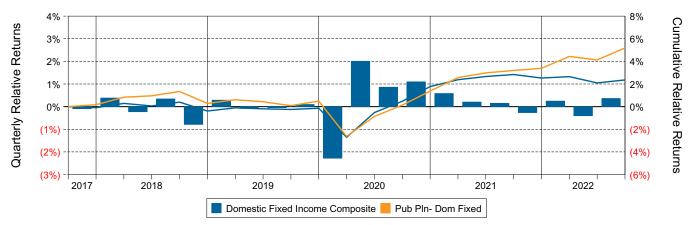
## **Return Analysis**

The graphs below analyze the manager's return on both a risk-adjusted and unadjusted basis. The first chart illustrates the manager's ranking over different periods versus the appropriate style group. The second chart shows the historical quarterly and cumulative manager returns versus the appropriate market benchmark. The last chart illustrates the manager's ranking relative to their style using various risk-adjusted return measures.

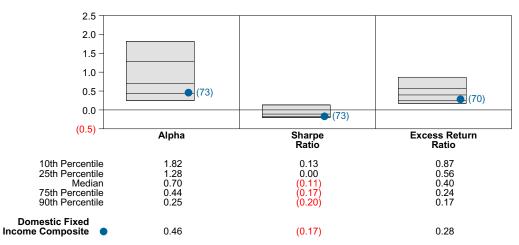
## Performance vs Public Fund - Domestic Fixed (Net)



Cumulative and Quarterly Relative Returns vs Blmbg Aggregate



## Risk Adjusted Return Measures vs Blmbg Aggregate Rankings Against Public Fund - Domestic Fixed (Net) Five Years Ended September 30, 2022

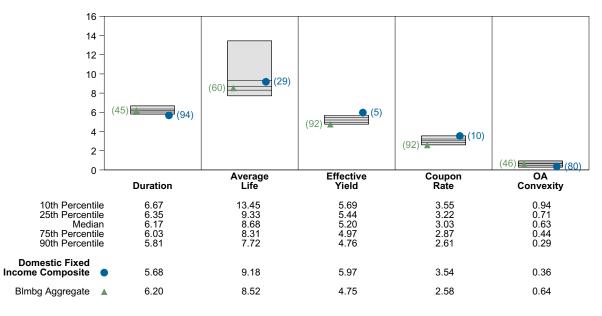


## **Domestic Fixed Income Composite Bond Characteristics Analysis Summary**

## **Portfolio Characteristics**

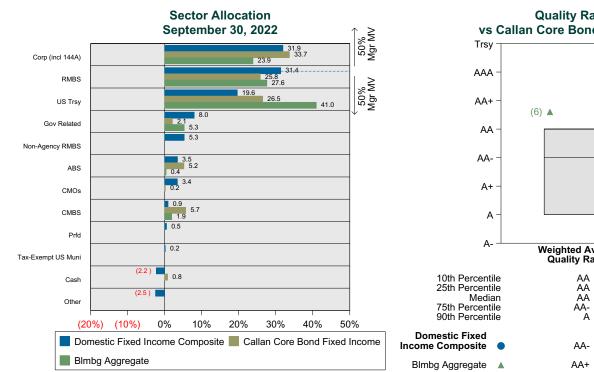
This graph compares the manager's portfolio characteristics with the range of characteristics for the portfolios which make up the manager's style group. This analysis illustrates whether the manager's current holdings are consistent with other managers employing the same style.

## **Fixed Income Portfolio Characteristics Rankings Against Callan Core Bond Fixed Income** as of September 30, 2022

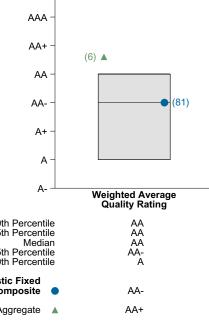


## Sector Allocation and Quality Ratings

The first graph compares the manager's sector allocation with the average allocation across all the members of the manager's style. The second graph compares the manager's weighted average quality rating with the range of quality ratings for the style.



## **Quality Ratings** vs Callan Core Bond Fixed Income



# Dodge & Cox Income Period Ended September 30, 2022

#### **Investment Philosophy**

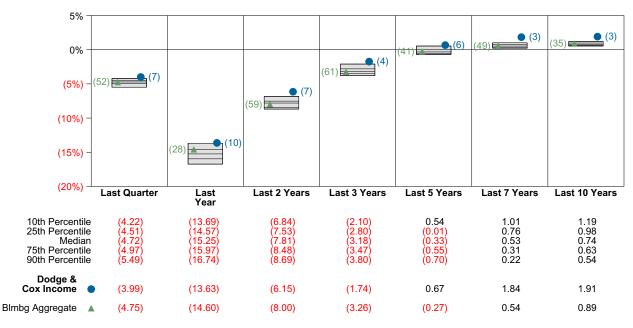
Dodge & Cox employs a bottom-up, value-oriented approach to construct portfolios. In-depth fundamental research is a hallmark of the process. The Fund can be expected to have an underweight in US Treasuries, an overweight in corporate credit and a higher yield than the benchmark. Turnover is low and the investors should have a long-term investment horizon. A maximum of 20% may be invested in securities rated below investment grade, but historically the amount has been less.

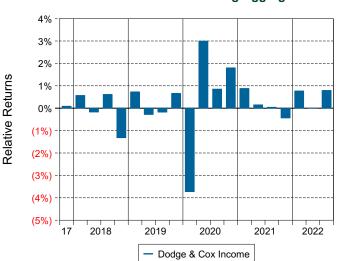
#### **Quarterly Summary and Highlights**

- Dodge & Cox Income's portfolio posted a (3.99)% return for the quarter placing it in the 7 percentile of the Callan Core Bond Mutual Funds group for the quarter and in the 10 percentile for the last year.
- Dodge & Cox Income's portfolio outperformed the BImbg Aggregate by 0.76% for the quarter and outperformed the BImbg Aggregate for the year by 0.96%.

Quarterly Asset Growth		
Beginning Market Value	\$62,459,347	
Net New Investment	\$-1,000,000	
Investment Gains/(Losses)	\$-2,493,782	
Ending Market Value	\$58,965,564	

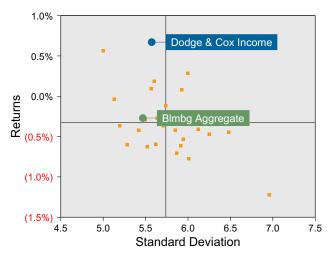






#### Relative Return vs Blmbg Aggregate

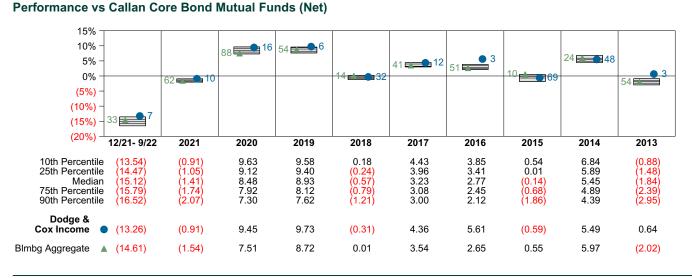
#### Callan Core Bond Mutual Funds (Net) Annualized Five Year Risk vs Return



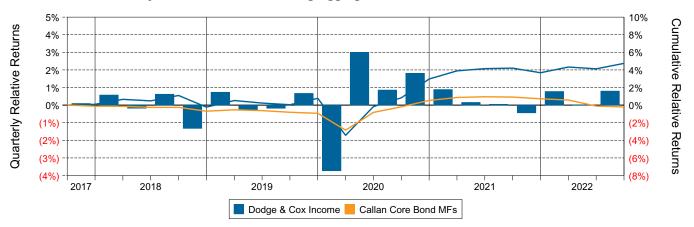
# Dodge & Cox Income Return Analysis Summary

#### **Return Analysis**

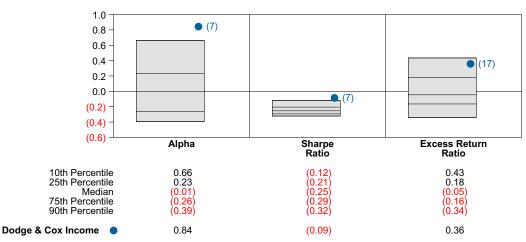
The graphs below analyze the manager's return on both a risk-adjusted and unadjusted basis. The first chart illustrates the manager's ranking over different periods versus the appropriate style group. The second chart shows the historical quarterly and cumulative manager returns versus the appropriate market benchmark. The last chart illustrates the manager's ranking relative to their style using various risk-adjusted return measures.



Cumulative and Quarterly Relative Returns vs Blmbg Aggregate



Risk Adjusted Return Measures vs Blmbg Aggregate Rankings Against Callan Core Bond Mutual Funds (Net) Five Years Ended September 30, 2022



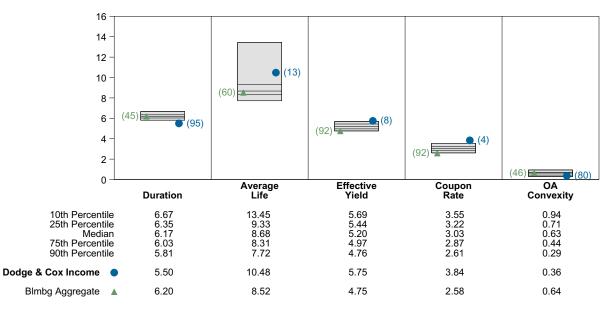


# Dodge & Cox Income Bond Characteristics Analysis Summary

#### **Portfolio Characteristics**

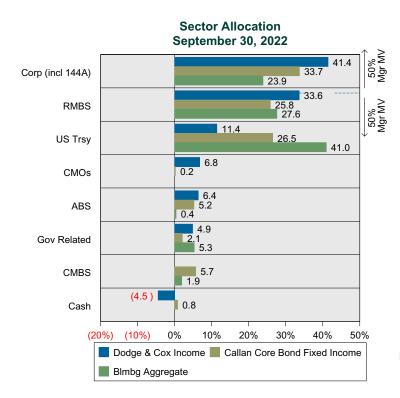
This graph compares the manager's portfolio characteristics with the range of characteristics for the portfolios which make up the manager's style group. This analysis illustrates whether the manager's current holdings are consistent with other managers employing the same style.

#### Fixed Income Portfolio Characteristics Rankings Against Callan Core Bond Fixed Income as of September 30, 2022

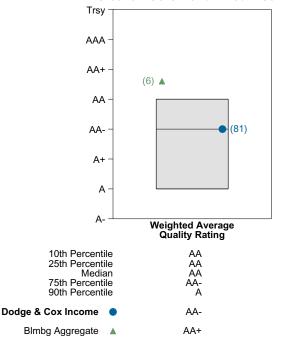


### Sector Allocation and Quality Ratings

The first graph compares the manager's sector allocation with the average allocation across all the members of the manager's style. The second graph compares the manager's weighted average quality rating with the range of quality ratings for the style.



### Quality Ratings vs Callan Core Bond Fixed Income



# PIMCO Period Ended September 30, 2022

#### **Investment Philosophy**

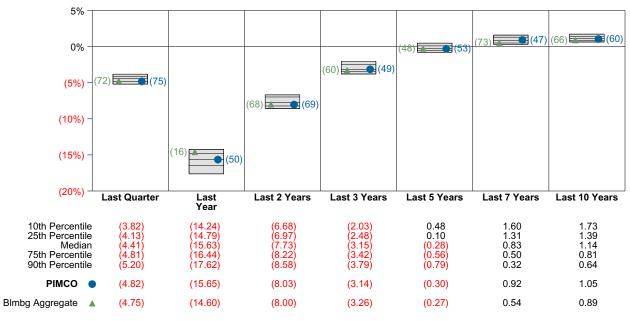
The Total Return fund is a core plus strategy managed by a team of PIMCO's senior investment professionals. PIMCO is well known for its macroeconomic forecasts, which contribute to the top-down elements of its investment process while sector teams and traders drive the bottom-up security selection choices. The strategy is benchmarked to the Bloomberg U.S. Aggregate Index and invests in a broad set of fixed income sectors. Duration is generally within two years of the benchmark. The Fund allows up to 20% in high yield and 20% in foreign currency exposure.

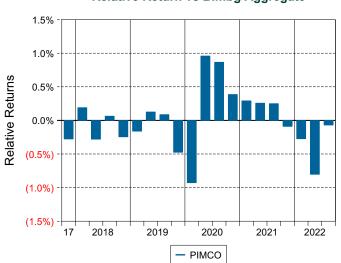
#### **Quarterly Summary and Highlights**

- PIMCO's portfolio posted a (4.82)% return for the quarter placing it in the 75 percentile of the Callan Core Plus Mutual Funds group for the quarter and in the 50 percentile for the last year.
- PIMCO's portfolio underperformed the BImbg Aggregate by 0.07% for the quarter and underperformed the BImbg Aggregate for the year by 1.05%.

#### Performance vs Callan Core Plus Mutual Funds (Net)

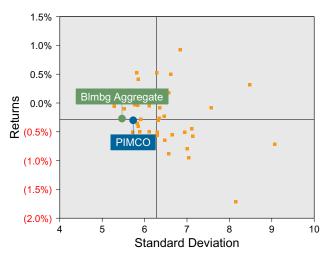
Quarterly Asset Growth					
Beginning Market Value \$63,233,129					
Net New Investment	\$-2,000,000				
Investment Gains/(Losses)	\$-3,040,873				
Ending Market Value	\$58,192,256				





#### Relative Return vs Blmbg Aggregate

### Callan Core Plus Mutual Funds (Net) Annualized Five Year Risk vs Return

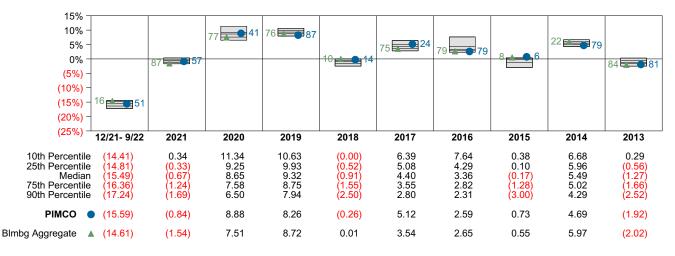


# PIMCO Return Analysis Summary

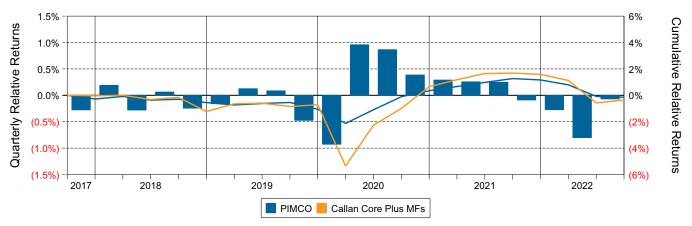
#### **Return Analysis**

The graphs below analyze the manager's return on both a risk-adjusted and unadjusted basis. The first chart illustrates the manager's ranking over different periods versus the appropriate style group. The second chart shows the historical quarterly and cumulative manager returns versus the appropriate market benchmark. The last chart illustrates the manager's ranking relative to their style using various risk-adjusted return measures.

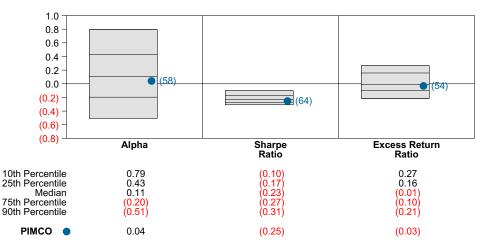
### Performance vs Callan Core Plus Mutual Funds (Net)



Cumulative and Quarterly Relative Returns vs Blmbg Aggregate



Risk Adjusted Return Measures vs Blmbg Aggregate Rankings Against Callan Core Plus Mutual Funds (Net) Five Years Ended September 30, 2022

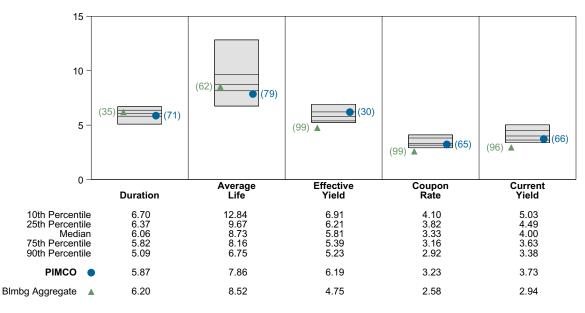


# PIMCO Bond Characteristics Analysis Summary

#### **Portfolio Characteristics**

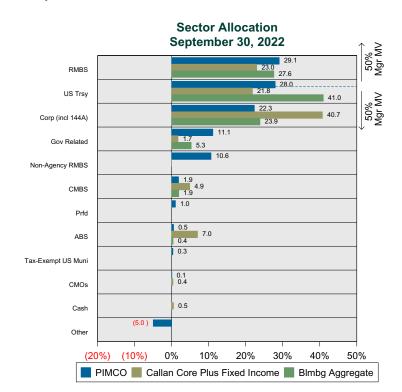
This graph compares the manager's portfolio characteristics with the range of characteristics for the portfolios which make up the manager's style group. This analysis illustrates whether the manager's current holdings are consistent with other managers employing the same style.

#### Fixed Income Portfolio Characteristics Rankings Against Callan Core Plus Fixed Income as of September 30, 2022

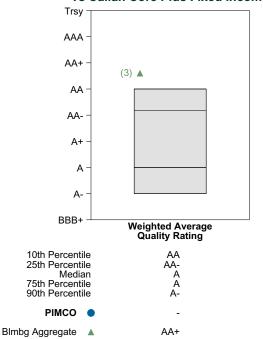


### Sector Allocation and Quality Ratings

The first graph compares the manager's sector allocation with the average allocation across all the members of the manager's style. The second graph compares the manager's weighted average quality rating with the range of quality ratings for the style.



# Quality Ratings vs Callan Core Plus Fixed Income





Infrastructure

## IFM Global Infrastructure Period Ended September 30, 2022

#### **Investment Philosophy**

IFM Investors believes a professionally managed portfolio of infrastructure assets can provide long-term institutional investors with significant benefits: diversification, earnings stability, participation in economic growth, protection from inflation and portfolio risk management. Infrastructure assets also allow investors to match their long-term liabilities with long-term investments.

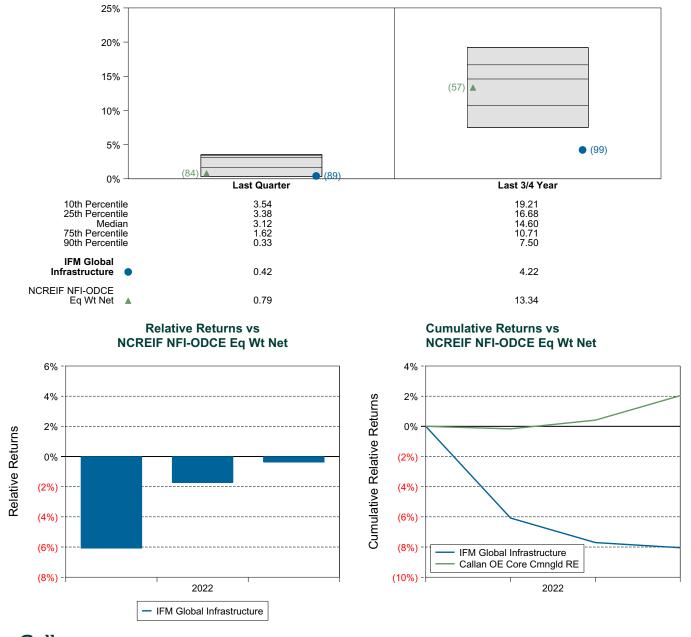
#### **Quarterly Summary and Highlights**

- IFM Global Infrastructure's portfolio posted a 0.42% return for the quarter placing it in the 89 percentile of the Callan Open End Core Cmmingled Real Est group for the quarter and in the 99 percentile for the last three-quarter year.
- IFM Global Infrastructure's portfolio underperformed the NCREIF NFI-ODCE Eq Wt Net by 0.37% for the quarter and underperformed the NCREIF NFI-ODCE Eq Wt Net for the three-quarter year by 9.12%.

Quarterly	Asset	Growth	
-----------	-------	--------	--

Beginning Market Value	\$17,955,086
Net New Investment	\$0
Investment Gains/(Losses)	\$74,876
Ending Market Value	\$18,029,962





## JP Morgan Infrastructure Period Ended September 30, 2022

#### **Investment Philosophy**

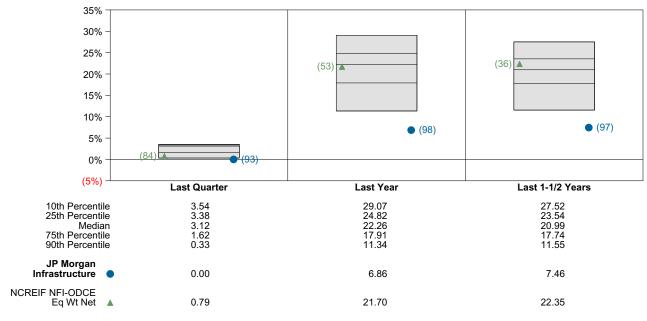
The JPMorgan Infrastructure Investments Fund ("IIF") looks to add value through its ability to build upon existing investments and de-risk future investments without the constraint of multiple fund vintage conflicts. In addition, as an open-end fund, IIF focuses on driving sustained operational improvements and efficiencies as well as long-term value. Short-term improvements and exit timing largely dependent upon market conditions, are not priorities.

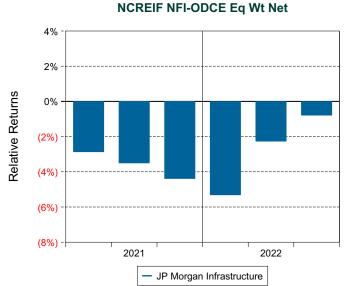
#### **Quarterly Summary and Highlights**

- JP Morgan Infrastructure's portfolio posted a 0.00% return for the quarter placing it in the 93 percentile of the Callan Open End Core Cmmingled Real Est group for the quarter and in the 98 percentile for the last year.
- JP Morgan Infrastructure's portfolio underperformed the NCREIF NFI-ODCE Eq Wt Net by 0.79% for the quarter and underperformed the NCREIF NFI-ODCE Eq Wt Net for the year by 14.84%.

Quarterly Asset Growth					
Beginning Market Value \$18,070,098					
Net New Investment	\$0				
Investment Gains/(Losses)	\$0				
Ending Market Value	\$18,070,098				

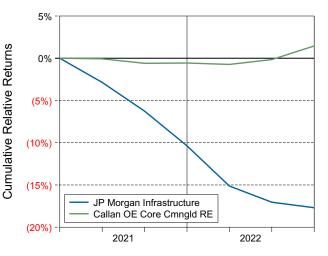






#### Relative Returns vs CREIF NFI-ODCE Eq Wt Net

### Cumulative Returns vs NCREIF NFI-ODCE Eq Wt Net



Real Estate

# Real Estate Composite Period Ended September 30, 2022

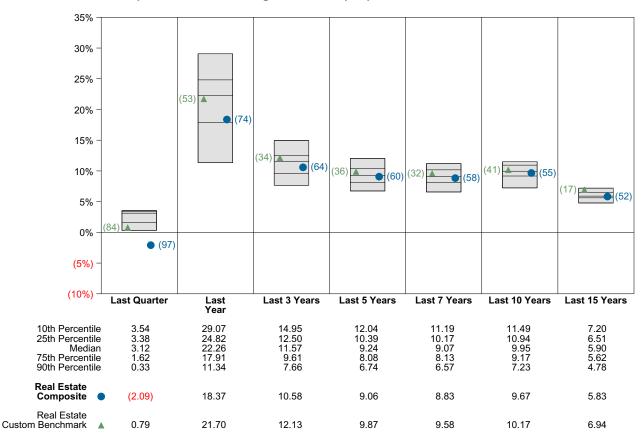
#### **Quarterly Summary and Highlights**

- Real Estate Composite's portfolio posted a (2.09)% return for the quarter placing it in the 97 percentile of the Callan Open End Core Cmmingled Real Est group for the quarter and in the 74 percentile for the last year.
- Real Estate Composite's portfolio underperformed the Real Estate Custom Benchmark by 2.88% for the quarter and underperformed the Real Estate Custom Benchmark for the year by 3.34%.

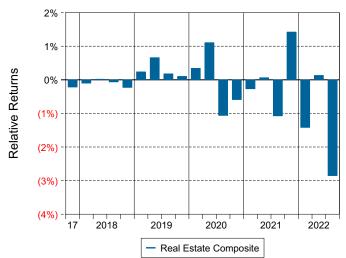
#### Performance vs Callan Open End Core Cmmingled Real Est (Net)

#### Quarterly Asset Growth

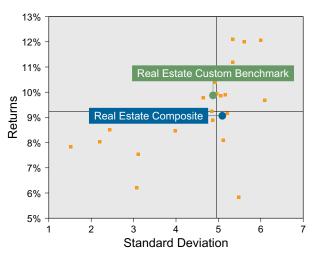
Beginning Market Value	\$94,426,197
Net New Investment	\$450,000
Investment Gains/(Losses)	\$-1,978,508
Ending Market Value	\$92,897,689







Callan Open End Core Cmmingled Real Est (Net) Annualized Five Year Risk vs Return



## RREEF Private Period Ended September 30, 2022

#### **Investment Philosophy**

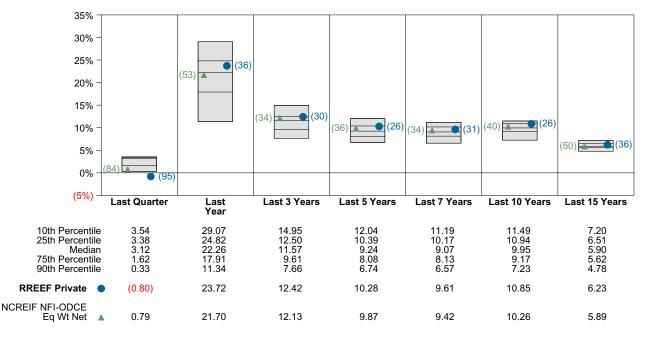
RREEF America II acquires 100 percent equity interests in small- to medium-sized (\$10 million to \$70 million) apartment, industrial, retail and office properties in targeted metropolitan areas within the continental United States. The fund capitalizes on RREEF's national research capabilities and market presence to identify superior investment opportunities in major metropolitan areas across the United States.

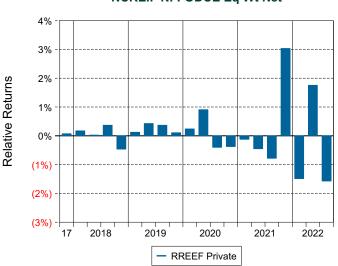
#### **Quarterly Summary and Highlights**

- RREEF Private's portfolio posted a (0.80)% return for the quarter placing it in the 95 percentile of the Callan Open End Core Cmmingled Real Est group for the quarter and in the 36 percentile for the last year.
- RREEF Private's portfolio underperformed the NCREIF NFI-ODCE Eq Wt Net by 1.59% for the quarter and outperformed the NCREIF NFI-ODCE Eq Wt Net for the year by 2.02%.

Quarterly Asset Growth					
Beginning Market Value \$47,626,706					
Net New Investment	\$450,000				
Investment Gains/(Losses)	\$-382,321				
Ending Market Value	\$47,694,385				

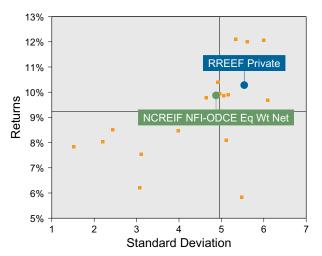






#### Relative Returns vs NCREIF NFI-ODCE Eq Wt Net

Callan Open End Core Cmmingled Real Est (Net) Annualized Five Year Risk vs Return



# Barings Core Property Fund Period Ended September 30, 2022

#### **Investment Philosophy**

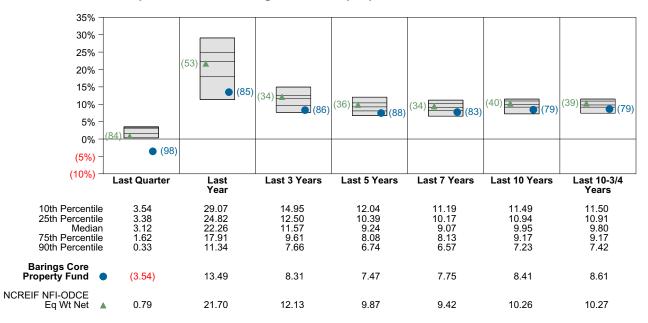
Barings believes that the investment strategy for the Core Property Fund is unique with the goal of achieving returns in excess of the benchmark index, the NFI-ODCE Index, with a level of risk associated with a core fund. The construct of the Fund relies heavily on input from Barings Research, which provided the fundamentals for the investment strategy. Strategic targets and fund exposure which differentiate the Fund from its competitors with respect to both its geographic and property type weightings, and we believe will result in performance in excess of industry benchmarks over the long-term.

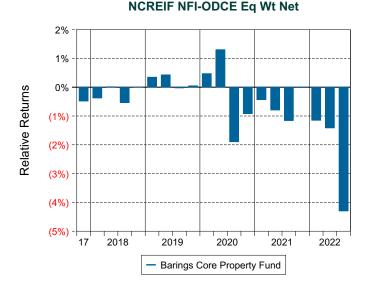
#### **Quarterly Summary and Highlights**

- Barings Core Property Fund's portfolio posted a (3.54)% return for the quarter placing it in the 98 percentile of the Callan Open End Core Cmmingled Real Est group for the quarter and in the 85 percentile for the last year.
- Barings Core Property Fund's portfolio underperformed the NCREIF NFI-ODCE Eq Wt Net by 4.33% for the quarter and underperformed the NCREIF NFI-ODCE Eq Wt Net for the year by 8.22%.

Quarterly Asset Growth				
Beginning Market Value \$45,049,49 <sup>2</sup>				
Net New Investment	\$0			
Investment Gains/(Losses)	\$-1,596,187			
Ending Market Value	\$43,453,304			

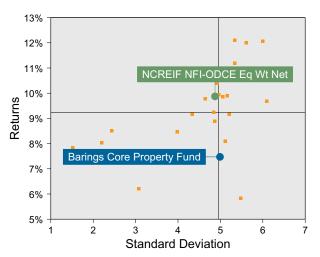
#### Performance vs Callan Open End Core Cmmingled Real Est (Net)





**Relative Returns vs** 

Callan Open End Core Cmmingled Real Est (Net) Annualized Five Year Risk vs Return



Capital Markets Review

### **U.S. EQUITY**

#### Worst three-quarter start to year in decades

- The S&P 500 Index fell 4.9% in 3Q22; all major U.S. indices across styles and market cap ranges were negative except for the Russell 2000 Growth Index, which gained 0.24%.
- During the quarter, all sectors posted negative returns except for Energy (+2%) and Consumer Discretionary (+4%). The return for Consumer Discretionary was aided by an exceptional July when the sector was up more than 18%. Returns for Real Estate and Communication Services were the worst, down 11% and 13%, respectively.
- Small cap (Russell 2000) outpaced large cap (Russell 1000) and growth outperformed value during the quarter, a reversal from previous quarters this year.
- Continued concerns around inflation and a potential recession, along with geopolitical headlines, contributed to a volatile and risk-averse environment.

#### More market difficulties; no place to hide

- The pullback of the U.S. equity markets was reminiscent of other periods marked by bearish sentiment, such as 2008 (Global Financial Crisis) and 2020 (start of pandemic).
- High inflation and interest rates continued to pressure the markets. While some inflationary data (particularly around energy) seemed to soften, other data points around food, shelter, and services remained elevated.
- U.S. equity did not provide a safe haven for investors. Like most other asset classes, it has not generated YTD gains and continues to be overshadowed by the outsized outperformance of commodities.

#### 'Relief rally' but not for active managers

- The market experienced a "relief rally" in late June to August based on optimism that inflation had peaked, lessening the urgency for continued rate hikes.
- The rally was marked by a rebound of cyclical growth companies, and unprofitable companies outperformed profitable companies by wide margins across caps. Active managers underperformed significantly during this period.

## e was reminiscent of ent, such as 2008 of pandemic). d to pressure the articularly around ints around food, . Russell 1000 Growth -22.6%

S&P 500

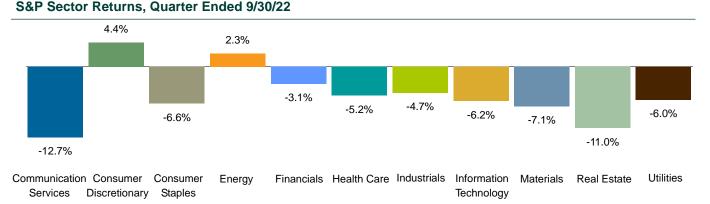
Russell Midcap

Russell 2500

Russell 2000

Russell 1000 Value

Sources: FTSE Russell, S&P Dow Jones Indices



Source: S&P Dow Jones Indices



# U.S. Equity: Quarterly Returns

-4.5%

-4.6%

-5.6%

-4.9%

-3.6%

-3.4%

-2.8%

-11.4%

-15.5%

-19.4%

-21.1%

-23.5%

-2.29

Russell 3000

Russell 1000

S&P 500

Russell Midcap

Russell 2500

Russell 2000

Russell 1000 Growth

Russell 1000 Value

#### **GLOBAL EQUITY**

#### Market turmoil around the world

 Global and global ex-U.S. equity markets waned for three straight quarters due to inflation, rising rates, and fears of global recession.

#### Geopolitical and macro factors plague market

- Political instability in Italy and the U.K. as a result of prime minister departures weighed on the market.
- U.K. equities lost confidence as its newly elected prime minister Liz Truss announced her economic policy.
- China's COVID-19 lockdowns and growing concerns around the property sector sapped sentiment and economic activity.

#### Growth vs. value switch places globally

- Growth outpaced value in developed markets but lagged value in emerging markets.
- Rate-sensitive sectors in developed markets (e.g., Communication Services and Real Estate) were challenged given the tightening cycle by global central banks.
- The profitability of Chinese internet companies has compressed due to lockdowns and regulation, and a cyclical downturn in electronics weakened Taiwan and Korean semiconductors.

#### U.S. dollar vs. other currencies

- Growth and the interest rate differential as well as its safehaven status fueled the U.S. dollar to its highest level in decades.
- The dollar gained vs. the euro and the yen by about 6%.

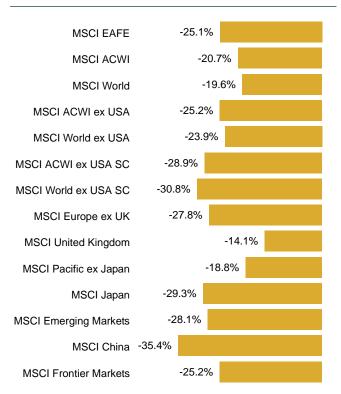
#### The case for global ex-U.S. equities

- Diversification: Global ex-U.S. equities remain a good diversifier to other public markets investments.
- Valuations/Yield: Valuation of U.S. stocks took off after the Global Financial Crisis (GFC); many of the tailwinds have dissipated—rates, inflation, and liquidity.
- Developed ex-U.S. stocks continue to be undervalued and currently provide a 1.6% yield premium to U.S. stocks (MSCI EAFE 3.5% vs. S&P 500 1.9%).
- Economic exposure: Emerging market and developing economies' contribution to global GDP has increased while advanced economies' share has steadily decreased since the GFC.
- U.S. companies do not provide significant exposure to non-U.S. economies

#### **Global Equity: Quarterly Returns**

MSCI EAFE		-9.4%
MSCI ACWI		-6.8%
MSCI World		-6.2%
MSCI ACWI ex USA		-9.9%
MSCI World ex USA		-9.2%
MSCI ACWI ex USA SC		-8.4%
MSCI World ex USA SC		-9.5%
MSCI Europe ex UK		-9.9%
MSCI United Kingdom		-10.8%
MSCI Pacific ex Japan		-8.8%
MSCI Japan		-7.7%
MSCI Emerging Markets		-11.6%
MSCI China	-22.5%	
MSCI Frontier Markets		-6.5%

#### **Global Equity: One-Year Returns**



Source: MSCI



#### **U.S. FIXED INCOME**

#### Bonds hit hard as rates rose sharply (again)

- Bloomberg US Aggregate saw its worst nine-month return in its history—as did trailing 1-, 3-, 5- and 10-year returns!
- 10-year annualized return for Aggregate is a mere 0.9%.
- Yield curve inverted at quarter-end; 10-year at 3.83% and 2year at 4.22%
- 10-year at 4% briefly in late September; first time since 2009
- TIPS underperformed nominal Treasuries, and 10-year breakeven spreads fell to 2.11% from 2.33% as of 6/30/22.
- Fed raised rates by 150 bps during the quarter, bringing target to 3.0% to 3.25%.
- Median expectation from Fed is 4.4% at year-end and 4.6% at the end of 2023.
- Longer-term expectations are much lower.
- Volatility climbed to levels not seen since early 2020.

#### Spread sectors underperformed

- Mortgages had worst month ever vs. like-duration U.S. Treasuries in September; underperformed by 169 bps for 3Q.
- Corporates also underperformed: 33 bps of excess return; Bloomberg Corporate Bond Index yield-to-worst 5.7%
- High yield fared better and loans posted a positive return.
- Bloomberg High Yield Corp yield-to-worst 9.7%

#### **MUNICIPAL BONDS**

#### Municipal bond returns hurt by rising rates

- Lower quality continued to underperform.
- BBB: -4.1%; AAA: -3.5% (YTD BBB: -14.9%; AAA: -11.7%)

#### Valuations relative to U.S. Treasuries at fair value

- 10-year AAA Muni/10-year U.S. Treasury yield ratio roughly 87%; in line with 10-year average
- Municipal Bond Index after-tax yield = 6.8% (source: Morgan Stanley)


#### Supply/demand

- Outflows of \$91.5 billion YTD—highest cycle outflow since data series began in 1992
- YTD issuance down 14% vs. last year

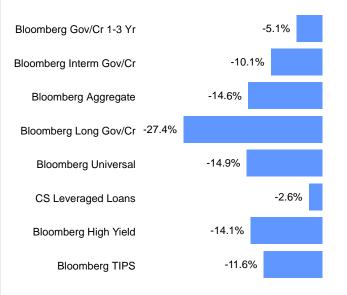
#### Credit quality remains stable to improving

- State revenues up more than 18% vs. 2021
- Number of defaults lower than 2021 and concentrated in senior living and industrial revenue bonds

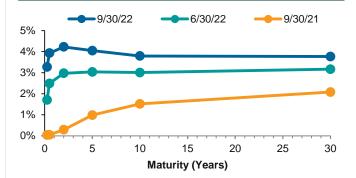
#### **U.S. Fixed Income: Quarterly Returns**



#### U.S. Fixed Income: One-Year Returns



#### U.S. Treasury Yield Curves



Sources: Bloomberg, Credit Suisse

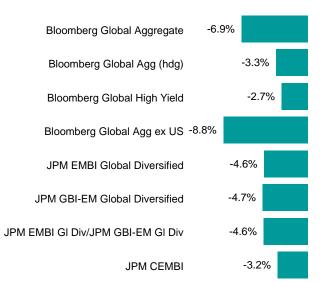


#### **GLOBAL FIXED INCOME**

#### Negative returns driven by broad interest rate increases

- U.S. dollar continued to appreciate vs. yen, euro, and pound
- Bank of Japan intervened to support currency for first time since 1998.
- Pound hit record low vs. U.S. dollar
- Double-digit negative returns were widespread across developed markets.
- U.K. government bonds were hard-hit on UK's "mini-budget" fiasco.
- ICE BofA U.K. Gilts Index -20.6% in 3Q
- Emerging market debt returns also sharply negative
- Most countries in the USD-denominated JPM EMBI Global Diversified Index posted negative returns, hurt by rising rates in the U.S.
- JPM GBI-EM Global Diversified also fell due largely to EM currency depreciation vs. the U.S. dollar.

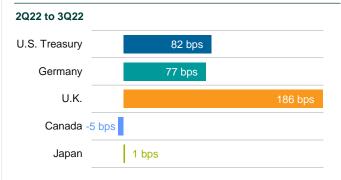
#### **Global Fixed Income: Quarterly Returns**



#### **Global Fixed Income: One-Year Returns**



#### **Change in 10-Year Global Government Bond Yields**



Sources: Bloomberg, JP Morgan

Callan Research/Education

# **Equity Market Indicators**

The market indicators included in this report are regarded as measures of equity or fixed income performance results. The returns shown reflect both income and capital appreciation.

**Russell 2000 Growth** contains those Russell 2000 securities with a greater than average growth orientation. Securities in this index tend to exhibit higher price-to-book and price-earning ratios, lower dividend yields and higher forecasted growth values than the Value universe.

**Russell 2000 Value** contains those Russell 2000 securities with a less than average growth orientation. Securities in this index tend to exhibit lower price-to-book and price-earning ratios, higher dividend yields and lower forecasted growth values than the Growth universe.

**Russell 3000 Index** is a composite of 3,000 of the largest U.S. companies by market capitalization. The smallest company's market capitalization is roughly \$20 million and the largest is \$72.5 billion. The index is capitalization-weighted.

**Russell Mid Cap Growth** measures the performance of those Russell Mid Cap Companies with higher price-to-book ratios and higher forecasted growth values. The stocks are also members of the Russell 1000 Growth Index.

**Russell MidCap Value Index** The Russell MidCap Value index contains those Russell MidCap securities with a less than average growth orientation. Securities in this index tend to exhibit lower price-to-book and price-earnings ratio, higher dividend yields and lower forecasted growth values than the Growth universe.

Standard & Poor's 500 Index is designed to measure performance of the broad domestic economy through changes in the aggregate market value of 500 stocks representing all major industries. The index is capitalization-weighted, with each stock weighted by its proportion of the total market value of all 500 issues. Thus, larger companies have a greater effect on the index.

# **Fixed Income Market Indicators**

**Bloomberg Aggregate** is a combination of the Mortgage Backed Securities Index and the intermediate and long-term components of the Government/Credit Bond Index.

## **International Equity Market Indicators**

**MSCI ACWI ex US Index** The MSCI ACWI ex US(All Country World Index) Index is a free float-adjusted market capitalization weighted index that is designed to measure the equity market performance of developed and emerging markets, excluding the US. As of May 27, 2010 the MSCI ACWI consisted of 45 country indices comprising 24 developed and 21 emerging market country indices. The developed market country indices included are: Australia, Austria, Belgium, Canada, Denmark, Finland, France, Germany, Greece, Hong Kong, Ireland, Israel, Italy, Japan, Netherlands, New Zealand, Norway, Portugal, Singapore, Spain, Sweden, Switzerland, and the United Kingdom. The emerging market country indices included are: Brazil, Chile, China, Colombia, Czech Republic, Egypt, Hungary, India, Indonesia, Korea, Malaysia, Mexico, Morocco, Peru, Philippines, Poland, Russia, South Africa, Taiwan, Thailand, and Turkey.

**Morgan Stanley Capital International (MSCI) EAFE Index** is composed of approximately 1000 equity securities representing the stock exchanges of Europe, Australia, New Zealand and the Far East. The index is capitalization-weighted and is expressed in terms of U.S. dollars.

## **Real Estate Market Indicators**

**NCREIF Open Ended Diversified Core Equity** The NFI-ODCE is an equally-weighted, net of fee, time-weighted return index with an inception date of December 31, 1977. Equally-weighting the funds shows what the results would be if all funds were treated equally, regardless of size. Open-end Funds are generally defined as infinite-life vehicles consisting of multiple investors who have the ability to enter or exit the fund on a periodic basis, subject to contribution and/or redemption requests, thereby providing a degree of potential investment liquidity. The term Diversified Core Equity style typically reflects lower risk investment strategies utilizing low leverage and generally represented by equity ownership positions in stable U.S. operating properties.

#### **Callan Databases**

In order to provide comparative investment results for use in evaluating a fund's performance, Callan gathers rate of return data from investment managers. These data are then grouped by type of assets managed and by the type of investment manager. Except for mutual funds, the results are for tax-exempt fund assets. The databases, excluding mutual funds, represent investment managers who handle over 80% of all tax-exempt fund assets.

#### **Equity Funds**

Equity funds concentrate their investments in common stocks and convertible securities. The funds included maintain well-diversified portfolios.

**Core Equity** - Mutual funds whose portfolio holdings and characteristics are similar to that of the broader market as represented by the Standard & Poor's 500 Index, with the objective of adding value over and above the index, typically from sector or issue selection. The core portfolio exhibits similar risk characteristics to the broad market as measured by low residual risk with Beta and R-Squared close to 1.00.

**International Emerging Markets Equity** - The International Emerging Market Equity Database consists of all separate account international equity products that concentrate on newly emerging second and third world countries in the regions of the Far East, Africa, Europe, and Central and South America.

**Non-U.S. Equity** A broad array of active managers who employ various strategies to invest assets in a well-diversified portfolio of non-U.S. equity securities. This group consists of all Core, Core Plus, Growth, and Value international products, as well as products using various mixtures of these strategies. Region-specific, index, emerging market, or small cap products are excluded.

**Non-U.S. Equity Style Mutual Funds** - Mutual funds that invest their assets only in non-U.S. equity securities but exclude regional and index funds.

**Small Capitalization (Growth)** - Mutual funds that invest in small capitalization companies that are expected to have above average prospects for long-term growth in earnings and profitability. Future growth prospects take precedence over valuation levels in the stock selection process. Invests in companies with P/E ratios, Price-to-Book values, and Growth-in-Earnings values above the broader market as well as the small capitalization market segment. The companies typically have zero dividends or dividend yields below the broader market. The securities exhibit greater volatility than the broader market as well as the small capitalization market segment as measured by the risk statistics beta and standard deviation.

**Small Capitalization (Value)** - Mutual funds that invest in small capitalization companies that are believed to be currently undervalued in the general market. Valuation issues take precedence over near-term earnings prospects in the stock selection process. The companies are expected to have a near-term earnings rebound and eventual realization of expected value. Invests in companies with P/E ratios, Return-on-Equity values, and Price-to-Book values below the broader market as well as the small capitalization market segment. The companies typically have dividend yields in the high range for the small capitalization market. Invests in securities with risk/reward profiles in the lower risk range of the small capitalization market.

# **Callan Databases**

#### **Fixed Income Funds**

Fixed Income funds concentrate their investments in bonds, preferred stocks, and money market securities. The funds included maintain well-diversified portfolios.

**Core Bond** - Mutual Funds that construct portfolios to approximate the investment results of the Bloomberg Barclays Capital Government/Credit Bond Index or the Bloomberg Barclays Capital Aggregate Bond Index with a modest amount of variability in duration around the index. The objective is to achieve value added from sector and/or issue selection.

**Core Bond** - Managers who construct portfolios to approximate the investment results of the Bloomberg Barclays Capital Government/Credit Bond Index or the Bloomberg Barclays Capital Aggregate Bond Index with a modest amount of variability in duration around the index. The objective is to achieve value added from sector and/or issue selection.

**Core Plus Bond** - Active managers whose objective is to add value by tactically allocating significant portions of their portfolios among non-benchmark sectors (e.g. high yield corporate, non-US\$ bonds, etc.) while maintaining majority exposure similar to the broad market.

#### **Real Estate Funds**

Real estate funds consist of open or closed-end commingled funds. The returns are net of fees and represent the overall performance of commingled institutional capital invested in real estate properties.

**Real Estate Open-End Commingled Funds** - The Open-End Funds Database consists of all open-end commingled real estate funds.

### **Other Funds**

**Public - Total** - consists of return and asset allocation information for public pension funds at the city, county and state level. The database is made up of Callan clients and non-clients.



Disclosures

# Callan

# List of Callan's Investment Manager Clients

Confidential - For Callan Client Use Only

Callan takes its fiduciary and disclosure responsibilities to clients very seriously. We recognize that there are numerous potential conflicts of interest encountered in the investment consulting industry, and that it is our responsibility to manage those conflicts effectively and in the best interest of our clients. At Callan, we employ a robust process to identify, manage, monitor, and disclose potential conflicts on an ongoing basis.

The list below is an important component of our conflicts management and disclosure process. It identifies those investment managers that pay Callan fees for educational, consulting, software, database, or reporting products and services. We update the list quarterly because we believe that our fund sponsor clients should know the investment managers that do business with Callan, particularly those investment manager clients that the fund sponsor clients may be using or considering using. Please note that if an investment manager receives a product or service on a complimentary basis (e.g., attending an educational event), they are not included in the list below. Callan is committed to ensuring that we do not consider an investment manager's business relationship with Callan, or lack thereof, in performing evaluations for or making suggestions or recommendations to its other clients. Please refer to Callan's ADV Part 2A for a more detailed description of the services and products that Callan makes available to investment manager clients through our Institutional Consulting Group, Independent Adviser Group, and Fund Sponsor Consulting Group. Due to the complex corporate and organizational ownership structures of many investment management firms, parent and affiliate firm relationships are not indicated on our list.

Fund sponsor clients may request a copy of the most currently available list at any time. Fund sponsor clients may also request specific information regarding the fees paid to Callan by particular fund manager clients. Per company policy, information requests regarding fees are handled exclusively by Callan's Compliance department.

Manager Name	Manager Name
brdn (Aberdeen Standard Investments)	Barings LLC
adian Asset Management LLC	Baron Capital Management, Inc.
ms Street Partners, LLC	Barrow, Hanley, Mewhinney & Strauss, LLC
ON USA Investment Management Inc.	BentallGreenOak
ceBernstein	BlackRock
nz	Blackstone Group (The)
ring Global Investments	BNY Mellon Asset Management
ican Century Investments	Boston Partners
ndi US, Inc.	Brandes Investment Partners, L.P.
s Capital LP	Brandywine Global Investment Management, LLC
Capital Management	Brookfield Asset Management Inc.
Management LLC	Brown Brothers Harriman & Company
Investments, LLC	Capital Group
tle Capital Management, LLC	Carillon Tower Advisers
ta Capital Management Co., LLC	CastleArk Management, LLC
Investment Managers	Chartwell Investment Partners
e Gifford International, LLC	ClearBridge Investments, LLC
Advisors	Cohen & Steers Capital Management, Inc.

Manager Name	Manager
Columbia Threadneedle Investments North America	KeyCorp
Credit Suisse Asset Management, LLC	Lazard Ass
Crescent Capital Group LP	LGIM Amer
DePrince, Race & Zollo, Inc.	Lincoln Nat
Dimensional Fund Advisors L.P.	Longview F
Doubleline	Loomis, Sa
Duff & Phelps Investment Management Co.	Lord Abbet
DWS	LSV Asset
EARNEST Partners, LLC	MacKay Sh
Epoch Investment Partners, Inc.	Macquarie
Fayez Sarofim & Company	Manning &
Federated Hermes, Inc.	Manulife In
Fidelity Institutional Asset Management	Marathon A
Fiera Capital Corporation	McKinley C
First Hawaiian Bank Wealth Management Division	Mellon
First Sentier Investors	MetLife Inv
Fisher Investments	MFS Invest
Franklin Templeton	MidFirst Ba
Fred Alger Management, LLC	MLC Asset
GAM (USA) Inc.	Mondrian Ir
GlobeFlex Capital, L.P.	Montag & C
GoldenTree Asset Management, LP	Morgan Sta
Goldman Sachs	MUFG Unio
Golub Capital	Natixis Inve
Guggenheim Investments	Neuberger
GW&K Investment Management	Newton Inv
Harbor Capital Group Trust	Ninety One
Hardman Johnston Global Advisors LLC	Northern T
Heitman LLC	Nuveen
Hotchkis & Wiley Capital Management, LLC	P/E Investr
Impax Asset Management LLC	Pacific Inve
Income Research + Management	Pantheon \
Insight Investment	Parametric
Intech Investment Management LLC	Partners G
Intercontinental Real Estate Corporation	Pathway C
Invesco	Peregrine (
J.P. Morgan	PFM Asset
Janus	PGIM Fixed
Jennison Associates LLC	PGIM Quar
Jobs Peak Advisors	Pictet Asse

Name set Management rica tional Corporation Partners ayles & Company, L.P. tt & Company Management hields LLC Asset Management Napier Advisors, LLC vestment Management Asset Management, L.P. Capital Management, LLC estment Management tment Management ank Management nvestment Partners Limited Caldwell, LLC anley Investment Management on Bank, N.A. estment Managers Berman estment Management North America, Inc. rust Asset Management ments estment Management Company Ventures Portfolio Associates LLC roup (USA) Inc. apital Management, LP Capital Management, LLC Management LLC d Income ntitative Solutions LLC Pictet Asset Management

#### Manager Name

PineBridge Investments

Polen Capital Management, LLC

Principal Global Investors

Putnam Investments, LLC

Raymond James Investment Management

**RBC Global Asset Management** 

**Regions Financial Corporation** 

Richard Bernstein Advisors LLC

Robeco Institutional Asset Management, US Inc.

Rothschild & Co. Asset Management US

S&P Dow Jones Indices

Schroder Investment Management North America Inc.

Segall Bryant & Hamill

SLC Management

Smith Graham & Co. Investment Advisors, L.P.

State Street Global Advisors

Strategic Global Advisors, LLC

T. Rowe Price Associates, Inc.

Manager Name

The TCW Group, Inc.

Thompson, Siegel & Walmsley LLC

Thornburg Investment Management, Inc.

Tri-Star Trust Bank

**UBS** Asset Management

VanEck

Versus Capital Group

Victory Capital Management Inc.

Virtus Investment Partners, Inc.

Vontobel Asset Management

Voya

Walter Scott & Partners Limited

WCM Investment Management

Wellington Management Company, LLP

Western Asset Management Company LLC

Westfield Capital Management Company, LP

William Blair & Company LLC

#### Important Disclosures

Information contained in this document may include confidential, trade secret and/or proprietary information of Callan and the client. It is incumbent upon the user to maintain such information in strict confidence. Neither this document nor any specific information contained herein is to be used other than by the intended recipient for its intended purpose.

The content of this document is particular to the client and should not be relied upon by any other individual or entity. There can be no assurance that the performance of any account or investment will be comparable to the performance information presented in this document.

Certain information herein has been compiled by Callan from a variety of sources believed to be reliable but for which Callan has not necessarily verified for accuracy or completeness. Information contained herein may not be current. Callan has no obligation to bring current the information contained herein. This content of this document may consist of statements of opinion, which are made as of the date they are expressed and are not statements of fact. The opinions expressed herein may change based upon changes in economic, market, financial and political conditions and other factors. Callan has no obligation to bring current the opinions expressed herein.

The statements made herein may include forward-looking statement regarding future results. The forward-looking statement herein: (i) are best estimations consistent with the information available as of the date hereof and (ii) involve known and unknown risks and uncertainties. Actual results may vary, perhaps materially, from the future result projected in this document. Undue reliance should not be placed on forward-looking statements.

Callan disclaims any responsibility for reviewing the risks of individual securities or the compliance/non-compliance of individual security holdings with a client's investment policy guidelines.

This document should not be construed as legal or tax advice on any matter. You should consult with legal and tax advisers before applying any of this information to your particular situation.

Reference to, or inclusion in this document of, any product, service or entity should not necessarily be construed as recommendation, approval, or endorsement or such product, service or entity by Callan. This document is provided in connection with Callan's consulting services and should not be viewed as an advertisement of Callan, or of the strategies or products discussed or referenced herein.

The issues considered and risks highlighted herein are not comprehensive and other risks may exist that the user of this document may deem material regarding the enclosed information. Any decision you make on the basis of this document is sole responsibility of the client, as the intended recipient, and it is incumbent upon you to make an independent determination of the suitability and consequences of such a decision.

Callan undertakes no obligation to update the information contained herein except as specifically requested by the client.

Past performance is no guarantee of future results.



# EXCELLENCE INNOVATION TEAMWORK

# Williams Settlement Legislation Quarterly Uniform Complaints Procedure Reporting Form 2022-23

fied School Mendouno II n District Name: ANDD 7 VIN **Person Completing this Form** ILMAN PEOLIVILS Title:

This report is being submitted for the following quarter (please check one):

	Quarter	Reporting Period			Report Due To MCOE
	Quarter #1	July 1, 2022	-	September 30, 2022	October 14, 2022
X	Quarter #2	October 1, 2022	-	December 31, 2022	January 13, 2023
	Quarter #3	January 1, 2023	-	March 31, 2023	April 14, 2023
	Quarter #4	April 1, 2023	-	June 30, 2023	July 14, 2023

# Check which applies:

No complaints were filed with any school in the district during the quarter indicated above.

□ Complaints were filed with schools in the district during the quarter indicated above. The following chart summarizes the nature and resolution of the complaint.

Type of Complaint	Total No. of Complaints	No. of Complaints Resolved	No. of Unresolved Complaints
Textbooks and Instructional Materials	D		
Teacher Vacancies or Mis-assignments	0		
Facility Conditions	D		
TOTALS:	D		

ason Morse Superintendent's Name: Superintendents Signature:

Forwarded a copy of this completed report to Veronica Bazor, vbazor@mcoe.us

# Mendocino Unified School District

Instruction

Independent Study

Definitions

Full-Time Independent Study - Students are enrolled in the Mendocino Alternative School (Independent Study). Students are required to take a minimum of 4 classes in the IS program.

Part-Time Independent Study - Students are enrolled in one of the regular education high schools. Students may take courses on an independent study basis, but must take a minimum of 4 courses in the regular education setting. Part-time IS is not available at the  $\frac{K-8}{K-6}$  K-6 levels.

Long-Term Independent Study- Students out of school for 16 days or more. School sites will determine the long-term independent study process.

Short-Term Independent Study - Students out of school for 5-15 days. School sites will determine the short-term independent study process.

The Governing Board authorizes independent study as an optional alternative instructional strategy for eligible students whose needs may be best met through study outside of the regular classroom setting. Independent study shall offer a means of individualizing the educational plan to serve students who desire a more challenging educational experience, whose health or other personal circumstances make classroom attendance difficult, who are unable to access course(s) due to scheduling problems, and/or who need to make up credits or fill gaps in their learning. As necessary to meet student needs, independent study may be offered on a full-time basis or on a part-time basis in conjunction with part- or full-time classroom study.

For students out for 5-15 days, short-term independent study will be utilized. The Mendocino K-8 School, Albion School, and Comptche School will adopt and determine a short term IS procedure. In addition, the Mendocino High, Community, and Sunrise Schools will adopt a short term IS procedure. In all cases, student and parents are required to notify school personnel of their intention of using short-term IS at least 5 school days prior to the absence. For students out 16 days or more, students may be required to transfer to IS for the remainder of the semester.

The Superintendent or designee may provide a variety of independent study opportunities, including, but not limited to, through a program or class within a comprehensive school, an alternative school or program of choice, a charter school, a home-based format, and an online course.

A student's participation in independent study shall be voluntary. Students participating in independent study shall have the right, at any time, to enter or return to the regular classroom mode of instruction. (Education Code 51747; 5 CCR 11700)

Parents/guardians of students who are interested in independent study shall contact the Superintendent or designee. The Superintendent or designee shall approve independent study for an individual student only upon determining that the student is prepared to meet the district's requirements for independent study and is likely to succeed in independent study as well as or better than he/she would in the regular classroom setting.

The minimum period of time for any independent study option shall be five consecutive school days.

The Board recognizes that independent study may be used as an option to encourage students to remain in school. Teachers should carefully set the duration of independent study assignments, within the limits specified by the Board, in order to help identify students falling behind in their work or in danger of failing or dropping out of school.

Independent study is offered to any student impacted by any of the conditions listed in Education Code (EC) Section 46392 within ten days of the first day of a school closure or material decrease in attendance. Students who are individuals with exceptional needs shall receive the services identified in their individualized education programs pursuant to EC Section 56345(a)(9) and may participate in an independent study program.

# Written Agreements

The Superintendent or designee shall ensure that a written master agreement and, as appropriate, a learning agreement for students participating in course-based independent study exist for each participating student as prescribed by law. (Education Code 51747, 51749.5)

The master agreement shall specify the length of time in which each independent study assignment must be completed. Because excessive leniency in the duration of independent study assignments may result in a student falling behind his/her peers and increase the risk of dropping out of school, independent study assignments shall be no more than one week for all grade levels and types of program. However, when necessary based on the specific circumstances of the student's approved program, the Superintendent or designee may allow for a longer period of time between the date an assignment is made and when it is due, up to the termination date of the agreement.

An evaluation shall be conducted to determine whether it is in a student's best interest to remain in independent study whenever the student misses three assignments, unless the student's written agreement specifies a lower or higher number of missed assignments based on the nature of the assignments, the total number of assignments, and/or other unique circumstances.

Student-Teacher Conferences

Supervising teachers should establish an appropriate schedule for student-teacher conferences in order to help identify students falling behind in their work or in danger of failing or dropping out of school. Teachers are expected to monitor student progress and work closely with each student to determine the amount and type of contact needed for the student to be successful in the program.

Missing appointments with the supervising teacher without valid reasons may trigger an evaluation to determine whether the student should remain in independent study.

To foster each participating student's success in independent study, the Board establishes the following maximum lengths of time which may elapse between the time an assignment is made and the date by which the student must complete the assigned work as follows:

All grade levels- 9 weeks, unless more frequent meetings are requested by the teacher or student. Nineweek assignments allow for projects, student self-pacing where appropriate for one quarter's work, or to allow students to be on independent study while traveling.

When any participating student fails to complete three consecutive independent study assignments the teacher shall conduct an evaluation to determine whether it is in the student's best interest to remain in independent study.

Home-Based Independent Study

The Superintendent or designee shall encourage parents/guardians desiring to teach their children at home to have their children participate in independent study. Such participation allows continued contact and cooperation between the school system and the home-based student and ensures that the student will be offered a standards-based education substantially equivalent in quality and quantity to the district's classroom instruction.

Program Evaluation

The Superintendent or designee shall annually report to the Board the number of district students participating in independent study, the average daily attendance generated for apportionment purposes, student performance as measured by standard indicators and in comparison to students in classroom-based instruction, and the number and proportion of independent study students who graduate or successfully complete independent study. Based on the program evaluation, the Board and Superintendent shall determine areas for program improvement as needed.

Legal Reference: EDUCATION CODE 17289 Exemption for facilities 41976.2 Independent study programs; adult education funding 42238 Revenue limits 42238.05 Local control funding formula; average daily attendance 44865 Qualifications for home teachers and teachers in special classes and schools 46200-46208 Instructional day and year 46300-46307.1 Methods of computing average daily attendance 47612.5 Independent study in charter schools 48204 Residency 48206.3 Home or hospital instruction; students with temporary disabilities 48220 Classes of children exempted 48340 Improvement of pupil attendance 48915 Expulsion; particular circumstances 48916.1 Educational program requirements for expelled students 48917 Suspension of expulsion order 49011 Student fees 51225.3 Requirements for high school graduation 51745-51749.6 Independent study programs 52522 Adult education alternative instructional delivery 52523 Adult education as supplement to high school curriculum: criteria 56026 Individuals with exceptional needs 58500-58512 Alternative schools and programs of choice FAMILY CODE

6550 Authorization affidavits CODE OF REGULATIONS, TITLE 5 11700-11703 Independentstudy 19819 State audit compliance UNITED STATES CODE, TITLE 20 6301 Highly qualified teachers COURT DECISIONS Modesto City Schools v. Education Audits Appeal Panel, (2004) 123 Cal.App.4th 1365 EDUCATION AUDIT APPEALS PANEL DECISIONS Lucerne Valley Unified School District, Case No. 03-02 (2005) (3/05 7/10) 12/14 Instruction

Independent Study

Definitions

Full-Time Independent Study - Students are enrolled in the Mendocino Alternative School (Independent Study). Students are required to take a minimum of 4 classes in the IS program.

Part-Time Independent Study - Students are enrolled in one of the regular education schools. Students may take courses on an independent study basis, but must take a minimum of 4 courses in the regular education setting. Part-time IS is not available at the K-8 K-6 levels.

Long-Term Independent Study - Students out of school for 16 days or more. School sites will determine the long-term independent study process.

Short-Term Independent Study - Students out of school for 5-15 days. School sites will determine the short-term independent study process.

Educational Opportunities

Educational opportunities offered through independent study may include, but are not limited to: (Education Code 51745)

1. Special assignments extending the content of regular courses of instruction

2. Individualized study in a particular area of interest or in a subject not currently available in the regular school curriculum

3. Individualized alternative education designed to teach the knowledge and skills of the core curriculum, but not provided as an alternative curriculum

4. Continuing and special study during travel

5. Volunteer community service activities and leadership opportunities that support and strengthen student achievement

In addition, when requested by a parent/guardian due to an emergency, vacation, or illness. independent study may be used on a short-term basis to ensure that the student is able to maintain academic progress in his/her regular classes.

No course required for high school graduation shall be offered exclusively through independent study. (Education Code 51745)

Equivalency

The district's independent study option shall be substantially equivalent in quality and quantity to classroom instruction to enable participating students to complete the district's adopted course of study within the customary timeframe. Students in independent study shall have access to the same services

and resources that are available to other students in the school and shall have equal rights and privileges. (S CCR 11700, 11701.S)

The district shall not provide independent study students and their parents/guardians with funds or items of value that are not provided for other students and their parents/guardians. (Education Code 46300.6, 51747.3)

Eligibility for Independent Study

Provided that experienced certificated staff are available to effectively supervise students in independent study, the Superintendent or designee may approve the participation of a student who demonstrates the motivation, commitment, organizational skills, and academic skills necessary to work independently. A student whose academic performance is not at grade level may participate in independent study only if the program is able to provide appropriate support, such as supplemental instruction, tutoring, counseling, ongoing diagnostic assessments, and/or differentiated materials, to enable the student to be successful. For an elementary student, the Superintendent or designee may consider the parent/guardian's level of commitment to assist the student.

A student participating in independent study must be a resident of the county or an adjacent county. Fulltime independent study is available to students not residing within MUSD boundaries based on district of choice availability and per the inter-district transfer policy (BP & AR 5117). Students and families will need to reapply for independent study through the district of choice program on an annual basis. If a student begins the school year as a full-time IS student and the student moves to an adjacent school district mid-year, the student may be allowed to finish the school year as an MUSD IS student.

Full-time independent study shall not be available to students whose district residency status is based on their parent/guardian's employment within district boundaries pursuant to Education Code 48204. (Education Code 46300.2, 51747.3)

For a student with disabilities, as defined in Education Code 56026, participation in independent study shall be approved only if his/her individualized education program specifically provides for such participation. (Education Code 51745)

A temporarily disabled student shall not receive individual instruction pursuant to Education Code 48206.3 by means of independent study. (Education Code 51745)

Students age 21 or older, and students age 19 or older who have not been continuously enrolled in school since their 18th birthday, may participate in independent study only through the adult education program for the purpose of enrolling in courses required for a high school diploma by Education Code 5122S.3 or the Governing Board. (Education Code 46300.1, 46300.4)

No more than 10 percent of the students enrolled in a continuation high school or opportunity school or program, not including pregnant students and parenting students who are primary caregivers for one or more of their children, shall be enrolled in independent study. (Education Code 51745)

#### Master Agreement

A written agreement shall be developed and implemented for each student participating in independent study for five or more consecutive school days. (Education Code 46300, 51747; 5 CCR 11703)

The agreement shall include general student data, including the student's name, address, grade level,

birth date, school of enrollment, and program placement.

The independent study agreement for each participating student also shall include, but not be limited to, all of the following: (Education Code 51747; 5 CCR 11700, 11702)

I. The manner, time, frequency, and place for submitting the student's assignments and for reporting his/her progress

2. The objectives and methods of study for the student's work and the methods used to evaluate that work

3. The specific resources, including materials and personnel, that will be made available to the student

4. A statement of the Board's policy detailing the maximum length of time allowed between an assignment and its completion and the number of missed assignments, by grade level and type of program, which will trigger an evaluation of whether the student should be allowed to continue in independent study

5. The duration of the independent study agreement, including the beginning and ending dates for the student's participation in independent study under the agreement, with a maximum of one school year

6. A statement of the number of course credits or, for an elementary student, other measures of academic accomplishment appropriate to the agreement, to be earned by the student upon completion

7. A statement that independent study is an optional educational alternative in which no student may be required to participate

8. In the case of a suspended or expelled student who is referred or assigned to any school, class, or program pursuant to Education Code 48915 or 48917, a statement that instruction may be provided through independent study only if the student is offered the alternative of classroom instruction

(cf. 5144.1 - Suspension and Expulsion/Due Process)

9. Signatures of the student, the parent/guardian or caregiver of the student if the student is under age 18 years, the certificated employee responsible for the general supervision of independent study, and all persons who have direct responsibility for providing assistance to the student

The parent/guardian's signature on the agreement shall constitute permission for the student to receive instruction through independent study.

Course-Based Independent Study

The district shall offer a course-based independent study program for students in grades K-12 subject to the following requirements: (Education Code 51749.5)

1. Courses shall be taught under the general supervision of certificated employees who hold the appropriate subject matter credential and are employed by the district or by another district, charter school, or county office of education with which the district has a memorandum of understanding to provide the instruction.

2. Courses shall be annually certified by Board resolution to be of the same rigor and educational quality as equivalent classroom-based courses and shall be aligned to all relevant local and state content standards. This certification shall, at a minimum, include the duration, number of equivalent daily instructional minutes for each school day that student is enrolled, number of equivalent total instructional minutes, and number of course credits for each course, consistent with that of equivalent classroom-based courses.

3. Students enrolled in these courses shall meet the applicable age requirements established pursuant to Education Code 46300.1 and 46300.4 and the applicable residency and enrollment requirements established pursuant to Education Code 46300.2, 48204, and 51747.3.

4. Teachers shall communicate with each student in person, by telephone, or by any other live visual or audio connection at least twice per calendar month to assess whether the student is making satisfactory educational progress. For this purpose, satisfactory educational progress includes, but is not limited to, applicable statewide accountability measures and the completion of assignments, examinations, or other indicators that the student is working on assignments, learning required concepts, and progressing toward successful completion of the course, as determined by the teacher providing instruction.

Written or computer-based evidence of satisfactory educational progress shall be retained for each course and student, including, at a minimum, a grade book or summary document that lists all assignments, examinations, and associated grades for each course.

If satisfactory educational progress is not being made, the teacher shall notify the student and, if the student is under age 18 years, his/her parent/guardian. The teacher shall conduct an evaluation to determine whether it is in the student's best interest to remain in the course or whether he/she should be referred to an alternative program, which may include, but is not limited to, a regular school program. A written record of the evaluation findings shall be a mandatory interim student record maintained for three years from the date of the evaluation. If the student transfers to another California public school, the record shall be forwarded to that school.

5. Examinations shall be administered by a proctor.

6. Statewide testing results shall be reported and assigned to the school at which the student is enrolled and shall be included in the aggregate results of the district. Test results also shall be disaggregated for purposes of comparisons with the test results of students enrolled in classroom-based courses.

7. A student shall not be required to enroll in courses included in this program.

8. The student-teacher ratio in the courses in this program shall meet the requirements of Education Code 51745.6.

9. For each student, the combined equivalent daily instructional minutes for courses in this program and all other courses shall meet applicable minimum instructional day requirements, and the student shall be offered the minimum annual total equivalent instructional minutes pursuant to Education Code 46200-46208.

10. Courses required for high school graduation or for admission to the University of California or California State University shall not be offered exclusively through independent study.

11. A student participating in this program shall not be assessed a fee that is prohibited by Education Code 49011.

12. A student shall not be prohibited from participating in independent study solely on the basis that he/she does not have the materials. equipment, or Internet access necessary to participate in the course.

Before enrolling a student in a course within this program, the Superintendent or designee shall provide the student and, if the student is under age 18 years, his/her parent/guardian with a written learning agreement that includes all of the following: (Education Code 51749.6)

1. A summary of the district's policies and procedures related to this program

2. The duration of the enrolled course(s) and the number of course credits for each enrolled course, consistent with the Board certifications made pursuant to item #2 above

3. The duration of the learning agreement, which shall not exceed a school year or span multiple school years

4. The learning objectives and expectations for each course, including, but not limited to, a description of how satisfactory educational progress is measured and when a student evaluation is required to determine whether the student should remain in the course or be referred to an alternative program, which may include, but is not limited to, a regular school program

5. The specific resources, including materials and personnel, that will be made available to the student

6. A statement that the student is not required to enroll in courses in this program

7. Signatures of the student, the student's parent/guardian if the student is under age 18 years, and all teachers providing instruction

The student's or parent/guardian's signature shall constitute permission for the student to receive instruction through independent study. (Education Code 51749.6)

The Superintendent or designee shall retain a physical or electronic copy of the signed learning agreement for at least three years and as appropriate for auditing purposes. (Education Code 51749.6)

Monitoring Student Progress

The independent study administrator and/or supervising teacher shall promptly and directly address any failure by the student to meet the terms of his/her written agreement. The following supportive strategies may be used:

- 1. A letter to the student and/or parent/guardian
- 2. A meeting between the student and the teacher and/or counselor

3. A meeting between the student and the independent study administrator, including the parent/guardian if appropriate

4. An increase in the amount of time the student works under direct supervision

When the student has missed the number of assignments specified in the written agreement as requiring an evaluation, the Superintendent or designee shall conduct an evaluation to determine whether or not independent study is appropriate for the student. This evaluation may result in termination of the independent study agreement and the student's return to the regular classroom program or other alternative program.

A written record of the findings of any such evaluation shall be treated as a mandatory interim student record which shall be maintained for three years from the date of the evaluation. (Education Code 51747)

Independent study students who are late, miss scheduled conferences, or do not submit assigned work on time shall not be reported as tardy or truant.

Responsibilities of Independent Study Administrator

The responsibilities of the independent study administrator include, but are not limited to:

1. Recommending certificated staff to be assigned as independent study teachers and supervising staff assigned to independent study functions who are not regularly supervised by another administrator

2. Approving or denying the participation of students requesting independent study

3. Facilitating the completion of written independent study agreements

4. Ensuring a smooth transition for students into and out of the independent study mode of instruction

5. Approving all credits earned through independent study

6. Completing or coordinating the preparation of all records and reports required by law, Board policy, or administrative regulation

Assignment and Responsibilities of Independent Study Teachers

Each student's independent study shall be coordinated, evaluated, and carried out under the general supervision of a certificated employee who consents to the assignment. (Education Code 44865, 51747.5: 5 CCR 11700)

The ratio of student average daily attendance for independent study students age 18 years or younger to full-time equivalent certificated employees responsible for independent study shall not exceed the equivalent ratio for all other education programs in the district, unless a new higher or lower ratio for all other educational programs offered is negotiated in a collective bargaining agreement or the district enters into a memorandum of understanding that indicates an existing collective bargaining agreement contains an alternative ratio. (Education Code 51745.6)

The responsibilities of the supervising teacher shall include, but are not limited to:

1. Completing designated portions of the written independent study agreement

2. Supervising and approving coursework and assignments

3. Maintaining records of student assignments showing the date the assignment is given and the date the assignment is due

4. Maintaining a daily or hourly attendance register in accordance with item #4 in the section on "Records" below

5. Providing direct instruction and counsel as necessary for individual student success

6. Regularly meeting with the student to discuss the student's progress

7. Determining the time value of assigned work or work products completed and submitted by the student

8. Assessing student work and assigning grades or other approved measures of achievement

The Superintendent or designee shall ensure that independent study teachers have access to professional development and support comparable to classroom-based teachers.

Records

The Superintendent or designee shall ensure that records are maintained for audit purposes. These records shall include, but not be limited to: (Education Code 51748; 5 CCR 11703)

1. A copy of the Board policy, administrative regulation, and other procedures related to independent study

2. A listing of the students, by grade level, program, and school, who have participated in independent study, along with the units of the curriculum attempted and completed by students in grades K-8 and the course credits attempted by and awarded to students in grades 9-12 and adult education

3. A file of all agreements, with representative samples of each student's work products bearing the supervising teacher's notations indicating that he/she has personally evaluated the work or that he/she has personally reviewed the evaluations made by another certificated teacher

4. As appropriate to the program in which the students are participating, a daily or hourly attendance register that is separate from classroom attendance records, maintained on a current basis as time values of student work products judged by a certificated teacher, and reviewed by the supervising teacher if they are two different persons

The Superintendent or designee also shall maintain a record of grades and other evaluations issued to each student for independent study assignments.

The signed, dated agreement, any supplemental agreement, assignment records, work samples, and attendance records may be maintained on file electronically. (Education Code 51747)

(10/15 5/16) 7/16

#### **Bylaws of the Board**

#### Organization

<u>Annual Organizational Meeting</u> The Board shall hold an annual organizational meeting within the time limits prescribed by law. (Education Code 35143)

At this meeting the Board shall:

- 1. Elect a president if necessary and elect a clerk from its members.
- 2. Appoint a secretary to the Board.
- 3. Authorize signatures.
- 4. Develop a schedule of regular meetings for the year.
- 5. Develop a Board calendar for the year.
- 6. Designate Board representatives to the-negotiating teams and to various committees.

<u>Election of Officers:</u> The Board shall each year elect one of its members to be clerk. This member shall be one who previously has not served in office, unless all of the Board's members have previously served in office. After serving one year as clerk, the elected member will serve one year as president of the Board unless he/she declines.

When the only members who have not served as officers are new to the Board, the Board may elect as clerk a Board member who has served in office.

No member is obligated to serve as an officer on the Board. If a member chooses not to fulfill the clerk or president position, the Board will nominate and elect a trustee to fill the seat.

Legal Reference: Education Code 5017 Term of Office 35143 Annual organizational meeting 35145 Public meetings Government Code 54953 Meetings to be open and public; attendance Attorney General Opinions 68 OPS. CAL. ATTY.GEN 65 (1985) 59 OPS. CAL. ATTY.GEN 619 (1976)



Mendocino Unified School District

BOND MEASURE IMPROVEMENT BOND PROGRAM PHASE ONE PROJECT

# Monthly Progress Report JANUARY 2023

Prepared By

Alameida Architecture

555 South Main Street, Suite 2 Sebastopol, California 95472 (707) 824-1219 www.alameida.com

## **Team Members**

### **Mendocino Unified School Board of Trustees**

Windspirit Aum, Board President, Albion Michael Schaeffer, Board Clerk, Comptche Jim Gay, Board Member, Elk Jessica Grinberg, Board Member, Mendocino Mark Morton, Board Member, Caspar **Superintendent** 

Jason Morse

### **District Architect**

Quattrocchi & Kwok Architects

### **General Contractor**

Lathrop Construction Associates Inc.

### **District Construction Manager**

Donald Alameida, Alameida Architecture

# Table of Contents

Team Members	1
Table of Contents	2
Phase One Progress Summary	3
Phase Two Progress Summary	4
Progress Photographs	5-7
Construction Cost Changes Summary	8-10
Schedule Update	11-22
Detailed Project Budgets	
Phase 1 Detailed Budget	25
Phase 2 Detailed Budget	27

# **Budget M.U.S.D. PHASE ONE PROJECT**

# Source of Funds:

rce of Funds:		Available
Source Code:	Series A Bond (less issuance cost)	18,884,464
	Series B Bond	13,847,127
	Interest to date	119,912
	Issuance cost and Interset paid	(2,023,645)
	State Bonds	-

30,827,859

Description	Budget	Expended To Date	Remaining Balance	Forecast	Surplus (Shortfall)
Design and Planning	2,111,915	1,624,745	486,353	2,117,586	-5,671
Bidding, Permitting, Misc.	140,000	148,117	-8,117	178,185	-38,185
Construction	14,611,602	13,195,249	1,416,353	14,638,043	-26,441
8% Owners Contingency	1,104,000	0	1,104,000	556,420	547,580
Construction Support	441,774	582,522	-140,748	575,672	-133,898
Fixtures & furniture	250,000	0	250,000	250,000	0
Reserve	0	0	0	0	0
Totals	18,659,291	15,550,633	3,107,841	18,315,906	343,385
Available vs. budgeted	12,168,568	assumes 10	0% contingency exp	bended	
soft cost vs. hard cost	25.99%				
<b>Funding Status</b>	5				
AVAILABLE	E FUNDS	PROJECTE	D FUND BALANCE	@ % CONTINGEN	VCY EXPENDED
		0%	1%	5%	8%
Series A bonds	30,827,859	13,272,568	13,126,452	12,541,988	12,168,568
Schedule	Planned	Actual	Schedule Status		

Schedule	Planned	Actual	Schedule Status
Design and Planning	Nov. 2019 - Sept 2021	Sept. 2021	On schedule
Permitting and PH-1 GMP	September 2021	Nov. 15, 202	Delayed but completed
Construction	Oct. 2021 - Dec.2022		Estimated 18 days behind.
Completion	December 16, 2022		Late February 2023

### **Overall Project Status**

Windows and Storefrront Entries continue to be installed but hindered my extraordinary bad weather on the coast. Despite weather most of windows installed but remain to be caulked and trimmed out. Exterior flatwork, and landscape amenities also hindered by weather. Electrical switchgear was planned to be heated up but PG&E postponed due to the many power outages they are addressing from the storm. Fort Bragg Electric continue working on light fixture and power terminations throughout the building.

### **Potential Issues:**

Weather has impacted the pace of window and entries installations which delays the ability to install finish materials such as floors and ceilings.

### Next Steps ....

Continue work around severe weather toward project completion.

# Budget

## M.U.S.D. PHASE TWO PROJECT

### **Source of Funds:**

#### Available

Series A	Bond	(less	issuance	cost)
----------	------	-------	----------	-------

Series B Bond	12,621,636
Developer Fees	200,000
-	-
State Bonds	-

12	821	,636
12	,021	,030

		Expended	Remaining		Surplus
Description	Budget	To Date	Balance	Forecast	(Shortfall)
Design and Planning	1,091,886	747,165	261,512	1,011,634	-2,957
Bidding, Permitting, Misc.	70,000	64,300	5,700	70,000	0
Construction	9,577,988	0	9,577,988	9,280,265	0
Owners Contingency	478,899	0	478,899	478,899	0
Construction Support	470,000	27,800	422,200	470,000	0
Fixtures & furniture	0	0	0	0	0
Reserve	0	0	0	0	0
Totals	11,688,773	839,265	10,746,299	11,310,799	-2,957
Available vs. budgeted	1,132,863	assumes 10	00% contingency exp	pended	
soft cost vs. hard cost	22.04%				
<b>Funding Status</b>	5				
AVAILABLE	FUNDS	PROJECTE	D FUND BALANCE	@ % CONTINGEN	NCY EXPENDED
		0%	1%	5%	8%
Series A bonds	12,821,636	1,611,762	1,515,983	1,132,863	1,132,863
Schedule			Schedule Status		
	Planned	Actual			
Design and Planning		Jun-22			
Permitting and PH-2 GMP	1-Dec-22				
Construction	T.B.D.				

### **Overall Project Status**

Architect and their consultants have submitted Construction Documents to DSA in advance of the Building Code change on January 1, 2022. Documents appear to be more of a place holder to beat the December 31st deadline. QKA to continue to progress documents.

#### **Potential Issues:**

Completion

We must find ways to reduce cost to Phase 2 in order to complete the project without a deficit.

T.B.D.

#### Next Steps ....

Lathrop has prepared a preliminary review of the Construction Documents and begun the Value Engineering

# **SCHEDULED BOND SALES**

Series	Sale Amount	Sale
Series A	\$ 17,000,000	2019
Series B	\$ 13,847,127	2022
Series C	\$ Canceled	-





# **PROGRESS PHOTOGRAPHS**











**COST CHANGE EVENTS** 

# CHANGE EVENTS	Description	Latest Price
47 Misc. Dry Rot Repair Work	PCO #047	\$1,760.33
33 T&M Repair of Existing Damaged Framing (March 2022)	PCO #33	\$12,252.77
28 Repair Leak & Investigate Existing Underground Water System	PCO #028	\$5,466.78
25 Salvage of Water Tank Redwood and Demo of Remaining Water Tank (ALLOWANCE)	PCO #25	\$19,764.80
13 Handling and Disposal of Liquids from Fuel Tank and Acid Waste Tank	PCO #013	\$20,997.58
7.1 Removal of Additional Layers of Drywall at Walls & Ceilings	PCO #007.1	\$12,037.86
4 Temporary Telephone Line to Gym Building Elevator	1	\$0.00
1 Temporary Power Measures to the Main Building and to Panel DA in Gym	PCO #001	\$54,112.62
	Allowance	\$126,392.74
6 Remove and Replace Perimeter Ceilings in 7 Rooms	PCO #006	\$19,768.08
5 Connection of Telephone Service to the Main Building	1	\$0.00
3 Removal & Replacement of Existing Slab-on-Grade in Rooms A117, A118 & A119 (ASI #001)	PCO #003	\$17,356.72
CO	Contractor' Contingency	\$37,124.80
66 Add FRP at Sinks in Servery (ASI #036)	PCO #066	\$1,624.80
65 Appliance Circuit in Hallway A126	PCO #065	\$1,665.22
64 Extend Sloped Walk (ASI #34)	PCO #064	\$4,299.38
63 Fire Caulking at Existing Rafters & Joist in Corridor A142	PCO #063	\$4,361.83
62 Bottom of Exterior Wall Flashing (ASI #31)	PCO #062	\$43,664.26
61 Curb Adapters for Reduced Tubular Skylights (RFI #164.2)	PCO #061	\$6,009.80
60 Frame Alcove for Display Case (RFI #211)	PCO #060	\$2,076.35
59 Demo and Re-Framing of Ceiling in Corridor A140 (RFI #127)	PCO #059	\$4,342.90
58 Adding Blocking at North Entry Soffit (RFI #205)	PCO #058	\$2,613.26
57 Install Furred Wall Over Concrete Wall in Corridor A141 (RFI #79.3)	PCO #057	\$3,249.79
56 Revise Ceiling Framing Heights in Admin Area	1	\$0.00
56 Revise Ceiling Framing Heights in Admin Area	PCO #056	\$7,791.33
55 Replace Fan Coil A138 with Cassette Type (RFI #153.2)	PCO #055	\$7,384.01
54 Revise Light Fixtures in Flex Room A138 (RFI #219)	PCO #054	\$2,214.30
53 Added Interior Accent Walls (ASI #17)	PCO #053	\$3,443.72
52 Delete Drop Ceiling in Room A106 (RFI #212)	PCO #052	(\$939.00)
51 Framing Revisions at Teaching Walls (RFI's #84 & #84.1)	PCO #051	\$1,634.42
50 Revised Electrical Routing for EV Charging Stations (RFI #207.1)	PCO #050	\$2,433.09
49 Shear Transfer Walls at Shared Prep Room A101 (RFI #171)	PCO #049	\$2,694.88
48 Replace Rim Joist At Student Union Entry (RFI #145)	PCO #045	\$1,690.64
46 Additional Framing at H Line to Align New Roof with Existing Roof (RFI #142)	PCO #046	\$1,552.12

45 Gable Wall at Line 16 (RFI #141)	-	\$1,936.92
45 Gahle Wall at Line 16 (RFI #141)	1	¢1 936 92
44 New Rafter in Student Union (RFI #139)	PCO #044	\$2,787.20
43 Replace Window Sills (RFI #70)	PCO #043	\$12,344.09
42.1 Tie-In of Existing Wall to Roof Joists at 15 Line (RFI #100)	PCO #042.1	\$3,318.01
41 Infill Framing at Seating Alcoves in Corridor A140 (ASI #4)	PCO #41	\$12,408.09
40 Framing Revisions to Glu-Lam Beam in Admin Hallway (RFI #25R)	PCO #040	\$7,080.02
39 Security Wire to Door Frame Contacts	PCO #039	\$1,311.60
38 EV Parking Underground Infrastructure Updates	PCO #038	\$973.94
37.1 Omit Heat Detectors in Sprinkler Protected Attic Spaces	PCO #037.1	(\$1,396.34)
36 Light Fixtures & Receptacles in Attic Above Admin Area	PCO #036	\$8,102.72
35 Provisions for Future MDF Relocation (RFP #6.1)	PCO #35	\$14,559.55
34 Add Roof Drains to Low Roof - Roofing & Carpentry	PCO #034	\$17,127.86
32 Light Fixture & Receptacle in Attic Above Corridor A142	PCO #032	\$5,026.84
31 Additional Rough-in for Security System (ASI #8.1)	PCO #031	\$8,017.09
30 Revise Type of Flagpole (ASI #21)	PCO #30	(\$2,690.00)
29 Drywall at Roof Rafters in Library Addition Area	PCO #029	\$12,836.28
27 Revised Exterior Light Fixture above West Exterior Door to Courtyard (RFI #157)	PCO #027	\$1,311.63
26 Re-Route Fire Sprinkler Piping on Roof & at Alcove (RFI #129)	PCO #26	\$16,501.01
24 Added Trap Primer to Floor Drain in Room A100 (RFI #76)	PCO #024	\$3,045.46
22 Add Double Detector Check Assembly at Site Fire Water Connection (RFI #131)	PCO #22	\$15,687.24
21 Route Domestic Water Lines on Roof (RFI #105)	1	\$0.00
20 Revised Luminaires in Rooms A117, A118, A119, A120, A122 & A123 (RFI #102)	PCO #20	\$7,206.40
19 Delete Assisted Listening System	PCO #019	(\$7,186.47)
18 Second PG&E Trench Crossing at Kasten Street	PCO #018	\$6,877.92
17 Add Expansion Loops on Fire Sprinkler System Piping	PCO #017	\$14,774.45
16 Security System Provisions	PCO #016	\$33,769.37
15 Remove & Replace Portion of SOG in Custodian Room A130	1	\$0.00
14 Remove & Replace Existing Damaged Shear Ply at Library Addition	1	\$0.00
12 Added Fire Sprinkler Heads to Ensure Adequate Coverage	PCO #012	\$2,450.40
11 Seating Alcoves in Corridor (ASI #004)	PCO #011	\$9,212.98
10 Testing of Existing Plumbing in Bathrooms	1	\$0.00
9 Plumbing Revisions to Existing Bathrooms	1	\$0.00
8 Fire Alarm to the Community School	PCO #008	\$9,545.42
	<b>Owner Contingency</b>	\$322,683.70

**SCHEDULE STATUS** 

Monte         Monte <th< th=""><th>Active Name         Construction         One and interaction         One and interactin         One</th><th></th><th>Start 16-Now-21 A 24-Now-21 A 24-Now-21 A 19-Now-21 A 16-Now-21 A</th><th></th><th>Dec Jan Be Roor Finishes abe Roor Finishes abe Roor Finishes abe Roor Finishes abe Noor Instruction pocialities is abe Proof Pranting is abe Proof Pranting is abe Proof Pranting is abe Proof Pranting abe Pranting abe Pranting abe Pranting aber All Appliances is aber All Appli</th><th>2023 Feb Batantal Comptetion - Phase 1, Cossourt - Phase 1, Final Comptetion - Phase 1, Final Comptetion - Phase 1,</th><th></th></th<>	Active Name         Construction         One and interaction         One and interactin         One		Start 16-Now-21 A 24-Now-21 A 24-Now-21 A 19-Now-21 A 16-Now-21 A		Dec Jan Be Roor Finishes abe Roor Finishes abe Roor Finishes abe Roor Finishes abe Noor Instruction pocialities is abe Proof Pranting is abe Proof Pranting is abe Proof Pranting is abe Proof Pranting abe Pranting abe Pranting abe Pranting aber All Appliances is aber All Appli	2023 Feb Batantal Comptetion - Phase 1, Cossourt - Phase 1, Final Comptetion - Phase 1, Final Comptetion - Phase 1,	
10         1	Milling- Construction         252           Building- Construction         253           hase 1         233           atom to RP-Rooling         151           atom to RP-Rooling         155           atom to RP-Rooling         155           boros & Panels         155           poration         155           poration         155           poration         155           poration         156           paration         156           paration         156           paration         156           proving Surface         156           poration         156		I6-Now-21 A         24-Now-21 A           24-Now-21 A         24-Now-21 A           16-Now-21 A         16-Now-21 A		toto Finishes abe Roor Finishes atchnicorations (RWLs) atchnicorations (RWLs) poscialios re& PH Testing re& PH Testing re& PH Testing reaction rintal Appliances reaction rintal Appliances reaction reaction of sectoral Requirements reaction for sectoral Reaction for sectoral Reaction for for sectoral Reaction for for sectoral Reaction for for for for for for for for for for	ni High Schod Building - Construction Baaria Competion - Phase 1, Cossouri - Phase 1	
Number         Number<	aulding - Construction brace 1 hase 1 hase 1 hase 1 hase 1 hase 1 hase 1 hase 1 hase 1 that for Finishus carriadrom (FW.s.) and for Finishus FI Testing becialles s: Doors & Panels and for Finishus FI Testing becialles s: Doors & Panels for the Requirements that Appliances thr NAC boor Protection ovf thr NAC electrical Requirements thr NAC electrica	2 2 2 2 2 2 2 2 2 2 2 2 2 2 2 2 2 2 2	24-Nov21 A 24-Nov21 A 01-Nov21 A 16-Nov21 A		<ul> <li>P Floor Finishes</li> <li>able Floor Finishes</li> <li>able floor Finishes</li> <li>able floor ReHoofing</li> <li>pecialities</li> <li>re&amp; PH Testing</li> <li>re A PH Testing</li></ul>	High Schod Building - Construction beartial Comptetion - Phase 1,	
Interfactor	an High School Building - Construction Ideantial Completion - Phase 1 second: - Phase 1 second: - Phase 1 al Completion - Phase 1 al Completion - Phase 1 al Completion - Phase 1 biom Rev Concrete Floor Rink, s) biom Rev Programming Rep Resting biom Rev Access Doors & Panets biom Rev Access Doors & Panets biom Rev Concrete Floor Molsture & PH Testing biom Rev Varia & Door Protection biom Rev Varia & Door Protection biom Rev Table of HVMC. Diom Rev Esting biom Rev	2 8 8 0 7 0 9 0 9 0 9 0 9 0 9 0 9 0 9 0 9 0 9	24-Nov21 A 24-Nov21 A 16-Nov21 A		e Fhor Finishes earcations (RWLs) ation for Re-A cofing pointins pointins rial Appliances in a Appliances rial Appliances et H. Testing ear earth so earth so earth so for a freatment secretical Requirements ent Markings & Signs secretical Ectile Warning Surfaces	in High Schod Building - Construction batantal Competion - Phase 1, Clossout - Phase 1	
Submit control         0	Submit and Completion - Phase 1     Imain any in completion - Phase 1       Submit and Completion - Phase 1     Enal Completion - Phase 1       Clebeaut - Proparation (F Mac)     Submit Rev       Submit Rev     - Concrete Floor Finishes       Submit Rev     Submit Rev       Submit Rev     - Revision (F Mac)       Submit Rev     - Revision (F Revision)       Submit R	9 0 % 0 <mark>0 0 0 0 0 0 0 0 0 0 0 0 0 0 0 0 </mark>	01-Nov-22 16-Nov-21 A 16-Nov-21 A 16-Nov-		<ul> <li>Proor Finishes</li> <li>Proor Finishes</li> <li>Achorators (RWLs)</li> <li>Achorators (RWLs)</li> <li>Achorators (RWLs)</li> <li>Achorators</li> <li>Achorators<!--</td--><td>Principal Competent - Phase 1. Closeout - Phase 1. → Final Competent - Phase 1.</td><td></td></li></ul>	Principal Competent - Phase 1. Closeout - Phase 1. → Final Competent - Phase 1.	
Other         Other         S - S - S - S - S - S - S - S - S - S -	Concentrate on your match     Documentation of the concenter foor Finisties       Subm Rev - Concrete Floor Finisties     Subm Rev - Preparation free R- Concrete Floor RMLs)       Subm Rev - Resident Finisties     Subm Rev - Preparation free R- Concrete Floor Moistures. PH Testing       Subm Rev - Residential Applications     Subm Rev - Tange       Subm Rev - Residential Applications     Subm Rev - Tange       Subm Rev - Residential Applications     Subm Rev - Tange       Subm Rev - Tange     Tange       Subm Rev - Tange     Subm Rev - Tange       Subm Rev - Tange     <	23 0 24 24 24 24 24 24 24 24 24 24 24 24 24 2	01-Nov-22 16-Nov-21 A 16-Nov-21 A 16-Nov-		Be Floor Finishes eatorior Fen Roding atori for Fen Roding postalities in Appliances in Appliances in Appliances in Appliances extration of contration in Appliances in Ap	Entrat Competition     Entrat Competition     Final Competition     Final Competition	
Induction in lead         Inductin lead         Induction in lead         <	Final Completion - Phase 1     In account with the Accord Floor Finisties       Subm Rev - Waal Factorations (FWLs)     Subm Rev - Maal Factorations (FWLs)       Subm Rev - Access Data Reparation for Re-Access on Same Subm Rev - Access Data Reparation for Re-Access Data Reparation for Rev - Access Data Rev - Access Data Reparation for Rev - Access Data Reparation       Subm Rev - Table for HVAC     Subm Rev - Fasting       Subm Rev - Table for HVAC     Subm Rev - Residential Appliances       Subm Rev - Fasting     Subm Rev - Residential Appliances       Subm Rev - Fasting     Subm Rev - Residential Appliances       Subm Rev - Fasting     Subm Rev - Residential Appliances       Subm Rev - Fasting     Subm Rev - Residential Appliances       Subm Rev - Fasting     Subm Rev - Residential Appliances       Subm Rev - Fasting     Subm Rev - Residential Appliances       Subm Rev - Fasting     Subm Rev - Residential Appliances       Subm Rev - Fasting     Subm Rev - Residential Appliances       Subm Rev - Residential Appliances     Subm Rev - Residential Appliances       Subm Rev - Fasting K Barget Capes     Subm Rev - Residential Appliances       Subm Rev - Fasting K Resides     Subm Rev - Residential Appliances       Roune - Route - Mindon Kacces     Route - Residential Appliances	2 0 <mark>ψ</mark> <u></u>	16-Nov-21 A 16-Nov-21 A 16-Nov		Subm Rav - Concrete Floor Finishes       Subm Rav - Meat Fabrications (FMULs)       Subm Rav - Meat Fabrications (FMULs)       Subm Rav - Neets Floor (Finishes       Subm Rav - Access Doors & Panets       Subm Rav - Bacic Electrical Requirements       Subm Rav - Floide Paving Suffraors       Subm Rav - CP Deetacleide Radie       Subm Rav - CP Deetacleide Radie	Final Competition - Phase 1.	
International         Internat	Subm Rev - Concrete Floor Finishes     Subm Rev - Concrete Floor Finishes       Subm Rev - Maal Fachrations (F.W.ls.)     Subm Rev - Maal Fachrations (F.W.ls.)       Subm Rev - Concrete Floor Moisture & PH Testing     Subm Rev - Tiling       Subm Rev - Tiling     Subm Rev - Tab for HVAC       Subm Rev - Tab for HVAC     Subm Rev - Tab for HVAC       Subm Rev - Tab for HVAC     Subm Rev - Tab for HVAC       Subm Rev - Tab for HVAC     Subm Rev - Earling       Subm Rev - Earling     Subm Rev - Earling       Subm Rev - CP Dating Materials     Subm Rev - CP Dating Materials       Subm Rev - CP Dating Materials     Subm Rev - CP Dating Materials       Procure - Route Earling     Subm Rev - CP Dating Materials       Procure - Route Earling     Subm Rev - CP Dating Materials       Procure - Route Factorement     Rueoure - Leonal Capitage       Procure - Route Factorement     Procure - Route Earling <td><u> </u></td> <td>16-Nov-21 A 16-Nov-21 A 16-Nov</td> <td></td> <td>Subm Rev Concrete Floor Finishns       Subm Rev. Meat Fabrications (RWLs)       Subm Rev. Meat Fabrications (RWLs)       Subm Rev. Access Digra &amp; Preparation for Re-A coding       Subm Rev. Access Digra &amp; Partels       Subm Rev. Table YH Testing       Subm Rev. Table YH VAC       Subm Rev. Flabit Requirements       Subm Rev. Flabit Revolutions       Subm Rev. Flabit Revolutio</td> <td></td> <td></td>	<u> </u>	16-Nov-21 A 16-Nov-21 A 16-Nov		Subm Rev Concrete Floor Finishns       Subm Rev. Meat Fabrications (RWLs)       Subm Rev. Meat Fabrications (RWLs)       Subm Rev. Access Digra & Preparation for Re-A coding       Subm Rev. Access Digra & Partels       Subm Rev. Table YH Testing       Subm Rev. Table YH VAC       Subm Rev. Flabit Requirements       Subm Rev. Flabit Revolutions       Subm Rev. Flabit Revolutio		
Share for chane         Share for	Subm Rev - Mear Fabrications (FWL s)     Subm Rev - Mear Fabrications (FWL s)       Subm Rev - Mear Fabrications (FWL s)     Subm Rev - Mear Fabrications (FWL s)       Subm Rev - Mear Fabrications (FWL s)     Subm Rev - Root Specialities       Subm Rev - Access Doors & Panels     Subm Rev - Access Doors & Panels       Subm Rev - Fabrication     Subm Rev - Access Doors & Panels       Subm Rev - Fabrication     Subm Rev - Fabrication       Subm Rev - Talling     Subm Rev - Talling       Subm Rev - Talling     Subm Rev - Testida Fabrication       Subm Rev - Testida Fabrication     Subm Rev - Testida Fabrication       Subm Rev - Factorication     Subm Rev - Testida Fabrication       Subm Rev - CIP Detectable Tactile Warning Surfaces     Detectable Tactile Warning Surfaces       Subm Rev - Marining Surfaces     Procure - Eartwork       Subm Rev - Recital Rev (Materials     Procure - Recital Rev (Materials       Procure - Marining Surfaces     Procure - Recital Rev (Materials       Procure - Maring Surfaces     Procure - Recital Rev (Materials       Procure - Wark & Door Proberin	2 <u>10 10 10 10 10 10 10 10 10 10 10 10 10 1</u>			Subm Rev - Concrete Floor Finishes       Subm Rev - Meal Fabrications (FWLs)       Subm Rev - Access Diors & Panels       Subm Rev - Main Rev - Residention       Subm Rev - Tabler of the Panel       Subm Rev - Flexing       Subm Rev - Restorement Markings & Signs       Subm Rev - Plexectable Facilier Warning Surfaces		
and the function         13         0.1         6.0         6.0         0.0	audim Rev - Madei Fabrications (R.M. Is) alum Rev - Madei Fabrications (R.M. Is) alum Rev - Madei Fabrications (R.M. Is) alum Rev - Read Specialities alum Rev - Access Doors & Panels alum Rev - TaB for HVAC alum Rev - Resting alum Rev - CIP Detectable Varing Surfaces alum Rev -	0 0 0 0 0 0 0 0 0 0 0 0 0 0 0 0 0 0 0			Subm Rev. Net Exhications (FMLs)       Subm Rev. Net Exhications (FMLs)       Subm Rev. Preparation (nor Re-Rooding)       Subm Rev. Access Digos & Partels       Subm Rev. Mail & Dody Protection       Subm Rev. Testing       Subm Rev. Testing       Subm Rev. Federation       Subm Rev. Testing       Subm Rev. Testing       Subm Rev. Federation       Subm Rev. Federation       Subm Rev. Testing       Subm Rev. Federation       Subm Rev. Federation       Subm Rev. Federation       Subm Rev. Fedule Parang Submice       Subm Rev. Fedule Parang Submices		
Initial control         Statute	Subm Rev - Meal Fabrications (FWLs) Subm Rev - Moreal Fabrications (FWLs) Subm Rev - Access Dons & Panels Subm Rev - Access Dons & Panels Subm Rev - Access Dons & Panels Subm Rev - Tilling Subm Rev - Tilling Subm Rev - Tilling Subm Rev - Testisting for HVAC Subm Rev - Testisting Fabrication Subm Rev - Testisting Fabrication Subm Rev - Testisting Surfaces Subm Rev - CPP Detectable/ficele Warning Surfaces Subm Rev - Sufface Fability & Rarged Capes Procure - Murdow Covelings Procure - Murdow Covelings Procur	<u>ម្</u> ម្មាល ល			Subm Rev. Meet Fancators (FWus) Subm Rev. Preparation for Re Roofing Subm Rev. Access Dors & Panes Subm Rev. Access Dors & Panes Subm Rev. Concrete Floor Moisture & PH Testing Subm Rev. Testing Subm Rev. Titing Subm Rev. Table for HVAC Subm Rev. Table Preparation Subm Rev. Testing Subm Rev. Earthwork		
Internet for the function         15         05	Subm Rev - Preparation for Re-Roofing Journ Rev - Food Speciaties Journ Rev - Concrete Floor Molsture & PH Testing Journ Rev - Concrete Floor Molsture & PH Testing Journ Rev - Testide Testing H Testing Journ Rev - Testide Testing H Testing Journ Rev - Testide Testing Excitation Journ Rev - Testide Testing Surface Testiments Journ Rev - Flestide Paving Surface Testiment Journ Rev - Flestide Paving Surface Testimon Journ Rev - CPD detecteber Testimon Marining Surfaces Journ Rev - CPD and Materials Procure - Archaring & Timm Matis, Procure - Mindow Coverings Procure - Mindow Coverings Procure - Window Coverings Procure - Window Coverings Procure - Munitum Scherforts Procure - Munitum Scherforts	0 0 0 0 0 0 0 0 0 0 0 0 0 0 0 0 0 0 0			Subm Rav. Preparation for ReA fooring Subm Rav. Access Diors & Prense Subm Rav. Access Diors & Prense Subm Rav. Access Diors & Prense Subm Rav. Access Dior Radiantes Subm Rav. Wall & Dorr Pretection Subm Rav. ThBi ret H vMC Subm Rav. Table ret H vMC Subm Rav. Test Requirements Subm Rav. Test Requirements Subm Rav. Test Requirements Subm Rav. Test Preparation Subm Rav. Fleibule Paving Surfaces Subm Rav. Each Markings & Signes Subm Rav. Each Markings & Signes		
Indify         Simily         Simily<	subm Rev - Roor Spociaties Jubm Rev - Acorse Floor Molsure & PH Testing Jubm Rev - Acorse Floor Molsure & PH Testing Jubm Rev - Tilling Jubm Rev - Tilling Jubm Rev - Taking Jubm Rev - Testing Jubm Rev - Testing Jubm Rev - Ste Preparation Jubm Rev - Eating Jubm Rev - Pavernent Markings & Signs Jubm Rev - CIP D dectable Techtment Jubm Rev - CIP D dectable Techtment Techtment Techtment Method Rev - CIP D dectable Techtment R	δ         δ			Subm Rev. Access bolos & Panels       Subm Rev. Vail & Dum Rev. Tiling       Subm Rev. Wail & Dum Rev. Tiling       Subm Rev. Flexibility       Subm Rev. Table rescile       Subm Rev. Testing       Subm Rev. Flexible Paving Suffrace		
Image: Source for Massing Markets         Source Markets         Markets         Source Markets         Markets<	blom Rev - Access Dors & Panels Jubm Rev - Concrete From Molsture & PH Testing Jubm Rev - Testing B Concrete From Molsture & PH Testing Jubm Rev - Testing B Concrete From Molsture & PH Testing Jubm Rev - Rest Electrical Requirements Jubm Rev - Rest B Concrete From Mol Jubm Rev - Basic Electrical Requirements Jubm Rev - Rest B Concrete Requirements Jubm Rev - CP D decetable Testing & Signs Jubm Rev - CP D decetable Testing & Tim Malls. Procure - ACP aring Materials Procure - Mindow Overlings Procure - Window Overlings Procure - Muntimum Streat Fast ECS	0 0 <u>0</u> 0 <u>0</u> 0 <u>0</u> 0 <u>0</u> 0 <u>0</u> 0			Subm Rev - Access Digos & Parels     Subm Rev - Access Digos & Parels     Subm Rev - Cancreae Floor Mostures. PH Testing     Subm Rev - Wall & Door Protection     Subm Rev - Testing     Subm Rev - Testing     Subm Rev - Testing     Subm Rev - Flearing Marting & Signs     Subm Rev - Flearing Marting & Signs     Subm Rev - Flearing Marting & Signs     Subm Rev - Parement Marking & Signs		
One of the National Flating         15         05 </td <td>Subm Rev - Concrete From Molsure &amp; PH Testing Subm Rev - Tilling Subm Rev - Tilling Subm Rev - Tilling Subm Rev - Testister Hadrina (Casa Subm Rev - Testister Hadrina (Casa Subm Rev - Testister Hadrina (Casa Subm Rev - Testister Hadrina (Casa) Subm Rev - Testister Hadrina (Casa) Subm Rev - Testister Faving Sutaces Subm Rev - CPP Detectable/Teche Warning Surfaces Subm Rev - CPP Detectable/Teche Warning Surfaces Procure - Mindow Covenings Procure - Window Covenings Procure - Window Covenings Procure - Ward Detection Procure - Mundow Covenings Procure - Mundow Coven</td> <td>0 0 0 0 0 0 0 0 0 0 0 0 0 0 0 0 0 0 0</td> <td></td> <td></td> <td>Subm Rev - Concrete Floor Molsture&amp; PH Testing     Subm Rev - Exam Rev - Titing     Subm Rev - Tabli or Protection     Subm Rev - Tabli or HVAC     Subm Rev</td> <td></td> <td></td>	Subm Rev - Concrete From Molsure & PH Testing Subm Rev - Tilling Subm Rev - Tilling Subm Rev - Tilling Subm Rev - Testister Hadrina (Casa Subm Rev - Testister Hadrina (Casa Subm Rev - Testister Hadrina (Casa Subm Rev - Testister Hadrina (Casa) Subm Rev - Testister Hadrina (Casa) Subm Rev - Testister Faving Sutaces Subm Rev - CPP Detectable/Teche Warning Surfaces Subm Rev - CPP Detectable/Teche Warning Surfaces Procure - Mindow Covenings Procure - Window Covenings Procure - Window Covenings Procure - Ward Detection Procure - Mundow Covenings Procure - Mundow Coven	0 0 0 0 0 0 0 0 0 0 0 0 0 0 0 0 0 0 0			Subm Rev - Concrete Floor Molsture& PH Testing     Subm Rev - Exam Rev - Titing     Subm Rev - Tabli or Protection     Subm Rev - Tabli or HVAC     Subm Rev		
Chronic Binding         Class Set	Julom Rev - Tilling Julom Rev - Mail & Door Protection Julom Rev - Mail & Door Protection Julom Rev - Bacis Electrical Requirements Julom Rev - CP Dater Maning Surfaces Julom Rev - CP Dater Maning Surfaces Julom Rev - CP Dating Materials Tocure - ACP aring Materials Tocure - ACP aring Materials Tocure - ACP aring Materials Tocure - ACP aring Materials Tocure - Mindow Coverings Tocure - Mindow Coverings Tocure - Materiangs & Paraped Caps Tocure - Mundow Coverings Tocure - Mundow Coverings	15 15 15 15 15 15 15 15 15 15 15 15 15 1			Subm Rav - Tilrg       Subm Rav - Wal & Doir Protection       Subm Rav - Wal & Doir Protection       Subm Rav - TABI or HVAC       Subm Rav - Fleible Paving Surframent		
unifier         Wall & Dar Pratection         15         5         0%         64Mood M         12         Control Monda         12         Control Monda         Contro Monda         Contro	Jubm Rev Wall & Dox Pradection Jubm Rev Wall & Dox Pradection Jubm Rev Tals for HVAC Jubm Rev Tals for HVAC Jubm Rev Easting Europaration Jubm Rev Easting Surface Treatment Jubm Rev CIP Detectable Techte Warning Surfaces Jubm Rev CIP Detectable Techte Warning Surfaces Tocure - Food Service Equipment & Materials Tocure - Food Service Equipment & Materials Tocure - Window Coverings Tocure - Window Coverings Tocure - Window Coverings Tocure - Wall & Door Prediction Tocure - Food Service Equipment & Materials Tocure - Window Coverings Tocure - Window Coverings Tocure - Window Coverings Tocure - Window Coverings Tocure - Window Coverings	5 5 5 5 5 5 5 5 5 5 5 5 5 5 5 5 5 5 5			Subm Rev. Wal & DoorProtection     Subm Rev. Residential Appliances     Subm Rev. Residential Appliances     Subm Rev. Electrical Requirements     Subm Rev. Pleacedate Tradien     Subm Rev. Pleacedate Tradie Warning Sufface		
Unifler, Fractional Applicational Conditional Conditerational Conditional Conditional Conditional Condidentical Con	Jubm Rev Residential Applicances Jubm Rev Residential Applicances Jubm Rev Basic Electrical Requirements Jubm Rev Basing Jubm Rev Berther Housik Jubm Rev Berther Marting Surface Treatment Jubm Rev Cirp Detectable Tractile Warning Surfaces Jubm Rev Cirp Detectable Tractile Warning Surfaces Procure - Mindon & Landscapting Procure - Mindon Coverings Procure - Window Coverings Procure - Murtings Startaget Caps Procure - Murtium Starter Startaget Caps	5 5 5 5 5 5 5 5 5 5 5 5 5 5 5 5 5 5 5			Subm Rev. TResidential Appliances Subm Rev. TAB for H VAC Subm Rev. TRB for H VAC Subm Rev. Each Requirements Subm Rev. Ste Preparation Subm Rev. Flexible Praying Subment Subm Rev. Flexible Praying Subment Subm Rev. Plexeted Bradie Warning Surfaces		
Internet interne	auon ricer Treater and Applications and a contract treater and a contract Treater and Applications and a contract treater and and a contract treater and a contra	<u>, , , , , , , , , , , , , , , , , , , </u>					
Immediate         Immediate <t< td=""><td>autom Rev. Easis Electrical Requirements Julom Rev. Easis Electrical Requirements Julom Rev. Electrical Requirements Julom Rev. Sile Preparation Julom Rev. Electrical Requirements Julom Rev. CIP Didex Surface Tradition Julom Rev. CIP Didex Electrical Warning Surfaces Julom Rev. CIP Didex Electrical Lands Algoritation Surface Julom Rev. CIP Didex Electrical Lands Algoritation Julom Rev. CIP Didex Electrical Low Voltage Finish &amp; Tim Matis. Procure - ACP aving Materials Procure - ACP aving Materials Procure - ACP aving Materials Procure - ACP aving Materials Procure - Food Sector Rev. CIP Didex Surfaces Procure - Marchow Coverings Procure - Marchow Coverings Procure - Marring &amp; Paraped Caps Procure - Marrinum Streefrons Procure - Marrinum Streefrons</td><td><u></u></td><td></td><td></td><td></td><td></td><td></td></t<>	autom Rev. Easis Electrical Requirements Julom Rev. Easis Electrical Requirements Julom Rev. Electrical Requirements Julom Rev. Sile Preparation Julom Rev. Electrical Requirements Julom Rev. CIP Didex Surface Tradition Julom Rev. CIP Didex Electrical Warning Surfaces Julom Rev. CIP Didex Electrical Lands Algoritation Surface Julom Rev. CIP Didex Electrical Lands Algoritation Julom Rev. CIP Didex Electrical Low Voltage Finish & Tim Matis. Procure - ACP aving Materials Procure - ACP aving Materials Procure - ACP aving Materials Procure - ACP aving Materials Procure - Food Sector Rev. CIP Didex Surfaces Procure - Marchow Coverings Procure - Marchow Coverings Procure - Marring & Paraped Caps Procure - Marrinum Streefrons Procure - Marrinum Streefrons	<u></u>					
Immediate         Summary	auom Hev - Basic Exercisal Hequirements alum Rev - Esting alum Rev - Esting alum Rev - Esting alum Rev - Esting Surface Treatment alum Rev - Elemont alum Rev - CIP Detectable Tacite Warning Surfaces alum Rev - CIP - CI	15 15 15					
Image: Failing Shing Shin	Jubm Rev - Teshig Jubm Rev - Teshing Jubm Rev - Site Preparation Jubm Rev - Pawrment Markings & Signs Jubm Rev - CIP D decetable Teche Warning Surfaces Jubm Rev - CIP D decetable Teche Warning Surfaces Tocure - Margen Materials Tocure - Margen Materials Tocure - Hode Service Equipment & Materials Tocure - Window Coverings Tocure - Window Coverings Tocure - Window Coverings Tocure - Window Coverings Tocure - Window Covered on Tocure - Window Covered on Tocure - Marriture Streations & Page Tocure - Murnium Streations	15 15					
Image: Self-Agendation         15         16<	Jubm Rev Site Preparation Jubm Rev Site Preparation Jubm Rev Erthwork Jubm Rev CIP Detectable Varining Surfaces Jubm Rev CIP Detectable Varining Surfaces Jubm Rev CIP Detectable Varining Surfaces Jubm Rev CIP Detectable Varining Surfaces To cure - AC Paring Materials To cure - Miradon & Landscapting To cure - Miradow Coverings To cure - Wiradow Coverings To cure - Wiradow Coverings To cure - Wiradow Coverings To cure - Murinum Strefrons To cure - Alumirum Strefrons	15	-				
On MBe Feathwork         15         16	Jubm Rev - Earthwork Jubm Rev - Flexible Paving Surface Treatment Jubm Rev - CIP Detextble Tacile Warning Surfaces Jubm Rev - CIP Detextble Tacile Warning Surfaces To noure - AC Paning Materials The Current Back of Tarris & Tim Matks. The Current CH Low Shitzge Finish & Tim Matks. The Current CH Low Shitzg	15					
Um Mer-Fladie Pain/Gultan Teatment         15         10         0% How-21         1-How-22         1-How-	Subm Rev - Revite Paving Surface Treatment Jaum Rev - Cip Detectable Tacile Warning Surfaces 1 Jaum Rev - CiP Detectable Tacile Warning Surfaces 1 Jaum Rev - CiP Detectable Tacile Warning Surfaces 2 Jaum Rev - CiP Detectable Tacile Warning Surfaces 2 Jaun Rev - CiP Detectable Tacile Warning Surfaces 2 Jaun Rev - CiP Detectable Tacile Warning Surfaces 2 Jaun Rev - CiP Detectable Tacile Warning Surfaces 2 Jaun Rev - CiP Detectable Tacile Warning Surfaces 2 Jaun Rev - CiP Detectable Tacile Warning Surfaces 2 Jaun Rev - CiP Detectable Tacile Warning Surfaces 2 Jaun Rev - CiP Detectable Tacile Warning Surfaces 2 Jaun Rev - CiP Detectable Tacile Warning Surfaces 2 Jaun Rev - CiP Detectable Tacile Warning Surfaces 2 Jaun Rev - CiP Detectable Tacile Tacile Warning Surfaces 2 Jaune - Hourie - Hand Rev - CiP Detectable Tacile Warning Surfaces 2 Jaune - Hourier - Ward Retriads 2 Jaune - Hourier - Hand Retriads 2 Jaune - Hourier - Ward Retriads 2 Jaune - Hourier - Hand Ward Retriads 2 Jaune - Hourier - Ho		-				
	Subm Rev Pavement Markings & Sgins Subm Rev CIP Detectable Tacile Warning Surfaces Tocure - ACP aning Materials Tocure - Ingation & Landscapiling Tocure - Marking Materials Tocure - CH Doors Tocure - Etex & Tet State Tocure - Window Coverings Tocure - Window Coverings Tocure - Wal & Door Predom Tocure - Wal & Boor Predom Tocure - Markings & Parapet Caps Tocure - Markings & Parapet Caps	10			Subm Rev - Parement Markings & Signs : Subm Rev - CP Detectable Tacile Warning Surfaces		
Ubm Riva. CPD decrabe/ Facter Marring Surfaces         15         15         15         15         15         15         14         100000         10000000         1000000000000000000000000000000000000	Jubm Rev CIP Detectable "facile Warning Surfaces     1       Procure - Arr Paring Materials     2       Procure - Ingration & Landscapting     1       Procure - First Materials     1       Procure - Electrical Low Voltage Finish & Trim Matis.     1       Procure - Electrical Low Voltage Finish & Trim Matis.     1       Procure - Electrical Low Voltage Finish & Trim Matis.     1       Procure - End Reputer     2       Procure - Food Service Equipment & Materials     2       Procure - Window Coverings     2       Procure - Wall & Door Pretection     2       Procure - Wall & Boor Pretection     2       Procure - Wall & Boor Pretection     2       Procure - Martinum Schedrings & Paraped Caps     1	15	-		Subm Rev - CP Detectable Tactile Warning Surfaces		
217217212122140.002222coure - Fredering Matrids557140.0022377coure - Fredering Matrids557140.0022377coure - Fredering Matrids15150%01.40.2223477coure - Fredering Matrids145200%01.40.2223477coure - Fredering Matrids20200%01.40.2233477coure - Fredering Matrids20200%01.40.22334777coure - Fredering Matrids20200%01.40.223347777coure - Fredering Matrids20200%01.40.223334777coure - Fredering Matrids20200%01.40.223334777coure - Fredering Strand20200%00000777777coure - Fredering Strand20200%00000000077777777777777777777777777 <td>Troure - ACP aimg Maerials Troure - ACP aimg Maerials Troure - Ingation &amp; Landscapting <b>currement</b> Electrical Low Voltage Finish &amp; Trim Matis. <b>currement</b> Electrical Low Voltage Finish &amp; Trim Matis. <b>curre</b> - Electrical Low Voltage Finish &amp; Trim Matis. <b>curre</b> - Electrical Low Voltage Finish &amp; Trim Matis. <b>curre</b> - Mondor Construction &amp; Construction</td> <td>15</td> <td></td> <td>_</td> <td></td> <td></td> <td></td>	Troure - ACP aimg Maerials Troure - ACP aimg Maerials Troure - Ingation & Landscapting <b>currement</b> Electrical Low Voltage Finish & Trim Matis. <b>currement</b> Electrical Low Voltage Finish & Trim Matis. <b>curre</b> - Electrical Low Voltage Finish & Trim Matis. <b>curre</b> - Electrical Low Voltage Finish & Trim Matis. <b>curre</b> - Mondor Construction & Construction	15		_			
Identification         Identif	Procure - AC Paving Maerials         1           Procure - AC Paving Maerials         1           Procure - Ingation & Landscaping         1           Procure - Ingation & Landscaping         1           Procure - Electrical Low Voltage Finish & Trim Mads.         1           Procure - Electrical Low Voltage Finish & Trim Mads.         1           Procure - Electrical Low Voltage Finish & Trim Mads.         1           Procure - Electrical Low Voltage Finish & Trim Mads.         1           Procure - Electrical Low Voltage Finish & Trim Mads.         1           Procure - Vertupment & Materials         6           Procure - Wall & Door Protection         2           Procure - Wall & Door Protection         2           Procure - Numinum Spectron A         1	30					
courte - TC Pairing Matriatis         c	ooure -KC Paring Materials coure - Integration & Landscapting acure - Iterating alon & Landscapting acure - HD aons ooure - HD and ooure	15					
coure - frequent         15         15         15         15         11	ocure - Irrigation & Landscapling coure - Trigation & Landscapling A Trim Matis. coure - Oroot Service Finish & Trim Matis. coure - Food Service Equipment & Materials coure - Root Food Protection coure - Root Floathings & Paraped Caps coure - Root Floathings & Paraped Caps coure - Auminum Sheritronts	5		_	Procure - AC Paving Materials		
Internet         11         13         31         11-bit 22         17         Proune - End	Jrement coure - Electrical Low Voltage Finish & Trim Mats. coure - OH Doors coure - Food Sarvice Equipment & Materials coure - Nateu piment coure - Building Signage coure - Window Coverings coure - Window Coverings coure - Window Coverings coure - Mumium Streford as	15			Procure - Irrigation & Landscapting		
courte -Electical Low Voltage Finish & Trim Matik.         20         20         00         01.Nov.22         30.Nov.22         35         Model and service from the finish of the fi	ocure - Electrical Low Voltage Finish & Trim Matis. coure - CHD cors coure - Food Service Equipment & Materials coure - Exa & FECs coure - Window Coverings coure - Window Coverings coure - Wal & Door Protection coure - Wal & Door Protection coure - Ruthinum Strefronts	30					
courte -CH Donse         courte -CH Donse<	ooure - CH D.cors coure - Food Service Equipment & Materials coure - XV Equipment & Materials coure - Window Coverings coure - Ward & Door Prebacion coure - Ward & Door Prebacion coure - Rud Flashings & Parapat Caps coure - Atumirum Sbrefronts	20			Procure - Electrical Low Voltage Finish & Trim Matls.		
coure - Food Service Equipment Materias         80         15         80%         0.1JJL2A         21 Nov-22         7         Materials         Food Service Food Service Equipment Materials           coure - X/ Equipment Materials         20         20         0%         31-CA:SZA         30-Nov-22         9         Pooure - Victor           coure - X/ Equipment Materials         20         20         0%         11-Nov-22         30-Nov-22         9         Pooure - Victor	ocure - Food Service Equipment & Materials coure - AY Equipment & Materials coure - AYE & FEC's coure - Window Covelings coure - Wall & Door Protection coure - Wall & Door Protection coure - Muminum Strefrings & Parapet Caps coure - Atuminum Strefrinds	30			Procure-OH Dipors		
coure-VE stapment         20         20         20         31-Ch22A         30-Nov22         64         Poone-AVE           coure-FEs & FECs         20         20         73         1-Ch22A         30-Nov22         64         Poone-FE           coure-FEs & FECs         20         20         73         1-Ch22A         30-Nov22         64         Poone-FE           coure-WindovCoenings         20         20         0%         11-Nov22         30-Nov22         64         Poone-FE           coure-WindovCoenings         20         20         0%         11-Nov22         30-Nov22         74         Poone-Win           coure-Wall & Dor Prediction         20         20         0%         11-Nov22         30-Nov22         10-Nov22	ocure - AV Eq. ipment coure - FE's & FEC's coure - Window Coverings coure - Building Signage coure - Wall & Door Probacion coure - Rud Flashings & Parapet Caps coure - Aluminum Sbrefronts	15			Procurei - Food Service Equipment & Materials		
coure-FEs & FECs         20         20         20         31-0ch2ZA         30-Nov22         64         Procure-FEs         Procure-FEs           coure-Window Coverings         20         20         0%         01-Nov22         30-Nov22         69         01-Nov22         30-Nov22         95         Procure-Window Coverings           coure-Window Coverings         20         20         0%         01-Nov22         30-Nov22         9-0 <td< td=""><td>ooure - FES &amp; FECS coure - Window Coverings coure - Window Coverings coure - Wall &amp; Door Protection coure - Roof Flashings &amp; Parapet Caps coure - Aluminum Strefronts</td><td>20</td><td></td><td></td><td>Procure-AV Equipment</td><td></td><td></td></td<>	ooure - FES & FECS coure - Window Coverings coure - Window Coverings coure - Wall & Door Protection coure - Roof Flashings & Parapet Caps coure - Aluminum Strefronts	20			Procure-AV Equipment		
coure-Window Coverings         20         20         20         0.01         Mov-22         30-Nov-22         30-Nov-22         30-Nov-22         7         Moderate bit procurse	coure - Window Coverings coure - Building Signage coure - Wall & Door Protection coure - Roof Flashings & Parapet Caps coure - Aluminum Sbrefronts	20			Produce - FES & FEC's		
courte-Building Signage20202000%01.Mov.2231.Mov.223.Mov.227.7Producte Building Signagecourte-Walt & Door Potection18730 $22$ Hob.2207.Dec.221212Producte Building Signage12courte-Rulting & Potection15150100% $2Mov.22$ $21$ Hobe.22141410courte-Athinium Sheft const1301100% $27$ Mov.22 $23$ Hob.223114Producte-Athinium Sheft constcourte-Athinium Sheft const1301100% $27$ Mov.22 $23$ Hob.223114Producte-Athinium Sheft constcourte-Extension Join CoverAssemblies1301400% $27$ Mov.22 $23$ Mov.2231Producte-Extension Join CoverAssembliescourte-Extension Join CoverAssemblies15150% $04$ Mar.22 $21$ Mov.2231Producte-Extension Join CoverAssembliescourte-Extension Join CoverAssemblies130 $41$ Mov.22 $21$ Mov.22 $31$ Mov.22 $31$ Mov.22courte-Extension Join CoverAssemblies130 $41$ Mov.22 $21$ Mov.22 $31$ Mov.22 $31$ Mov.22courte-Extension Join CoverAssemblies130 $41$ Mov.22 $21$ Mov.22 $31$ Mov.22 $31$ Mov.22courte-Extension Join CoverAssemblies130 $41$ Mov.22 $31$ Mov.22 $31$ Mov.22 $31$ Mov.22courte-Extension Join CoverAssemblies130 $41$ Mov.22 $31$ Mov.22 $31$ Mov.22 $31$ Mov.22 </td <td>ooure - Building Signage ooure - Wall &amp; Door Protection ooure - Roof Flashings &amp; Parapet Caps ooure - Aluminum Sbrefronts</td> <td>20</td> <td></td> <td></td> <td>Procure - Window Coverings</td> <td></td> <td></td>	ooure - Building Signage ooure - Wall & Door Protection ooure - Roof Flashings & Parapet Caps ooure - Aluminum Sbrefronts	20			Procure - Window Coverings		
courte-Wall & Door Protection         20         20         20         20         21-Box 22         1-12         1-2 <th< td=""><td>ooure - Wall &amp; Door Protection ooure - Roof Flashings &amp; Parapet Caps ooure - Aluminum Sbrefronts</td><td>20</td><td></td><td></td><td>Procure - Building Signage</td><td></td><td></td></th<>	ooure - Wall & Door Protection ooure - Roof Flashings & Parapet Caps ooure - Aluminum Sbrefronts	20			Procure - Building Signage		
187         30         22:Fab:22         14.Dec:22         2         14.Dec:22         2           noure-Rod Flashing & Paratel Caps         15         15         15         0%         2%-Nov:22         14.Dec:22         2           noure-Alminum Shertons         50         17         0%         2%-Nov:22         14.Dec:22         2           noure-Extension Joint Coore-Alminum Windows         130         11         0%         2%-Nov:22         14         Provise-Alminum Window           noure-Extension Joint Coore-Alminum Windows         130         17         0%         2%-Nov:22         14         Provise-Alminum Window           noure-Extension Joint Coore-Assemblics         15         0%         2%         2%-Nov:22         14         Provise-Alminum Window           noure-Extension Joint Coore-Assemblics         15         0%         10         16         17         16         17           noure-Extension Joint Coore-Assemblics         230         27         0         16-Nov:22         21         17         17           noure-Extension Joint Coore-Assemblics         28         0         16-Nov:22         21         17         16         16         16         16         16         16         16         16	ooure - Roof Flashings & Parapet Caps ooure - Aluminum Sbrefronts	20			Procure - Wall & D cor Protection		
nourie-Rad Flashings R-pared Caps         15         15         15         05         17         0%         27-Mor-22         14-Dec/22         2         4	Procure - Roof Flashings & Parapet Caps Procure - Aluminum Sbrefrants	30					
Coultar-Altminum Shefrants         50         17         0%         07-Apr22A         23-Nov22         41         Procise - Altminum Shefrants           coultar-Altminum Windows         130         14         0%         27-Ebs22A         18-Nov22         9         Procise - Altminum Windows           coultar-Extend Glass & Glazing         30         17         0%         22-Ebs22A         18-Nov22         91         Procise - Altminum Windows           coultar-Extension Jaint CoverAssemblies         15         15         0%         16-Nov22         21-Nov22         17         Procise - Altminum Windows           coultar-Extension Jaint CoverAssemblies         15         15         0%         16-Nov22         21-Nov22         17         Procise - Altminum Windows           coultar-Extension Jaint CoverAssemblies         15         15         0%         16-Nov22         21-Nov22         17         Procise - Altminum Windows           coultar-Extension Jaint CoverAssemblies         15         0%         16-Nov22         21-Nov22         17         17         Procise - Altminum Stepender Al	Procure - Aluminum Sbriefrants	15		-	Procure-Roof Hashings & Parapet Caps		
Income-Auminum Windows         130         14         0%         22-Feb22A         18-Nov22         9         Produce Auminum Windows           rocure - Exterior Class & Glazing         30         17         0%         02-Algo2A         23-Nov22         31         Produce - Exterior Class & Glazing         Produce - Exterior Class & Glazing           rocure - Exterior Class & Glazing         15         15         0%         01 Nov-22         21-Nov-22         17         Produce - Exterior Class & Glazing         Produce - Exterior Class & Glazing <t< td=""><td></td><td>17</td><td></td><td></td><td>Procure - Aluminum Storefronts</td><td></td><td></td></t<>		17			Procure - Aluminum Storefronts		
rocure - Exterior Glass & Glazing         30         17         0%         02. Aug22 A         23-Nov22         31         Procure - Exterior Glass & Glazing           rocure - Expension Joint CoverAssemtiles         15         15         0%         01 Nov-22         21-Nov-22         17         Procure - Expension Joint CoverAssemtiles           rocure - Expension Joint CoverAssemtiles         15         15         0%         01 Nov-22         21-Nov-22         17         Procure - Expension Joint CoverAssemtiles           racing & Subgrade Prop         28         73         04 Mar-22A         13-15-5-33         41         13-15-5-33         41           racing & Subgrade Prop         5         3         04-Mar-22A         13-15-5-32         3         41           racing & Subgrade Prop         5         04         13-15-5-32         3         41           racing & Subgrade Prop         5         04         13-15-5-32         3         41           Lot         5         04         13-15-5-32         2	Procure - Aluminum Windows	14			Procure-Auminum Windows		
rocure Expansion JdirtCoverAssemblies         15         15         0%         01-Nov-22         1-1         Procure-Expansion JdirtCoverAssemblies           rocure Expansion JdirtCoverAssemblies         230         7.3         04-Mar-22A         13-F42-23         41         Procure-Expansion JdirtCoverAssemblies           129         35         -0+Mar-22A         21-Dec-22         -3         41           Include Subgrade Prep         5         4         75%         04-Mar-22A         21-Dec-22         -3           Include Subgrade Prep         5         4         75%         04-Mar-22A         21-Dec-22         -3           Include Subgrade Prep         5         4         75%         04-Mar-22A         21-Dec-22         -3           Include Subgrade Prep         5         0         14-Dec-22         -3         -3         -3           Include Subgrade Prep         5         0         14-Dec-22         -3         -3         -3         -3           Include Subgrade Prep         5         0         14-Dec-22         -3         -3         -3         -3         -3         -3         -3         -3         -3         -3         -3         -3         -3         -3         -3         -3         <	Procure - Exterior Glass & Glazing	17	-		Procure - Exterior Glass & Glazing		
230         73         04-Mar-22A         13-F4D-23         41           rading & Subgrade Prep         192         35         -04-Mar-22A         21-Dec/22         -3           Iot         5         4         75%         04-Mar-22A         21-Dec/22         -3           Iot         5         4         75%         04-Mar-22A         04-Nov-22         28	rocure - Expansion Joint Cover Assemblies	15			Procure - Expension Joint Cover Assemblies		
192         35         04-Mar/22A         21-Dec/22         -3           rading & Subgrade Prep         5         4         75%         04-Mar/22A         21-Dec/22         -3           Lot         61         34         75%         04-Mar/22A         20-Dec/22         28		73	2A				
Grading & Subgrade Prep         5         4         75%         04-140x-22         28         Clading & Subgrade Prep           Area & Parking Lot         61         34         75%         04-140x-22         28         Clading & Subgrade Prep           B0         Stel Lighting Fixtures         5         0%         14-Dec/22         20         27         7           00         Concrete Curbs & Wals         10         8         20-Dec/22         7         7         Concrete Curbs & Wals		35					
ichingFixures 61 34 26-Oct224 20-Dec22 -2 ichingFixures 5 5 0% 14-Dec22 27 reteCurbs & Wals 10 8 20% 26-Oct22A 10-Nor-22 24 0000 Concrete Curbs & Wals	Grading & Subgrade Prep	4		_	🗖 Grading & Subgrade Prep;		
Site Lighting Fixures         5         5         0%         14-Dec/22         2-7         7           Cancree Curbs & Wals         10         8         20%, 26-Oct/22A         10-Nov/22         24         Concrete Curbs & Wals		34	7				
Concrete Curbs & Wats 20% 26-Oct22A 10-Nov-22 24	Site Lighting Fixtures	2					
	Concrete Curbs & Wals	ø			Concrete Curbs & Wals		

Image: image: image											
Control         Control <t< th=""><th>ē,</th><th>Activity Name</th><th></th><th></th><th>iysical % Start</th><th>Finish</th><th></th><th></th><th>_</th><th>-</th><th></th></t<>	ē,	Activity Name			iysical % Start	Finish			_	-	
Unitability         Image: constrained         Image: constra	S-SITE1110	Cransets Elaburation			2001 De-Orto2 A	10-Move-00				Mar	Apr
Nome         No	0.01151100		2 1	, c	20 % 20 M 20	22-001-01					
Nomental location and second	S-SILE1120	I runcated Domes		- '	0% 22-Nov-22	22-Nov-22		nomes			
Christian         Christian <thchristian< th="">         Christian         <thchristian< th="">         Christian         <thchritian< th=""> <thchritian< th="">         Chri</thchritian<></thchritian<></thchristian<></thchristian<>	S-SILE1130	Wood Benches	N	N	0% 11-Nov-22	14-Nov-22					
Stratic function         1	S-SITE1140	AC Paving	N	0	0% 12-Dec-22	13-Dec-22	-15	AC Paving	<b>DELAYED B</b>		
Strep (a) (a) (a) (a) (a) (a) (a) (a) (a) (a)	S-SITE1150	Slurry Seal (N) & (E) AC Paving	-	-	0% 14-Dec-22	14-Dec-22	-15	Slumy Seal (N) & (E) AC Paving			
Filo         Filo         Filo         Filo         Filo         Filo           Filo         Filo         Filo	S-SITE1155	Striping	-	-	0% 15-Dec-22	15-Dec-22	-14	Striping	RA N		
Hoteler         I </td <td>S-SITE1160</td> <td>Bollards</td> <td>0</td> <td>0</td> <td>0% 15-Dec-22</td> <td>16-Dec-22</td> <td></td> <td>Bollards</td> <td></td> <td><b>.</b></td> <td></td>	S-SITE1160	Bollards	0	0	0% 15-Dec-22	16-Dec-22		Bollards		<b>.</b>	
Internet/action         Internet/a	S-SITE1170	Flag Pole	2	0	0% 11-Nov-22	14-Nov-22	7 HagPole				
Instruction	S-SITE1180	Relocated Plaque	-	-	0% 11-Nov-22	11-Nov-22					
Circlic         I         Circlic         I         Circlic         I         Circlic         Circl	S-SITE1200	Landscaping	10	10	0% 22-Nov-22	07-Dec-22	φ	Landscaping			
Suppring Trans         61         82         4 Creation         81         4 Creation         41         41         41	S-SITE1210	KnoxBox	-	-	0% 14-Dec-22	14-Dec-22	13	Knox Box			
Silutification Consideration (Consideration)         0 <td>West Site Area</td> <td></td> <td>61</td> <td>34</td> <td>26-Oct-22A</td> <td>20-Dec-22</td> <td>ģ</td> <td></td> <td></td> <td></td> <td></td>	West Site Area		61	34	26-Oct-22A	20-Dec-22	ģ				
Contraction (MAR)         5         3         Contraction (MAR)         5         3         Contraction (MAR)         5         3         Contraction (MAR)         6         3         Contraction (MAR)         6         7         Contraction (MAR)         MCPMA         MCPMA         MCPMA	W-SITE1080	Site Lighting Fixtures	Ð	5	0% 14-Dec-22	20-Dec-22		Site Lighting Fixtures			
Construction         1         2         0.01.80-bits         1.01         Construction         0         0.025	W-SITE1100	Concrete Curbs & Wals	Q	e	20% 26-Oct-22A	03-Nov-22					
CPRING         CP Provide         2         0         100-020<	W-SITE1110	Concrete Flatwork	7	e	20% 26-Oct-22A	03-Nov-22					
Considerative         SI         SI         Considerative         SI	W-SITE1140	AC Paving	CV	0	0% 12-Dec-22	13-Dec-22		AC Paving			
Control Carlo Num	North Site Area	0	33	33	01-Nav-22	19-Dec-22	20 T				
Contribution         E         0 <th0< th="">         0         <th0< th="">         0         <th0< th=""> <th0<< td=""><td>N-SITE1100</td><td>Concrete Curbs &amp; Wals</td><td>со</td><td>ß</td><td>0% 01-Nov-22</td><td>07-Nov-22</td><td></td><td></td><td></td><td></td><td></td></th0<<></th0<></th0<></th0<>	N-SITE1100	Concrete Curbs & Wals	со	ß	0% 01-Nov-22	07-Nov-22					
Implicit	N-SITE1110	Concrete Flatwork	Q	Q	0% 08-Nov-22	14-Nov-22					
Sung Sel N A E (AC) Pang         Sam Sel N A E (AC) Pang         I som Sel N A E (AC) Pang         I som Sel N A E (AC) Pang         I som Sel N A E (AC) Pang           Lentenen         Lentenen         E         0         1000000000000000000000000000000000000	N-SITE1120	Plug Pave	0	N	0% 08-Dec-22	09-Dec-22					
Instanta         E         F<	N-SITE1150	Slurry Seal (N) & (E) AC Paving	-	-	0% 12-Dec-22	12-Dec-22	-16	Slurry Seal (N) & (E) AC Paving			
Unital         Electronic         Electronic<	N-SITE1200	Landscaping	2	5	0% 13-Dec-22	19-Dec-22	-16	Landscaping			
Sulurfungtaum         5         3         0         1         0         1         0         <			62	35	15-Oct-22A	21-Dec-22	φ				
Currents Clark Mula         Construct Mula			5	S	0% 14-Dec-22	20-Dec-22		Site Lighting Fixtures			
Currente filtered:         Concent filtered:         Concent filtered         Concent filter	E-SITE1100	Concrete Curbs & Wals	15	10	30% 15-Oct22A	14-Nov-22					
Pug/Pare	E-SITE1110	Cancrete Flatwork	15	15	0% 15-Nov-22	07-Dec-22	-1 <u>8</u>	Concrete Flatwork			
Suny Satiry I (C) Panga         Suny Satiry I (C) Panga         I (S) (C) Panga         P (S)	E-SITE1120	Plug Pave	CI	0	0% 08-Dec-22	09-Dec-22	-16	Plug Pave			             
Indexistion         Image: model         Image: model </td <td>E-SITE1150</td> <td>Slurry Seal (N) &amp; (E) AC Paving</td> <td>-</td> <td>-</td> <td>0% 12-Dec-22</td> <td>12-Dec-22</td> <td>-16</td> <td>📘 Slurry Seal (N) &amp; (É) AC Paving</td> <td>DELAYED</td> <td></td> <td></td>	E-SITE1150	Slurry Seal (N) & (E) AC Paving	-	-	0% 12-Dec-22	12-Dec-22	-16	📘 Slurry Seal (N) & (É) AC Paving	DELAYED		
Instruction         10         10         00         0000022         0000022         0000022         0000022         0000000         000000000         000000000000000000000000000000000000	E-SITE1160	Bollards	0	0	0% 13-Dec-22	14-Dec-22	13	Bollards			
Bile Ricks         Die Ricks         I         1         0.00         0.000022         0.0000022         0.0000022         0.0000022         0.0000022         0.0000022         0.0000022         0.0000022         0.00000000000000000000000000000000000	E-SITE1200	Landscaping	10	10	0% 08-Dec-22	21-Dec-22	-18	_	KAIN		
Sile: Turnishing: - Pront Eltes & Trab Bins         1         0%<	E-SITE1210	Bike Racks	-	-	0% 08-Dec-22	08-Dec-22	6-	Bike Racks			
RadwoodCurvedBatch Tipsa         5         6         0%         01.40x/s2         07.40x/s2         0	E-SITE1220	Site Furnishings - Picnic Tables & Trash Bins	-	-	0% 08-Dec-22	08-Dec-22		-	su		
Oner Paersen CurvedBench Face         3         0 % 0.040-//2         0 //2	E-SITE2010	Redwood Curved Bench Tops	Q	5	0% 01-Nov-22	07-Nov-22		8 <u>0</u>			
FT Dougtise Fir Pocks Barnsu Jots and Counyard Platform         5         0	E-SITE2020	Doner Pavers on Curved Bench Face	e	ო	0% 08-Nov-22	10-Nov-22		d Bench Face			
RetwoodDeskingatCanlyardPlatform         5         6         0%         08-Nov-22         14-Nov-22         7         1         TexpoodDeskingatCanlyardPlatform           RetwoodDeskingatCanlyardPlatform         11         5         0         08-Nov-22         29         1-HNC Ducwork Rugh-h         20         3         90%         11-Apr-22         8-Bit Annotes         20         1-N/C Ducwork Rugh-h         20         3         90%         11-Apr-22         8-Bit Annotes         1-N/C Ducwork Rugh-h         20         3         3-N/V-22         2         9         1-N/C Ducwork Rugh-h         20         3         3-N/V-22         3         1-N/C Ducwork Rugh-h         2         3         1-N/C Ducwork Rugh-h         2         3         1-N/C Ducwork Rugh-h         2         3         3         3         3         3         3         3         3	E-SITE2040	PT Douglas Fir Posts, Beams, Joists at Courtyard Platform	5	Q	0% 01-Nov-22	07-Nov-22	7 PT Douglas Fir Posts, Bear	ns, Joists at Courtyard Platform			
Image         114         56         11.4mo/22         10.4mo/22         24           Mark Duckenck Rugh-In         11         3         11.4mo/22         10.4mo/22         24           HVAC Puckenck Rugh-In         10         3         75%, 16.4mo/22         29         11.4mo/22         12.4mo/22           HVAC Puckenck Rugh-In         10         3         75%, 16.4mo/22         29         11.4mo/22         12.4mo/22         21.4mo/22           HVAC Piping Rugh-In         10         3         75%, 16.4mo/22         21         11.4mo/22         11.4mo/22         21         11.4mo/21         11.4mo/	E-SITE2050		Q	5	0% 08-Nov-22	14-Nov-22		at Countyard Platform			
1         1         3         11         3         11         3         11         40x22A         0540x22         29         14         14x2A         14x2A         1640x22A         1640x22A         1640x22A         1640x22A         1640x22A         1640x22A         1640x22A         1640x22A         1640x22A         1640x2A         1640x2A <th< td=""><td>Building - Area 1</td><td></td><td>194</td><td>56</td><td>11-Apr-22 A</td><td>19-Jan-23</td><td></td><td></td><td></td><td></td><td></td></th<>	Building - Area 1		194	56	11-Apr-22 A	19-Jan-23					
HACC Duckwork Hough-In         20         3         90%         11 Apr/221         29         Diff HVUC Duckwork Hough-In           Net Ker Digrig Rough-In         20         3         50%         11 Apr/221         29         Diff HVUC Duckwork Hough-In           Net Ker Digrig Rough-In         20         3         57%         6-May/22A         01-Nov/22         29         Diff HVUC Duckwork Hough-In           Referenced Rouggear Relationaries         1         1         1         10         27%         6-May/22A         10-Nov/22         29         Diff HVUC Divide Rough-Provide Lighting           Pull Wrein Conduit - Dewerk Lighting         5         1         90%         12-Sap-22A         01-Nov/22         24         Diff Provide Rough-Provide Lighting           Make-up Electrical Parets - Power & Lighting         5         3         40%         5-Sap-22A         01-Nov/22         26         Diff Provide Rough-Provide Lighting           Make-up Electrical Parets - Power & Lighting         Make-up Electrical Parets - Power & Lighting         Make-up Electrical Parets - Power & Lighting           Make-up Electrical Parets - Low Voltage         5         3         40%         5-Sap-22A         03-Nov-22         26         Diff Provide Rough-Provide Lighting           Grind for Superotacing Gring Gring         Diff Provide	Interior Rough-In - Ar		111	က	11-Apr-22 A	03-Nov-22					
HVAC Plang Hough-In       10       3       75% (6-May-22       03-Mov-22       29       In HVAC Plang Hough-In         Self Electrical Switchgear & Paneltoarts       1       1       80% 31-Aug-22       01-Nov-22       31       In Electrical Switchgear & Paneltoarts         Bull Winein Conduit - Howere & Lighting       5       1       90% (2-Sap-22A)       01-Nov-22       31       In Electrical Switchgear & Paneltoarts         Pull Winein Conduit - Howere & Lighting       5       1       90% (2-Sap-22A)       01-Nov-22       31       In Electrical Switchgear & Paneltoarts         Make-up Electrical Parels - Powere & Lighting       5       3       40% & 2S-Sap-22A       01-Nov-22       24       In Mine-up Electrical Parels - Powere & Lighting         Make-up Electrical Parels - Powere & Lighting       5       3       40% & 2S-Sap-22A       03-Nov-22       24       In Mine-up Electrical Parels - Powere & Lighting         Make-up Electrical Parels - Powere & Lighting       5       3       40% & 2S-Sap-22A       03-Nov-22       24       In Mine-up Electrical Parels - Powere & Lighting         Make-up Electrical Parels - Powere & Lighting       5       3       40% & 2S-Sap-22A       03-Nov-22       24       In Mine-up Electrical Parels - Powere & Lighting         Make-up Electrical Parels - Low Voltage       5       03-Nov-22	000EHNLN	H VAC D uctwork Hough-In	50	m	90% 11-Apr-22 A	03-Nov-22					
SetElectrical Switchgaar & Panetboards         1         1         80% 31 Aug 22 A         01.Nuv22 A         31         1 SetElectrical Switchgaar & Panetboards           Pull Whein Condut: Power & Lighting         5         1         90% 12.Sap 22 A         01.Nuv22 3         1         10         10.Nuv22 A         10.Nuv22 A         10.Nuv22 A         11         90% 12.Sap 22 A         01.Nuv22 2         1         10         10.Nuv22 A         11         10         12.Sap 22 A         01.Nuv22 2         1         10         10.Nuv22 2         1         10         10         10.Nuv22 2         1         10         10.Nuv22 2         1         10	NJNR3010	HVAC Piping Rough-In	10	n	75% 16-May-22A	03-Nov-22					
Pull Wrein Condut: Fower & Lghing         5         1         90%         12.Sap.ZA         01.Nov/22         31         In Junive in Condut: Fower & Lghing           Native Defectionationationationationationationationa	N INR8000	Set Electrical Switchgear & Panelboards	-	-	80% 31-Aug-22 A	01-Nov-22		oards			
Pull wein Conduit-Low Veltage         5         1         90%         15.85p-ZA         01-Nov-22         31         In Pull wein Conduit-Low Veltage           Makeup Electrical Parels - Power & Lighting         5         3         40%         25.85p-Z2A         03-Nov-22         24         Makeup Electrical Parels - Power & Lighting           Makeup Electrical Parels - Power & Lighting         5         3         40%         25.85p-Z2A         03-Nov-22         24         Makeup Electrical Parels - Power & Lighting           Makeup Electrical Parels - Low Veltage         5         3         40%         26.85p-Z2A         03-Nov-22         24         Makeup Electrical Parels - Power & Lighting           Makeup Electrical Parels - Low Veltage         5         4         06.54p-Z2A         03-Nov-22         24         Makeup Electrical Parels - Power & Lighting           Makeup Electrical Parels - Low Veltage         5         3         40%         85-8p-Z2A         03-Nov-22         24         Makeup Electrical Parels - Jow Veltage           Makeup Electrical Parels - Low Veltage         66         7         10         30%         24-05.22A         13-Nov-22         25         14-Nov-22         25         16-Nov-22         25         16-Nov-22         25         16-Nov-22         25         16-Nov-22         25	N.INR8010	Pull Wire in Conduit - Power & Lighting	D.	-	90% 12-Sep-22A	01-Nov-22					
Mateupleatrial Parats - Power & Lighting         5         3         40% SS-Sp-ZA         03-Nov/22         24         Mateupleatrial Parats - Power & Lighting           Mateupleatrial Parats - Low Vdtgap         5         3         40% SS-Sp-ZA         03-Nov/22         24         Mate-upleatrial Parates - Power & Lighting           Asta-upleatrial Parats - Low Vdtgap         5         3         40% SS-Sp-ZA         03-Nov/22         24         Mate-upleatrial Parates - Power & Lighting           Antal Calific Supported Califings         20         3         90% GS-Sp-ZA         03-Nov/22         24         Mate-upleatrial Parates - Power & Lighting           HVAC Drops to Califing Girld         15         10         30% Lat-OSC 22A         10-Nov/22         23         Mate-upleatrial Parates - Power & Lighting           Uptific trunes to Califing Girld         15         10         30% Lat-OSC 22A         16-Nov/22         23         Mate-upleatrial Parates - Power & Lighting           Drop Acoustran Thein Califing Girld         5         5         0%         17-Nov-22         23-Nov-22         25         Endid trisuperoted Califing Girld           Drop Acoustran Thein Califing Girld         5         5         0%         17-Nov-22         23-Nov-22         25         Drop Acoustran Thein Califing Girld	N.INR8020	Pull wire in Canduit - Low Valtage	D D	-	90% 12-Sep-22A	01-Nov-22					
Mateup leating         Mateup leating         5         3         40% BS-Sp-ZA         103-Nov22         26         Mateup leating	N.INR8030	Make-up Electrical Panels - Power & Lighting	Ω.	m i	40% 26-Sep-22A	03-Nov-22		ver & Lighting			
Biology         Biology <t< td=""><td></td><td></td><td>ο Ο</td><td>en er</td><td>40% 26-Sep-22A</td><td>03-Nov-22</td><td></td><td>/ Voltage</td><td></td><td></td><td></td></t<>			ο Ο	en er	40% 26-Sep-22A	03-Nov-22		/ Voltage			
H WcD Drysto Celling Gid         15         10         30%         24-Okt2ZA         14-Nov:22         23         MAC Drysto Celling Gid           Light Fxtures to Celling Gid         15         12         10%         31-Okt2ZA         14-Nov:22         25         Light Fxtures to Celling Gid           Drop Acoustical Thein Celling Gid         5         0%         17-Nov:22         23-Nov:22         25         Light Fxtures to Celling Gid           Drop Acoustical Thein Celling Gid         5         0%         17-Nov:22         23-Nov:22         25         Light Fxtures to Celling Gid           ing Level of Effort         Actual Level of Effort         Remaining Work         TASK filter. Work Incomplete.	10		20	<mark>ი ი</mark>	00% 06-Sep-22A	03-Nov-22					
Light:Fixures:localingGid     15     12     10%     31-0c+22A     16-Nov-22     25     Light:Fixures:localingGid       DropAcoustical:Tilein: CeilingGid     5     5     0%     17-Nov-22     23-Nov-22     25       DropAcoustical:Tilein: CeilingGid     5     0%     17-Nov-22     23-Nov-22     25     Emoty     Enoty       DropAcoustical:Tilein: CeilingGid     5     0%     17-Nov-22     23-Nov-22     25     Emoty     Enoty       DropAcoustical:Tilein: CeilingGid     5     0%     17-Nov-22     23-Nov-22     25     Emoty     Emoty       DropAcoustical:Tilein: CeilingGid     5     0%     17-Nov-22     23-Nov-22     25     Emoty     Emoty	NJNT3520	HVAC Drops to Ceiling Grid	15	0	30% 24-Oct-22A	14-Nov-22		lina Grid			
DropAcoustanThein Celling Gid     5     5     0%     17-Nov-22     23-Nov-22     25     ToppAcoustical Thein Celling Gid       ing Level of Flot     Acual Level of Effort     Acual Level of Effort     TASK filter. Work Incomplete.	N JNT3530	Light Fixtures to Ceiling Grid	15	12	10% 31-Oct-22A	16-Nov-22		beiling Grid			
Actual Level of Effort Actual Level of Effort Task filter: Work Incomplete.	N JNT3550	DropAcoustcal Tile in Ceiling Grid	5	Q	0% 17-Nov-22	23-Nov-22		ustical Tile in Ceiling Grid			
	Remaining Leve	Actual Level of Effort	aining Work				a 2 nf 5.	TASK filter: Work Incomplete			

Owners         Owners         Owners         Filter         Filter<		convity Name			cal % Start	HINSIN	013	0010		5702	
All constrained         D <thd< th="">         D         D</thd<>					mplete		Float	2025		Eah	Mar
Understand         Classes		Casework, incl. Countertops	15		80% 21-Sep-22A	-	-10			B	IN G
House Solution         S         C         COUNC         COUNC <t< td=""><td></td><td>ah Casework ind Fmxv Besin Countertons</td><td>12</td><td></td><td>80% 21-Sen-22 A</td><td>+</td><td>6</td><td>Lab Casework ind. Epoxy Resin Countertor</td><td><u>م</u></td><td></td><td></td></t<>		ah Casework ind Fmxv Besin Countertons	12		80% 21-Sen-22 A	+	6	Lab Casework ind. Epoxy Resin Countertor	<u>م</u>		
Start Ministeries         Start Ministeries         Start Ministeries         Start Ministeries           Start Ministeries         2         3         3         4         Start Ministeries         Start Ministeries           Terr Instart Ministerie         2         3         3         4         Start Ministeries         Start Ministeries           Terr Instart Ministeries         2         3         5		Tinish Carpenty - Sills/Trim/Column Covers	0 <u>0</u>		0% 04-Nov-22	-	1 0	Finish Carpentry - Sills/Trim/Column	Covers		
Exercision         Exercision         Exercision         Exercision         Exercision           Contradisticului         2         0         0.0002		Sinks, incl. Trim at Casework	10	7	30% 31-Oct-22A	09-Nov-22	-14	Sinks, incl. Trim at Casework			
Instruction         0         0         0.00000         0         0.00000         0         0.00000         0         0.000000         0         0         0.00000000000000000000000000000000000		Science Eyewash Shower Fixtures	5	0	0% 10-Nov-22	11-Nov-22	-14	Science Eyewash Shower Fixtures			
Householden         0 <th< td=""><td></td><td><sup>-</sup>ume Hoodat Science Classrooms</td><td>e</td><td>e</td><td>0% 04-Nov-22</td><td>08-Nov-22</td><td>÷</td><td>Fume Hood at Science Classrooms</td><td></td><td></td><td></td></th<>		<sup>-</sup> ume Hoodat Science Classrooms	e	e	0% 04-Nov-22	08-Nov-22	÷	Fume Hood at Science Classrooms			
Holicolneria (IIII)         Holicolneria (IIII)         Holicolneria (IIII)         Holicolneria (IIIII)           Holicolneria (IIIII)         Holicolneria (IIIII)         Holicolneria (IIIIII)         Holicolneria (IIIIII)           Holicolneria (IIIIII)         Holicolneria (IIIIII)         Holicolneria (IIIIIII)         Holicolneria (IIIIIIII)           Holicolneria (IIIIIIIII)         Holicolneria (IIIIIIIIII)         Holicolneria (IIIIIIIIIIIIIIII)         Holicolneria (IIIIIIIIIIIIIIIIIIIIIIIIIIIIIIIIIIII		Fackable WallPanels	20	2	75% 24-Oct-22A	07-Nov-22	-20	Tackable WallPanels			
Multicipative line (constriction)         10		4VAC Finish & Trim	-	-	0% 04-Nov-22	04-Nov-22	-19	HVAC Finish & Trim			
Bundline Avera         Constraint         Con		4VAC Controls Finish & Trim	10	10	0% 07-Nov-22	18-Nov-22	-19	HVAC Controls Finish & Tr.			
Exercite         Display         Shows		Electrical Trim - Power & Lighting	15	15	0% 08-Nov-22	30-Nov-22	-20	Electrical Trim	- Power & Lighting		
Accond Prise         Display         Display <thdisplay< th=""></thdisplay<>		Electrical Trim - Low Voltage	10	10	0% 15-Nov-22	30-Nov-22	-25	Electrical Trim.	-Low Voltage		
Nith Chancel         5         5         6         0         0.00000         0.00000         0.00000         0.00000		Access Panels	e	e	0% 28-Nov-22	30-Nov-22	-25	Access Panel:	s		
Singlesing Microscope         1         2         0         1		nterior Doors, incl. Hardware	2	2	0% 01-Nov-22	07-Nov-22	-10	Interior Doors, incl. Hardware			
Bit         Bit <td></td> <td>D.H. Coiling Doors</td> <td>e</td> <td>e</td> <td>0% 15-Dec-22</td> <td>19-Dec-22</td> <td>-19</td> <td></td> <td>O.H. Colling Doors</td> <td></td> <td></td>		D.H. Coiling Doors	e	e	0% 15-Dec-22	19-Dec-22	-19		O.H. Colling Doors		
Perturbujutication         2         2         0         01-bit observation         2         1         01-bit observation         01-bit observation </td <td></td> <td>Sliding Folding Wal/Door</td> <td>-</td> <td>-</td> <td>0% 04-Nov-22</td> <td>04-Nov-22</td> <td>စု</td> <td></td> <td></td> <td></td> <td></td>		Sliding Folding Wal/Door	-	-	0% 04-Nov-22	04-Nov-22	စု				
Indefinitional functional         1         1         0.04/22         0.14/2         <		Paint Touch-Upat Toilet Rooms	5	0	0% 01-Nov-22	02-Nov-22					
Bioliconoconsolutanti lubicione         1         1         0 </td <td></td> <td>rollet Partitions at Toilet Rooms</td> <td>5</td> <td>-</td> <td>50% 31-Oct22A</td> <td>01-Nov-22</td> <td>12</td> <td>Toilet Partitions at Toilet Rooms</td> <td></td> <td></td> <td></td>		rollet Partitions at Toilet Rooms	5	-	50% 31-Oct22A	01-Nov-22	12	Toilet Partitions at Toilet Rooms			
Terridination         1         1         1         Conversion         1         Find Channel (Information)         0           Control (Forter Findence         1         2         0%         20xx23         20xx32         20		roilet Room Accessories at Toilet Rooms	-	-	0% 01-Nov-22	01-Nov-22	12	Toilet Room Accessories at Toilet Rooms			
Cunrenting for the prime intervencion         2         2         0         20x02         20		Final Clean at Tolet R coms	-	-	0% 02-Nov-22	02-Nov-22	12	Final Clean at Toilet Rooms			
Michanic         Michanic         I		Clean/Prepfor Hooring Finishes	N	2	0% 21-Dec-22	22-Dec-22	-39 -		Clean/Prepfor Flooring Finishes		
Sign Content         Sign Content<		Maisture Control for Floor Finishes	4	4	0% 23-Dec-22	28-Dec-22	-39		Maisture Cantrol for Hoor Finishes		ELAYED BY
Vm/g/start/bring tacismed/instance         10         0100         010         0100         0100         0100         0100         0100         0100         0100         0100		Seal Concrete	5	5	0% 29-Dec-22	04-Jan-23	-32		Seal Concrete		()
Current         Current <t< td=""><td></td><td>/inyl Sheet Flooring at Science Classrooms</td><td>10</td><td>10</td><td>0% 29-Dec-22</td><td>11-Jan-23</td><td>-39</td><td></td><td>Vinyl Sheet Flooring at Si</td><td>Science Classrooms <mark> </mark> 🔧</td><td></td></t<>		/inyl Sheet Flooring at Science Classrooms	10	10	0% 29-Dec-22	11-Jan-23	-39		Vinyl Sheet Flooring at Si	Science Classrooms <mark> </mark> 🔧	
Indominificand         10         10         10         10         10         10         10         10         100<		Carpet	e	3	0% 29-Dec-22	02-Jan-23	-32		Carpet		
Lindam         Lindam <thlindam< th=""> <thlindam< th=""> <thlindam< td="" th<=""><td></td><td>-inoleum Flooring</td><td>10</td><td>10</td><td>0% 29-Dec-22</td><td>11-Jan-23</td><td>6£-</td><td></td><td>Lindeum Flooring</td><td></td><td>NO I ALL / KA</td></thlindam<></thlindam<></thlindam<>		-inoleum Flooring	10	10	0% 29-Dec-22	11-Jan-23	6£-		Lindeum Flooring		NO I ALL / KA
Normas Simolocity		-inoleum School Logo	0	0	0% 10-Jan-23	11-Jan-23	-36		Lindeum Schod Lago	]	
M. Mounts citrackets         A. Mounts citrackets         B. Jan 28		Display Boards	2	2	0% 23-Dec-22	29-Dec-22	-27				
Frud         Frud         Statution         Statutio		AV Mounts & Brackets	r (1	r (7	0% 12-Jan-23	16-Jan-23	69 69			ickers	
Windowenings         Vinctowenings         Vinctowening				-   •	0% 12-780-23	12-180-21	ρ ρ				
windownings         mindownings         mindownings         mindownings         mindownings         mindownings         mindownings         mindowning		-ES	- 0	- 0	0% 13-Jan-23	13-Jan-23	ρ χρ				
Durung Durung Bertay Final Claemokt         I		Viincow Coverings	, a	r 0		16-Jan-23	61 61			js	
Outre Cuartes         Display Casework         Display Casework <thdisplay casework<="" th=""> <thdisplay casework<="" th=""></thdisplay></thdisplay>		sunang signage		-   -	0% 12-Jan-23	12-Jan-23	ې ۲۵				
Instruction         Image         Set         Origination		Jishar Casaver	- ~	- ~	0% 04-Nev-23	08-Move23	ν α				
13         13<		inal Clean	) m	0 00	0% 17-Jan-23	19-Jan-23	9 6E				
Pour Back Concrete at Cdurm Bickouts         1         1         01.Nov.22         01.Nov.22         01         1         Pour Back Concrete at Cdurm Bickouts         1         1         Pour Back Concrete at Cdurm Bickouts         1         1         Pour Back Concrete at Cdurm Bickouts         1         1         0%         01.Nov.22         01.Nov.22         01         1         1         Pour Back Concrete at Cdurm Bickouts         100         3         75%         53.Apr.22A         03.Nov.22         29         1         PLAC Dickwork Rough-In         PLAC Dickwork Rough-In         20         3         90%         13.Apr.22A         03.Nov.22         29         29         1         PLAC Dickwork Rough-In         PLAC Di			189	58	13-Apr-22A	23-Jan-23	-26				
Pour Back Concrete at Cdurm Bicciouds         1         1         0%         01-Nov-22         31         1         Pour Back Concrete at Cdurm Bicciouds           Read         A         13-Apr-32A         06-Nov-22         03         13-Apr-32A         03-Nov-22         20         20           H HXC Dutawick Rough-In         20         3         90%         13-Apr-32A         03-Nov-22         20 </td <td>undation- Area 2</td> <td></td> <td>-</td> <td>-</td> <td>01-Nov-22</td> <td>01-Nov-22</td> <td>31</td> <td></td> <td></td> <td></td> <td></td>	undation- Area 2		-	-	01-Nov-22	01-Nov-22	31				
Mh-Area 2         Mh-Area 2         Mb-Area 2 <t< td=""><td></td><td>Pour Back Concrete at Column Blockouts</td><td>-</td><td>-</td><td>0% 01-Nov-22</td><td>01-Nov-22</td><td>31</td><td>Pour Back Concrete at Column Blockouts</td><td></td><td></td><td></td></t<>		Pour Back Concrete at Column Blockouts	-	-	0% 01-Nov-22	01-Nov-22	31	Pour Back Concrete at Column Blockouts			
HVAC Duckwork Raugh-In         20         3         90%         13-Apr-22A         03-Nov-22         23         PUAC Duckwork Raugh-In           HVAC Pling Rough-In         HVAC Duckwork Raugh-In         10         3         75%         25-Apr-22A         03-Nov-22         29         HVAC Pling Rough-In           State Learned Strateboards         10         3         75%         25-Apr-22A         03-Nov-22         29         91         HVAC Pling Rough-In           Pull Wrein Conduit-Low Vietges         5         1         90%         15-Sep-22A         01-Nov-22         29         91         WAC Pling Rough-In           Make-up Electrical Parets - Power & Lighting         5         1         90%         15-Sep-22A         01-Nov-22         29         91         Wale-up Electrical Parets - Power & Lighting           Make-up Electrical Parets - Power & Lighting         5         3         40%         26-Sep-22A         03-Nov-22         26         Make-up Electrical Parets - Power & Lighting           Make-up Electrical Parets - Low Videge         5         3         40%         26-Sep-22A         03-Nov-22         26         Make-up Electrical Parets - Power & Lighting           Make-up Electrical Parets - Low Videge         5         3         40%         26-Sep-22A         03-Nov-22	h-h - Area 2		109	3	13-Apr-22A						
HVAC Plaing Rough-In         10         3         75%         25-Ap-22A         03-Nov-22         22         MAC Plaing Rough-In           SetElectrical Switchger & Pandboards         10         3         70%         31-Aug-22A         03-Nov-22         29         —         HVAC Plaing Rough-In           RetElectrical Switchger & Pandboards         10         3         70%         31-Aug-22A         03-Nov-22         29         —         —         HVAC Plaing Rough-In           Pull Wein Conduit - Power & Lighting         5         1         90%         12-Sap-22A         01-Nov-22         31         Pull Wrein Conduit - Novelage           Make-up Electrical Pands - Power & Lighting         5         3         40%         25-Sap-22A         03-Nov-22         26         Pull Wrein Conduit - Novelage           Make-up Electrical Pands - Power & Lighting         5         3         40%         25-Sap-22A         03-Nov-22         26         Pull Wrein Conduit - Novelage           Make-up Electrical Pands - Power & Lighting         5         3         40%         25-Sap-22A         03-Nov-22         26         Pull Wrein Conduit - Power & Lighting           Make-up Electrical Pands - Low Voltage         5         3         40%         25-Sap-22A         03-Nov-22         26         Power 20 <td></td> <td>-1VAC Ductwork Rough-In</td> <td>20</td> <td>e</td> <td>90% 13-Apr-22A</td> <td></td> <td></td> <td></td> <td></td> <td></td> <td></td>		-1VAC Ductwork Rough-In	20	e	90% 13-Apr-22A						
SetElectical Switchgear & Panetboards         10         3         70%         31.4ug/2ZA         03-klov.22         22         Cat Electical Switchgear & Panetboards           Pull Wriein Conduit - Power & Lighting         5         1         90%         15-Sep.2ZA         01-klov.2Z         31         Pull Wrein Conduit - Power & Lighting           Make-upElectrical Parets - Power & Lighting         5         1         90%         12-Sep.2ZA         01-klov.2Z         31         Pull Wrein Conduit - Power & Lighting           Make-upElectrical Parets - Power & Lighting         5         3         40%         25-Sep.2ZA         03-klov.2Z         24         Pull Wrein Conduit - Low Voltage           Make-upElectrical Parets - Low Voltage         5         3         40%         25-Sep.2ZA         03-klov.2Z         24         Make-upElectrical Parets - Low Voltage           Make-upElectrical Parets - Low Voltage         5         3         40%         25-Sep.2ZA         03-klov.2Z         24         Make-upElectrical Parets - Low Voltage           Make-upElectrical Parets - Low Voltage         5         3         40%         25-Sep.2ZA         03-klov.2Z         24         14         26-Maret         124         14           Rest-Area2         08         06         08-Sop.2ZA         03-klov.2Z         26 </td <td></td> <td>4 VAC Piping Rough-In</td> <td>10</td> <td>e</td> <td>75% 25-Apr-22A</td> <td></td> <td>29</td> <td>HVAC Piping Rough-h</td> <td></td> <td></td> <td></td>		4 VAC Piping Rough-In	10	e	75% 25-Apr-22A		29	HVAC Piping Rough-h			
Pull Wriein Conduit - Power & Liphing         5         1         90%         12-Sap-ZZA         01-Nucve2         31         Pull Wrein Conduit - Power & Liphing           Pull Wrein Conduit - Low Vdtage         5         1         90%         12-Sap-ZZA         01-Nucv-Z2         31         Pull Wrein Conduit - Low Vdtage           Make-upElacrical Parales - Power & Liphing         5         3         40%         25-Sap-ZZA         03-Nucv-Z2         31         Pull Wrein Conduit - Low Vdtage           Make-upElacrical Parales - Power & Liphing         5         3         40%         25-Sap-ZZA         03-Nucv-Z2         21         Pull Wrein Conduit - Low Vdtage           Make-upElacrical Parales - Low Vdtage         5         3         40%         25-Sap-ZZA         03-Nucv-Z2         21         Make-upElacrical Parales - Low Vdtage           Make-upElacrical Parales - Low Vdtage         5         3         40%         25-Jan-22         26         Make-upElacrical Parales - Low Vdtage           Make-upElacrical Parales - Low Vdtage         5         3         40%         25-Jan-22         26         Make-upElacrical Parales - Low Vdtage           Make-upElacrical Parales - Low Vdtage         6         6         05-Nucve2         26         16         16         16         16         16         16		Set Electrical Switchgear & Panelboards	10	e	70% 31-Aug-22 A	-	29	Set Electrical Switchgear & Panelboards			
Pull wiein Conduit-Low Votage         5         1         90% 12:Sep-22A         01-Nov-22         31         Image: New Robits Power & Lighting           MakeupElectrical Parals- Power & Lighting         5         3         40% 26:Sep-22A         05-Nov-22         24         MakeupElectrical Parals- Power & Lighting           MakeupElectrical Parals- Power & Lighting         5         3         40% 26:Sep-22A         05-Nov-22         24         MakeupElectrical Parals- Power & Lighting           MakeupElectrical Parals- Low Voltage         5         3         40% 26:Sep-22A         03-Nov-22         26         MakeupElectrical Parals- Low Voltage           Inscrutical Parals- Low Voltage         5         3         40% 26:Sep-22A         03-Nov-22         26         MakeupElectrical Parals- Low Voltage           Inscrutical Parals- Low Voltage         5         3         40% 26:Sep-22A         03-Nov-22         26         MakeupElectrical Parals- Low Voltage           Inscrutical Parals- Low Voltage         5         3         40% 53-Jan-23         26         MakeupElectrical Parals- Low Voltage           Instructures Localing Grid         15         10         30% 24-Oss22A         16-Nov-22         4         MakeupElectrical Parals- Low Voltage           Instructures Docaling Grid         15         10         30% 31-Oss22A <t< td=""><td></td><td>Pull Wire in Conduit - Power &amp; Lighting</td><td>Q</td><td>-</td><td>90% 12-Sep-22A</td><td></td><td>31</td><td>Pull Wire in Conduit - Power &amp; Lighting</td><td></td><td></td><td></td></t<>		Pull Wire in Conduit - Power & Lighting	Q	-	90% 12-Sep-22A		31	Pull Wire in Conduit - Power & Lighting			
Mateupletentral Pands - Powa & Lighing         5         3         4.0% 26:Sep:2Z         0.8-Nov:2Z         2.4         Mateupletentral Pands - Yowe & Lighing           Mateupletentral Pands - Lighing         Mateupletentral Pands - Lighing         5         3         4.0% 26:Sep:2Z         0.8-Nov:2Z         2.4         Mateupletentral Pands - Yowe & Lighing           Mateupletentral Pands - Lighing         6         3         4.0% 26:Sep:2Z         0.8-Nov:2Z         2.6         Mateupletentral Pands - Low Voltge           Inso-view         6         6         8-Nov:2Z         2.6         Mateupletentral Pands - Low Voltge           Inso-view         0         0.6         68-Sep:2Z         1.8-Nov:2Z         2.6         Mateupletentral Pands - Low Voltge           Mateupletentral Pands - Low Voltge         99         0.6         6.8-Nov:2Z         1.6         1.6           HVAC Drops to Celling Gidd         15         10         30%         24-Os:2Z         1.6         Mateupletentral Pands - Low Voltge           Light/Fixtures to Celling Gidd         15         12         10%         31-Os:2Z         1.6         1.4         1.4         1.4         1.4         1.4         1.4         1.4         1.4         1.4         1.4         1.5         1.7         1.6         1.6		Pull wire in Canduit - Low Vatage	2	-	90% 12-Sep-22A		31	Pull wrein Conduit - Low Voltage			
Materiple         Materiple <t< td=""><td></td><td>Make-up Electrical Panels - Power &amp; Lighting</td><td>1 2</td><td>en 1</td><td>40% 26-Sep-22A</td><td></td><td></td><td></td><td></td><td></td><td></td></t<>		Make-up Electrical Panels - Power & Lighting	1 2	en 1	40% 26-Sep-22A						
Bis-Mast         Comparison         Compariso		Vlake-up Electrical Panels - Low Voltage	2 Q	en cr	40% 26-Sep-22A						
HVACDrops to Caling Gild         15         10         30%         24-Cotr22A         14-Nov22         4         M-MACDrops to Caling Gild           LightFxtures to Caling Gild         15         12         10%         31-Cotr22A         16-Nov22         4         M-MACDrops to Caling Gild	ies - Area 2	Srid for Suspended Ceilings	8000	8 6	90% 06-Sep-22A		-15	Grid for Suspended Ceilinos			
LightFixtures to Celling Gild 15 12 10% 31-Oct22A 16-Nov-22 6 LightFixtures to Celling Gild		1 VAC Drops to Ceiling Grid	15	10	30% 24-Oct-22A		4	HVAC Drops to Celling Grid			
		.ight Fixtures to Ceiling Grid	15	12	10% 31-Oct22A		φ	Light Fixtures to Ceiling Grid			
	□ □ □ □ □ □ □ □ □ □ □ □ □ □ □ □ □ □ □	Action 1 and 26 Effort	- Monto								

The control         Congrad         Heramang         Physic           ateal The incelling Grid         5         10         Duration         Congrad           ateal The incelling Grid         5         15         10         Duration         Congrad           ateal The incelling Grid         5         15         10         Duration         Congrad         Duration         Duration<	Sart 17-Nov-22 24-Oct-22 A 04-Nov-22 24-Oct-22 A 04-Nov-22 05-Nov-22 15-Nov-22 15-Nov-22 15-Nov-22 15-Nov-22 15-Nov-22 15-Nov-22 15-Nov-22 15-Nov-22 11-Nov-22 11-Nov-22 28-Dec-	Idat     Nov     2022     Dec       1-7     mem     Drophousiteal Tile In Celling Grid     Dec       1-7     mem     Casework, incl. Curnitatoss     Dec       1-7     mem     Finish Carpentry- Sills/Tim/Column Covers       1-7     mem     Sinks, incl. Tim at Casework, incl. Oversis       1-7     mem     Finish Carpentry- Sills/Tim/Column Covers       1-7     mem     HVAC Finish & Tim       0     it HVAC Finish & Tim     Electrical Tim- Loword & Lighting       6     mem     Access Pands       19     Ceramic Tile Wallstart DietRhomrs     O.H. Coling Doors       29     I Pant Youch-Up articlet Romrs     O.H. Coling Doors       29     I Ceramic Tile Wallstart DietRhomrs     O.H. Coling Doors       29     I Ceramic Tile Wallstart DietRhomrs     O.H. Coling Doors       29     I Tole Pantons of Tolet Rhomrs     O.H. Coling Doors	Jan Jan HVAC AND	Mar
Constant The including Gaid         E         E           Servict Connerbors         15         10           Servict Connerbors         15         10           Carpently - Sils TrimColum Covers         5         5           ord. Trim at Casswork         10         10           eVAB IPErricts         10         10           eVAB IPErricts         20         5           eVAB IPErricts         20         11           eVAB IPErricts         10         10           eVAB IPErricts         10         10           eVAB IPErricts         11         11           Event At Lighting         11         10           eVAB IPErricts         20         2         2           Dors, IncL Hadware         5         2         2           Dors, Includic R Dornes         5         2         2           Dors, Includic R Dornes         5         2         2	17-Nov-22 24-Ot622A 04-Nov-22 24-Ot622A 04-Nov-22 07-Nov-22 15-Nov-22 15-Nov-22 15-Dec-22 15-Dec-22 11-Nov-22 11-Nov-22 11-Nov-22 11-Nov-22 11-Nov-22 28-Dec	Line and the second secon		Ma
Animulconserved         5         5           Animulconserved         5         5           Animulconserved         10         10           Ano		Casswork, incl. Counterbrase Finish Capenty - Sijs Trim/Colum ( Sinks, incl. Trimja (Casswork Tackable WallPands I HVAC Finish & Trim Electrical Trim- Electrical Trim- Electrical Trim- Ceranic TheWallsat Tole/Hours I Paint Uuch-Up at Tole/Hours Paint Doom Konstantion Ceranic TheWallsat Tole/Hours	HVAC AND	
MK.Incl.contectos         15         10           Sepenty. Sits/frimcloum Corress         5         10           Carpenty. Sits/frimcloum Corress         5         10           Finsh & Tim         10         10         10           eVkallParets         20         5         15           Finsh & Tim         10         10         10           Controls Finish & Tim         10         10         10           Al Tim Power & Lighting         15         15         15           Al Tim Low Voltage         16         10         10           Dors intic Hadware         5         5         5           Ding Dors         2         3         3         3           Dors intic Hadware         5         5         5         5           Dors intic Hadware         5         5         5         5         5           Dors intic Hadware         5 <td></td> <td>Casamon, Inc. Journettys Casamon, Inc. Journettys Shits, Inc. Timinal Casawork Tackable WallPandis HWAC Finish &amp; Tim HWAC Finish &amp; Tim Electrical Tim Electrical Tim Cosses Pands Coss Pands Pandal Sat ToleRhoums Pandal Sat ToleRhoums Pandal Sat ToleRhoums Pandal Sat ToleRhoums TolePoenton car Diel Rhoums TolePoenton car Diel Rhoums</td> <td>HVAC AND</td> <td></td>		Casamon, Inc. Journettys Casamon, Inc. Journettys Shits, Inc. Timinal Casawork Tackable WallPandis HWAC Finish & Tim HWAC Finish & Tim Electrical Tim Electrical Tim Cosses Pands Coss Pands Pandal Sat ToleRhoums Pandal Sat ToleRhoums Pandal Sat ToleRhoums Pandal Sat ToleRhoums TolePoenton car Diel Rhoums TolePoenton car Diel Rhoums	HVAC AND	
arapenty. Sills introcourne Covers         5         5           ond. TimalCasework         10         10           nod. TimalCasework         10         10           Finsh & Tim         10         10         10           Rinsh & Tim         10         10         10           If Tim. Power & Lighting         15         15         15           If Tim. Low Voltage         10         10         10           Doors.incl. Hardware         5         10         10           Parels         3         3         3         3           Parels         3         3         3         3         3           Parels         3		Index Calcumy suits immount Tackabe WillPands HVAC Finish & Tim HVAC Fi	HVAC AND	
nd. TimatCasework         10         10           nd. TimatCasework         10         10           Neal Finish & Tim         20         5           Entish & Tim         10         10         10           Controls At Tim         10         10         10           Controls At Tim         10         10         10           Control At Tim         10         10         10           Panels         200 costs         23         23           Doors incl. Hardware         5         1         1           Doors incl. Hardware         5         2         2           Doors incl. Hardware         5         3         3           Doors incl. Hardware         5         1         1           Doors incl. Hardware         5         2         2           Doors incl. Hardware         5         3         3           Doors incl. Hardware         5         1         1           Connotions for the coms         6		Shids, not, limitaticaswork Tackble VallPands I HVAC Finish & Tim HVAC Finish & Tim HVAC Controls Finish & Tim Electrical Tim Access Pands Access Pands Access Pands Access Pands Access Pands I Clerthor March Partioner Pand Touch Up at Tolet Rooms	HVAC AND	
eVMalPands         20         5           Finish & Tim         1         1         1           Finish & Tim         10         10         10           Al Tim-Power & Lighting         15         15         15           Panels         31         10         10         10           Dors.IncLHacker         5         3         3           Dors.IncLHacker         5         1         1           Dors.IncLHacker         5         1         1           Dors.IncLHacker         5         5         3           Dors.IncLHacker         5         5         3           Dors.IncLHacker         5         5         3           Dors.IncLHacker         5         5         5           SuchUbaldsCome         5         5         5           Mathons & Experiment         3         3         3           Oconnections for Cocolsectingment         3         3         3           Peptor Fromig         5         5         5         5           Incleader         5         5         5         5           Oconnections for Cocolsectupment         3         3         3		I ackolo Vali Pands     I HVAC Finish & Tim     HVAC Finish & Tim     HVAC Finish & Tim     HVAC Controls Finish & Tim     HVAC Control Finish & Tim     Electrical Tim     Access Pands     Interior Doors, incl. Hardware     Pands     Pands     Totaboundo at Total Rooms     Totaboundo at Total Rooms	HVAC AND	
Finish & Tim         1         1           Finish & Tim         10         10           ControlsFinish & Tim         10         10           CantrolsFinish & Tim         10         10           CantrolsFinish & Tim         10         10           Tim-Low Valage         10         10           Panes         3         3         3           Doors, incl Hardware         5         5         5           Jimg Doors         3         3         3           Dors, incl Hardware         5         5         1           Dors, incl Hardware         5         5         1           Jimg Doors         2         1         1         1           Dors, includent comes         2         1         1         1           Suifor Jat Tolet Rooms         1         1         1         1         1           Generations in Food Service Equipment         3		HWACFinish & Tim     HWACFinish & Tim     HWACFinish & Tim     HWACFinish & Tim     Electrical Tim     Electrical Tim     Electrical Tim     Access Pands     Interior Doors, Incl. Hardware     Electrical Tim     Ceramic TileWallsal TolePtoms     Dama Access at DieleRoums     ToleDoon Access at DieleRoums		
Controls Finish & Trim         10         10           al Tim Power & Lighting         15         15           al Tim Low Voltage         10         10           al Tim Low Voltage         5         5           Dores, incl. Hardwate         5         5           Dores, incl. Hardwate         5         1           Dores, incl. Hardwate         5         5           Ding Dores         2         2         1           Dores, incl. Hardwate         5         5         1           Dores, incl. Hardwate         5         5         1           Dores         2         2         2         2           all construct         2         2         3         3           attents         5         7         3         3           attents         5         7         3         3           attents         5         3         3         3           attents         5         3         3         3           attents         5         5         5         5           attents         5         5         5         5           attents         5         <		HVAC Controls Finish & Tri Electrical Timm- Electrical Timm- Electrical Timm- Access Panels Access Panels Access Panels Access Panels Access Panels Panel Tuber Jub at Tole Roums Panel Tole Pathone at Tole Roums Tole Doom Access Tole Roums		
al Tim Powe & Lighting         15         15         15           al Tim Low Voltage         10         10         10           Parenes         5         1         3         3           Parenes         5         5         1         3         3           Parenes         5         1         2         1		Electrical Time Electrical Time Access Pands Access Access Pands Access Pands Acces	ELEC. TRIM	
al Tim-Low Volkge         10         10           Panels         3         3           Panels         5         3           Doors, Incl Hadware         5         5           Doors, Incl Hadware         5         5           Doors, Incl Hadware         5         1           Doors, Incl Hadware         5         1           Doors, Incl Hadware         5         1           Data Tole Rooms         2         1         1           Cline Wals & Del Rhooms         2         2         2           antions at Tole Rhooms         2         1         1           cline Attribute Rooms         2         1         1           cline Attribute Rooms         2         2         3           connections brood Service Equipment         3         3         3           op Connections brood Service Equipment         3         3         3           Pelor Roomig Finishes         5         5         5         3           Pelor Roomig Finishes         5         5         3         3           Pelor Room Service Equipment         5         5         5         5           Ontelogo         5         5		Ceramic The Market Certical Trim-     Access Panels     Access Panels     Access Panels     Ceramic TreMalsat TolerDoms     Ceramic TreMalsat TolerDoms     Toint Touch Up at TolerRooms     Toint Dom Access on Tainto		
Parels         3         3           Dors. Incl Hadware         5         5           Dors. Incl Hadware         5         5           Ding Doors         5         5           Ding Ploors         5         5           Ding Ploors         5         5           Ding Ploors         5         5           Ding Ploors         5         5           Dorn Locassories T Dia Phorns         2         1           Band Tolid R Corns         2         1         1           Connectories to Tole Roors         2         2         3           Connectories to Tool Service Equipment         3         3         3           Deptor Roors to Fourbernet         3         3         3           Peptor Roord for Four Finishes         3         3         3           Peptor Roord for Four Finishes         5         5         5           Oncella         7         3         3         3           Peptor Roord for Finishes         5         5         5         5           Oncella         7         3         3         3         3         3           Peptor Roord for Four Finishes         5         5		Access Panels     Interior Doors, incl.Hardware     Ceramic Tre-Wall stat TolerRoms     Paint Touch-Up attracter Roms     Toint Doom Accounts	BEHIND	
Doce, incl. Hardware         5         5           Ding Doces, incl. Hardware         3         3           Siling Doces         5         1           Cille Walls at Diel Rooms         5         2           Sub-Upart Toilet Rooms         2         2           Outh-Upart Toilet Rooms         2         2           Sub-Upart Toilet Rooms         2         2           Optomedions In Flooring         1         1           Genoredions In Flooring         3         3           Optomedions In Flooring Funct         3         3           Stool Not Dop         3         3           Alson Combing Finishes         5         5           Connections In Flooring         1         1           McControl         3         3         3           Stool Logo         5         2         2           McControl         3         3         3         3           McControl         3         3         3         3           McContriding				
aling Doors         3         3           aling Doors         5         1           Cille Walls at Diel Floorns         5         1           antions at Tolet Floorns         2         2           antions at Tolet Floorns         2         1           antions at Tolet Floorns         1         2           antions at Tolet Floorns         1         1           antions at Tolet Floorns         1         1           antion stat Tolet Floorns         1         1           antion stat Tolet Floorns         1         1           af Sovice Equipment         3         3           afformations b Food Service Equipment         4		Ceranto Tile Wallsar Tole Ithoms Parti Tole - Up an Tole Ithoms Tole Partitions at Tole It Rooms	SCHED.	
CTIREWAIS at DietRicoms         5         1           continuest at DietRicoms         2         2           antions at ToletRicoms         2         1           antions at ToletRicoms         2         1           controcessories at ToletRicoms         2         1           controcessories at ToletRicoms         3         2           controcessories at ToletRicoms         3         3           destructs be FoodService Equipment         3         3           al Connections b FoodService Equipment         3         3           control for Floor Trishes         5         5           notelb         5         5         5           notelb         7         3         3           mFlooring         10         10         10           mSchool Logo         5         5         5           ants & Bhackets         3         3         3           mSchool Logo         5         5         5           ants & Bhackets				1
uch-Upat Tolket Rooms         2         2           allfors at Tolket Rooms         2         1           comtAccessories at Tolket Rooms         2         1           comtAccessories at Tolket Rooms         2         1           comtAccessories at Tolket Rooms         3         1           comtAccessories at Tolket Rooms         3         3           de lean at Tolket Rooms         3         3           at Connections to Food Service Equipment         3         3           recter         5         5         5           oreter         5         5         5           oreter         6         3         3           at Connections to Food Service Equipment         5         5           at Connections         5         5         5           oreter         5         5         5         5 </td <td></td> <td></td> <td></td> <td></td>				
antions at Tolet Rooms         2         1           conn Accessories at Tolet Rooms         1         1           clean at Tolet Rooms         1         1         1           clean de Equipment         3         3         3           clean de Food Service Equipment         3         3         3           reptor Rooms Proof Service Equipment         3         3         3           Peptor Rooms Proof Service Equipment         3         3         3         3           Peptor Rooms Proof Service Equipment         5         5         5         3         3           Interestor         5         5         5         5         5         5         5         5         5         5         5         5         5         5         5<	_			
contAccessories at Tolit Rhoms         1         1         1           ean at Tolit Rhoms         1         1         1           ean at Tolit Rhoms         1         1         1           desvice Expirant         3         3         3           desvice Expirant         3         3         3           at Connections to FcodService Expirant         3         3         3           at Connections to FcodService Expirant         3         3         3           at Connections to FcodService Expirant         5         5         5           at Connections to FcodService Expirant         5         5         5         5           at Expirat         5         5         5         5         5         5           at Expirat         5         5         5         5         5         5         5         5         5         5         5		-		
lean at Tolke Rooms     1     1       lean at Tolke Rooms     3     3       of Connections to Food Service Equipment     3     3       ng Connections to Food Service Equipment     3     3       al Connections to Food Service Equipment     3     3       Pap for Hooring Finishes     3     3       Pap for Floatishes     5     5       oretele     5     5       oretele     3     3       m Flooring     10     10       m Flooring     10     10       m School Logo     2     2       Beards     5     5       Josefeld     3     3       Wooenings     10     10       Mooenings     1     1       Mooenings     3     3       Josefeld     3     3       Mooenings     1     1       Mooenings     3     3       Josefeld     3     3       Mooenings     1     1       Cosefings     3     3				
dService Equipment         3         3         3           ngConnections to Food Service Equipment         3         3         3           Pepfor Flood Service Equipment         5         5         5           e Control for Flood Floid Service         5         5         5           oncelle         5         7         3         3           mFloon gap         10         10         10         10           mSchool Logo         2         2         2         2           Beards         5         5         3         3           Vooenings         5         3         3         3           vooenings         5         3         3         3         3           JSignage         1         1         1         1         1         3		15 I Final Clean at Toil et R coms		
ng Connections to Food Service Equipment         3         3           all Connections to Food Service Equipment         3         3           Pepfor Hound Finishes         3         3         3           Connections to Food Service Equipment         3         3         3           Pepfor Hound Finishes         5         5         5           e Control for Flood Finishes         5         5         5           ancelle         7         5         5         5           ancelle         7         7         5         5           and school Logo         7         7         5         5           Boards         7         7         7         5         5           Jints & Blackets         7         7         7         7         7         7           Accounding         7         7         7         7         7         7         7         7         7         7         7         7         7         7		-85 67-	Set Food Service Equipment	
al Connections b Food Service Equipment     3     3       Pap for Rooing Finishes     3     3       e Control for Floor Finishes     5     5       e Control for Floor Finishes     5     5       or otele     5     5     5       or otele     6     3     3       m Flooring     10     10     10       m Flooring     2     2     2       softool Logo     2     2     2       Boards     3     3     3       unis & Brackets     3     3     3       vCoverings     3     3     3       Softage     1     1     1       Guards     3     3     3       Cosenings     3     3     3			Plumbing Connections to Food Service Equipment	
Paptor Hooning Finishes         3         3         3           Perform Finishes         5         5         5           Rooning         5         5         5           Im Prooning         10         10         10           Microning         10         10         10           Microning         2         2         2           Branck         10         10         10           Microning         2         2         2           Branck         3         3         3           Microning         5         5         5           Inits & Brackets         3         3         3           Vooenings         3         3         3           Signape         1         1         1           Custert         3         3         3           Signape         3         3         3           Custert         3         3         3           Custert         3         3         3	21-Dec-22 26-Dec-22 02-Jan-23	-59	Electrical Connections to Food Service Equipment	
eControl for Floihes         5         5         5           ancrete         5         5         5         5           ancrete         3         3         3         3         3           mFlooring         10         10         10         10         10           mSchool Logo         2         2         2         2         2           Boards         3         2         3         3         3           Brancks         3         3         3         3         3           Vooenings         3         3         3         3         3           Signage         1         1         1         1         1         1           Guards         3	26-Dec-22 02-Jan-23	41 Clean	Clean, Prepfor Hooring Finishes	
Trotele         5         5         5           Trotele         3         3         3           Trotele         3         10         10           Trotele         12         2         2           Machool Lopo         2         5         5           Boards         5         5         5           Brands         5         5         5           Brands         5         5         5           Brands         5         5         5           Stands         3         3         3           Vooetings         3         3         3           Stands         5         3         3           Cooetings         1         1         1           Cuards         3         3         3           Stands         5         3         3		41	Moisture Control for Floor Finishes	
mFlooring         3         3         3           mFlooring         10         10         10           mSchroul.copo         2         2         2           Boards         5         5         5         5           Junts & Brackels         5         5         5         5           Junts & Brackels         5         5         5         5           Junts & Brackels         5         5         5         5           Vooerings         6         1         1         1         1           Sciprage         1		34	Seal Concrete	
ImFlooming         10         10           ImFlooming         2         2           Branck         5         5         2           Imflooming         5         5         5           Imflooming         10         10         10           Monemings         1         1         1           Signade         1         1         1           Guards         1         1         1           Cosework         3         3         3           Cosework         3         3         3	0% 02-Jan-23 04-Jan-23	34	Carpet	
miSchoolLogo         2         2         2           Boards         5         5         5         5           Boards         3         3         3         3           uits & Enackets         3         3         3         3           wCoverings         9         3         3         3           Coverings         1         1         1         1           Guards         3         3         3         3           Coverings         1         1         1         1         1           Custower         3         3         3         3         3           Custower         3		41	Linoleum Flooring	
Boards         5         5         5           Ints & Brackets         3         3         3           Ints & Brackets         3         3         3           Kovenings         3         3         3         3           Kovenings         3         3         3         3           Glands         3         3         3         3           Glands         3         3         3         3           Cosework         3         3         3         3           Casework         3         3         3         3	0% 12-Jan-23 13-Jan-23	38	Linoleum School Lago	
Inits & Brackets         3         3           Inits & Brackets         1         1           NC overlings         3         3           Slignage         1         1         1           Guards         1         1         1           Casework         3         3         3	0% 26-Dec-22 30-Dec-22	-28	Display Boards	
1         1         1           wCoverings         3         3           Signage         1         1           Guards         1         1           Casework         3         3	- -	-34	AV Mounts & Brackets	
bwCoverings         1         1         1           bwCoverings         3         3         3           lingSignage         1         1         1         1           er Guards         av Casework         3         3         3	0% 16-Jan-23 16-Jan-23	40	FEC's	
0 0	e	-40	<b>F</b> Es	
0 0		41	Window Coverings	
- 0			Building Signage	
R			Corner Guards	
		1 Display Casework		
Final Clean 3 3 0%		41	Final Clean	
	22 A	φ		
103 38				
0		Door Frames at Exterior		>
laksofits 15 3	<		<u>כ</u>	-
10 10		AIN	RAIN	
10 10		Aum		
D D			Aluminum Storefront Glass & Glazing	
-			AluminumStorefront Door Hardware	
irdware at Exterior Doors 2 2		-20 HM Doors, incl. Hardware at Exterior Doors	are at Exterior Doors	
m m				
0		-20 Euvers at Exterior		
edants at Exterior 2 2		Caul	s at Exterior	
ى ە	16-Dec-22			
0	23-Dec-22		Light Fixtures & Trim at Exterior	
	23-Dec-22 26-Dec-22	-10 -	Plumbing Fixtures & Trim at Exterior	
Remaining Level of Effort Actual Level of Effort Remaining Work	Paç	Page 4 of 5 TASK filter: \	TASK filter: Work Incomplete.	

D         Activity Name         Original         Remaining         Physical %         Start         Finish         Tr           EXT7050         Signageat Exterior         Duration         Duration         Compdet         Part         Finish	Plot - Progress Update 11x17 through 01-Nov-22		Data Date 01-Nov-22
Signage at Exertor         1         1         0%         23-Dec-22         23-Dec-22 <th>Total 2022</th> <th>2023 .lan Eeh M</th> <th>Mar Abr</th>	Total 2022	2023 .lan Eeh M	Mar Abr
H MG Exterior Units         10         7         30%         31-Mug22 A         69-Nov-22           Electrical Connections to Exterior HVAC Units         3         3         0%         10-Nov-22         14-Nov-22           PluntbingConnections to Exterior HVAC Units         3         3         0%         10-Nov-22         14-Nov-22           PluntbingConnections to Exterior HVAC Units         3         3         0%         10-Nov-22         14-Nov-22           H VAC System Start-Up         2         2         0%         10-Nov-22         20-Dec-22           Roof Flashings/GuitestatBUR         5         1         80%         10-Oct-22 A         10-Nov-22	A001	<u>B</u>	
Electrical Connections b Exterior HVAC Units         3         3         0%         10-Nov:22         14-Nov:22           PlurnbigConnections b Exterior HVAC Units         3         3         0%         10-Nov:22         14-Nov:22           PlurnbigConnections b Exterior HVAC Units         3         3         0%         10-Nov:22         14-Nov:22           HVAC System Start Up         2         2         2         0%         19-Dec:22         20-Dec:22           Roof Flashings/Gutbest BUR         5         1         80%         10-Oct:22A         01-Nov:22	-19 HVAC Exterior Units		
PlurtbingConnections to Exterior HVAC Units         3         3         0%         10-Nor-22         14-Nor-22           H VAC System Start-Up         2         2         2         0%         19-Dec.22         20-Dec.22           H VAC System Start-Up         35         23         10-Oct22A         05-Dec.22         Pecc.22           R Nor Flashings/GuthersattBUR         5         1         80%         10-Oct22A         01-Nor-22	-19 Electrical Connections to Exterior HVAC Units	C Unis	
H VAC System Start-Up         2         2         2         0%         19-Dec.22         20-Dec.22           No         85         23         10-Oct22A         05-Dec.22         85-Dec.22           Roof Flashings/ GutheratBUR         5         1         80%         10-Oct22A         01-Nov-22	-19 Plumbing Comjections to Exterior HVAC Units	C Units	
Roof Flashings/GuttersatBUR         5         1         80%         10-Oct22A         01-Nov/22		HVAC System Start-Up	
	31 Roof Flashings/Gutters at BUR		
Parazet Cars			
H VAC Plaintad Roof 10 10 0% 01-Nov-22 14-Nov-22 -			
PlumbingPpingatRoof 5 5 0% 15-Nov-22 21-Nov-22			
titHVAC Equipment 5 5 0% 22-Nov-22 30-Nov-22		Plumbing Connections at HVAC Equipment	
Electrical Connections at HVAC Equipment 5 5 0% 15-Nov-22 21-Nov-22	-24 Electrical Connections at HVAC Equipment	3 Equipment	
	-9 Test & Bump M	Test & Burnp Motors HVA© Equipment at Roof	
5 5 0% 01-Nov-22 07-Nov-22	-14 TubeSkylights		
60 8 29-Aug-22 A 10-Nov-22			
TubeSkylights at Shingle Rod 5 5 0% 01-Nov-22 07-Nov-22	27 Tube Skylights at Shingle Roof		
8 20% 29-Aug-22 A 10-Nov-22			
1 80% 29-Aug-22 A 01-Nov-22	16 Roof Flashings at Shingle Roof		
73 01-Nov-22 13-Feb-23	41		
0% 01-Nov-22 02-Nov-22	15 Test & Hush Fire Sprinkler System		
2 0% 03-Jan-23 04-Jan-23	-15	Chlorinate Domestic Water System	
Testand Balance HVAC System         3         3         0%         21-Dec/22         23-Dec/22         23-	-20	Testand Balance HVAC System	
Pre-fundion Checkaut- Power & Lighting System 5 5 0% 27-Deo-22 02-Jan-23	<u>+</u> -	Pre-function Checkout - Power & Lighting System	
Pre-function Checkcut-FireAlarm System 3 0% 01-Dec-22		Pre-function Checkout - FreAlarm System	
3 01-Dec-22	9 Pre-function Ct	Pre-function Checkout - Communications	
0% 05-Jan-23 06-Jan-23	-15		
		FPI tor Plumbing Systems	
2 2 2 0% 26-Dec-22 27-Dec-22	2-	FPT for HumbingSystems     FPT for HVAC Systems	
2 2 0% 26-D6c22 27-D6c22 27-D6c22 23-Jan-23	-7 -41	FP1 for PlumbingSystems FPT for HVAC Systems Readyfor Architects Review,	
2         2         0%         26-D6x22         27-D6x22           0         0         0         0%         23-Jan-23         30-Jan-23           5         5         0%         24-Jan-23         30-Jan-23	-7 41 41		
2         2         0%         25-Dec/22         27-Dec/22           0         0         0         0%         23-Jan-23         30-Jan-23           5         5         0%         24-Jan-23         30-Jan-23         10-10         10         10         10         13-Fab-23	41 41 41 41		

# **DETAILED BUDGET**

# **M.U.S.D. PHASE ONE PROJECT**

# Final G.M.P.Budget

	Available	Elgible
Series A Bond (less issuance cost)	18,884,464	
Series B Bond	13,847,127	
Interest to date	119,912	
Issuance cost and Interset paid	(2,023,645)	
State Bonds		

				30,827,859	-
Description	Original Budget	Expeneded To Date	Remaining Balance	Forecast	Surplus (Shortfall)
Construction Total (LLB GMP)	13,910,498	12,564,618	1,345,880	13,910,498	-
Construction Contingency	1,104,000		1,104,000	556,420	547,580
Temporary Classroom Site (Lathrop)	450,000	391,408	58,592	450,000	-
Temporary Classroom (Mobile Modular)	115,864	162,545	(46,681)	162,545	(46,681)
PG&E Electric	70,000	40,730	29,270	70,000	-
Temp Construction Utility	45,000	15,708	29,292	45,000	-
Lathrop LLB Preconstruction Fee*	20,240	20,240	-	_	20,240
Fixtures and Furniture	250,000	-	250,000	250,000	-
California Dept of Education	10,000	-	10,000	10,000	-
C.D.E. Funding Consultant	6,000	10,666	(4,666)	10,666	(4,666)
DSA Permit Fees	125,000	94,931	30,069	125,000	-
County of Mendocino Fees	10,000	11,504	(1,504)	11,504	(1,504)
Facility Master Plan (QKA)	34,500	9,240	25,260	34,500	_
A / E Basic Services (QKA)	1,528,950	1,213,934	315,015	1,528,950	-
A / E Add Fire Sprinkler Engineer (QKA)	33,000	17,770	15,230	33,000	-
A / E Add Kitchen Consultant (QKA)	9,240	7,022	2,218	9,240	-
A / E Add Landscape Architect (QKA)	53,350	48,848	4,503	53,350	-
A / E Add Civil Engineer (QKA)	66,000	62,700	3,300	66,000	-
A / E Add AS BUILT (QKA)	6,600	6,590	10	6,600	-
A / E Add Energy consultant (QKA)	3,575	4,580	(1,005)	4,580	(1,005)
A / E Zero Net Energy/ Reclaim H20 (QKA)	101,400	83,215	18,185	101,400	-
A / E Temporary Classrooms design (QKA)	89,300	88,764	536	89,300	-

## **M.U.S.D. PHASE ONE PROJECT**

# Final G.M.P.Budget

	Available	Elgible
Series A Bond (less issuance cost)	18,884,464	
Series B Bond	13,847,127	
Interest to date	119,912	
Issuance cost and Interset paid	(2,023,645)	
State Bonds		

				30,827,859	-
Description	Original Budget	Expeneded To Date	Remaining Balance	Forecast	Surplus (Shortfall)
A / E reimbursables, Blueprinting (QKA)	25,000	20,627	4,373	25,000	-
Energy Consultant (Sage)	125,000	31,605	93,395	125,000	-
Project/Construction Management (A Arc)	120,000	124,100	(4,100)	124,100	(4,100)
C M reimbursement (A Arc)	-	-		-	-
Construction Inspector of Record (Morton site / NATS inplant)	199,800	165,675	34,125	199,800	-
Materials Testing and Inspection (Laco)	38,000	77,840	(39,840)	77,840	(39,840)
Survey, boundary (SHN)	18,000	23,565	(5,565)	18,000	-
Sewer line Inspection (Subtronic Corp.)	20,000	19,183		20,000	-
Geotechnical investigation (Brunsing)	14,800	45,658	(30,858)	45,658	(30,858)
CEQA Environmental Consultant (Rincon) & Archiologial monitor	31,174	136,610	(105,436)	100,000	(68,826)
Haz. Mat. Abatement (with construction)	-	-	-	-	-
Haz. Mat.Oversight	15,000	5,274	9,726	5,274	9,726
Containers and Debris Boxes	5,000	3,800	1,200	5,000	-
Misc. legal notices etc.	5,000	41,681	(36,681)	41,681	(36,681)
Project Reserve	-			-	-
	18,659,291	15,550,633	3,107,841	18,315,906	343,385

Lathrop LLB Preconstruction Fee added to budget.

Projected Balance of funds on hand 12,511,953

## M.U.S.D. PHASE TWO PROJECT

**Schematic Design** 

**Revised 6/9/22** 

	Available	Elgible
Series A Bond (less issuance cost)	-	
Series B Bond	12,621,636	
Developer Fees	200,000	

State Bonds

				12,821,636	-
Description	Revised Budget	Expeneded To Date	Remaining Balance	Forecast	Surplus (Shortfall)
Gymnasium & Tech Ctr. Construction	9,280,265	-	9,280,265	9,280,265	-
Industrial Arts Modernization Construction	_	_	-	-	
Community School Construction	297,723	-	297,723	-	
Construction Contingency	478,899		478,899	478,899	_
PG&E Electric	-	-	-	-	-
Education and TelecomunicationsTechnology	-	_	-	_	_
Fixtures and Furniture	-	-	-	-	-
California Dept of Education	-	-	-	-	-
C.D.E. Funding Consultant	-	_	-	-	_
DSA Permit Fees (ph 2 fees added)	70,000	64,300	5,700	70,000	-
County of Mendocino Fees	-	-	-	-	-
Facility Master Plan (QKA)		-	-		-
A / E Basic Services Gym & tech (QKA)	955,527	737,673	217,854	955,527	_
A / E Basic Services Industrial Arts (QKA) (schematic design only)	36,105				
A / E Basic Services Community School (QKA) (schematic design only)	47,104				
A / E Add Fire Sprinkler Engineer (QKA)		-	-	_	-
A/E Add Kitchen Consultant (QKA)	7,050	-	7,050	7,050	
A / E Add Landscape Architect (QKA)		_	-		-
A / E Add Civil Engineer (QKA)	19,800	6,534	13,266	19,800	-

## M.U.S.D. PHASE TWO PROJECT

Available Elgible Series A Bond (less issuance cost) \_ 12,621,636 Series B Bond **Developer Fees** 200,000

State Bonds

				12,821,636	-
Description	Revised Budget	Expeneded To Date	Remaining Balance	Forecast	Surplus (Shortfall)
A / E Add Energy consultant (QKA)	8,700	-	8,700	8,700	_
A / E Elevator Consultant (QKA)	17,600	-	17,600	17,600	-
A / E reimbursables, Blueprinting (QKA)		2,957	(2,957)	2,957	(2,957)
Energy Consultant (Sage)		-	-		-
Project/Construction Management (A Arc)	120,000	27,800	92,200	120,000	-
C M reimbursement (A Arc)	20,000	-		20,000	-
Construction Inspector of Record (to be determined)	200,000	-	200,000	200,000	_
Materials Testing and Inspection (Laco)	40,000	-	40,000	40,000	-
Geotechnical investigation (Brunsing)		-	-	-	-
CEQA Environmental Consultant (Rincon)	90,000	-	90,000	90,000	-
Haz. Mat. Abatement (with construction)		-	-	-	-
Haz. Mat.Oversight		-	-		-
Containers and Debris Boxes			-		_
Misc. legal notices etc.		_	-	-	-
Project Reserve	-			-	-
	11,688,773	839,265	10,746,299	11,310,799	(2,957)

Projected Balance of funds on hand 1,510,837 12 821 636

**Schematic Design Revised 6/9/22**